DOCTORAL DISSERTATION

MULTIMODAL LITERACY DEVELOPMENT IN ENGLISH STUDIES CONTEXTS

linguistic and pedagogical perspectives on multimodal meaning-making and knowledge-building in classrooms and museum exhibitions

Wünsch-Nagy Nóra

University of Pécs 2021

MULTIMODAL LITERACY DEVELOPMENT IN ENGLISH STUDIES CONTEXTS

linguistic and pedagogical perspectives on multimodal meaning-making and knowledge-building in classrooms and museum exhibitions

Wünsch-Nagy Nóra

Supervisors: Lugossy Réka, PhD, habil. Fodor Mónika, PhD, habil.

Doctoral Programme in English Applied Linguistics and TESOL Doctoral School of Linguistics Faculty of Humanities University of Pécs

2021

Abstract

This thesis reports on research whose aim is to explore the possibilities of multimodal literacy development in higher education L2 contexts. Our meaning-making practices have always relied on a variety of modes such as writing and image on the page, moving image and sound on the screen, and speech, gesture, gaze and posture in embodied interaction. However, language has a special role among semiotic modes: it is a complex semiotic system interlinked with human cognition and knowledge-building (e.g., Halliday, 1978). In recent SLA research, the Douglas Fir Group (2016) introduced significant themes which build on the ideas introduced above. Their second theme concerning the latest developments in transdisciplinary SLA studies states that "Language Learning Is Semiotic Learning" (p. 27). Moreover, theme number four further reinforces the idea of multimodality as one of the most relevant approaches in SLA, i.e., "Language Learning Is Multimodal, Embodied, and Mediated" (p. 29). With these ideas in mind, we can observe that a variety of meaning-making resources have become easily accessible in our everyday and academic lives recently, after the centuries-long dominance of written text in education and communication.

The thesis specifically addresses, from the perspectives of sociocultural theories of learning languages (e.g., Lantolf, 2000, 2001), social semiotics (Halliday, 1978), multimodality (e.g., Kress and van Leeuwen, 1996) and SFL-informed pedagogies (Martin and Rose, 2008; Rose and Martin, 2012), the issue of integrating scaffolding pedagogical approaches to L2 and multimodal pedagogy. It also introduces the Specialization and Semantics dimensions of Legitimation Code Theory (Maton, 2013, 2014) as analytical and pedagogical tools. It aims at introducing innovation and affecting change at the level of classroom discourse and course design. The title of the course designed to explore multimodal literacy and L2 development was *Making Meaning with Visual Narratives*. Chapters 1-6 introduce the research aims and overview the relevant literature in disciplinary areas in connection with this research. Chapters 7-11 present the research methodology and four empirical studies focusing on four different aspects of multimodal literacy development based on my classroom research. Chapter 12 summarizes the findings of the research project and discusses future directions for research.

Acknowledgements and dedication

The guidance and support I received in my academic and private lives fill my heart with humble gratitude towards my teachers, mentors and friends. Firstly, I owe deep gratitude to my supervisors, Dr Réka Lugossy and Dr Mónika Fodor. I remember the day when I first wrote to Réka about my research ideas in 2016, and I could not be more grateful for your kindness and support from the first moment. Since then, I have been fortunate to have Dr Mónika Fodor as the co-supervisor of this project. Both of you gave me all the academic support and freedom I needed to complete the dissertation.

I would like to express my sincere thanks to Professor Marianne Nikolov, whose academic clarity, rigor and expectations showed me the way through this project. Without the coursework I carried out under your guidance, the foundations of this dissertation would never have been laid down. Your words will guide me in my future work.

Words fail me when I try to express my gratitude to my friend, Dr Eszter Szenes. You have been my mentor and my friend all through these years. You introduced me to Systemic Functional Linguistics, Legitimation Code Theory and social semiotics. You encouraged and guided me with honesty and kindness, and you succeeded in giving me just enough support to find my own directions and expertise within the fields of multimodality, SFL and LCT.

I found my second academic home at the University of Pécs. All those long Fridays over the academic years of 2016/2017 and 2017/2018 will be among my most precious memories. I have been blessed with excellent teachers who expanded my knowledge of applied linguistics in fascinating ways: Dr Magdolna Lehmann, Dr Gábor Szabó, Dr József Horváth, Dr Zoltán Lukácsi, and Dr Irén Hegedűs.

I would like to thank Dr Kata Csizér for securing me a place to carry out this research at the Department of English Applied Linguistics at Eötvös Loránd University. You trusted my course idea that is the basis of this research. I owe special thanks to the students who joined my courses and worked hard all through the semesters. Our exhibition visits and discussions will always stay with me. Thank you for giving me continuous feedback and reflecting on your learning experiences. You were true fellow researchers in this project.

It has been an incredible privilege to join the wider SFL and LCT communities, whose welcoming generosity and remarkable knowledge inspired and directed my research. Thank you for the feedback I received during the conferences in Pavia, Odense, Rome and Leiria. Special thanks to Dr Styliani Karatza and Dr Volker Eisenlauer for the inspiration and shared academic fun. I look forward to more projects together. I owe special thanks to Professor Karl Maton for helping with my questions about data analysis. I would like to acknowledge another source of inspiration, Dr Jennifer Blunden and her work in the fields of linguistics and museum studies that showed me how it is possible to approach an exhibition as a linguist.

I also extend my deepest thanks to my friend and colleague, Maria Cleary for guiding me in the world of picture books and illustrations in a way no one else could have. Your knowledge of the world of wonders has provided a creative springboard for the tasks during the courses.

I would like to highlight the importance of my first academic home at the University of Debrecen, and express my gratitude to Professor Tamás Bényei and Professor Nóra Séllei for giving me the strongest foundations in literary and cultural studies. You gifted me with a way of thinking and work ethics that influence my writing and teaching to this day.

I thank my closest friends for encouraging me and for distracting me from my research when I needed it. Thank you Nóri, Enci, Mesi, Orsó Attila, Zita, Dóri, Csabi, Győző, Timi, Imola, Ági, Magdi, and Ádám, my fellow PhD-traveller.

Mum and Dad, you have been with me all through this writing process as you are in every good thing in my life. Mum, your love of teaching and everything beautiful prepared me for a life in education. Dad, you supported me from the beginning of this project but could not experience its end with me. You and Mum taught me to remain curious, to feel safe asking questions and to explore the world. You always took me seriously and respected my choices. Thank you for being the most wonderful and empowering parents.

Finally, I express my gratitude and love to Feri, my wonderful husband for your patience, love, kindness and all the intellectual and emotional support I needed to write this thesis. And Ferkó, my beautiful son, you have been the best cheerleader in the final, demanding steps of the writing process. You gave me enormous strength to complete this thesis, showing me that everything is possible.

Anyának és Apának

To my beloved parents, who were always present (even in their absence) all through the writing of this thesis, and who believed that the best gifts they could give me were love, knowledge and freedom.

Table of contents

CHAPTER 1: Introduction	1
1.1 How I became a teacher-researcher	1
1.2 The research problem and the aims of the dissertation	2
1.3 Structure of the thesis	7
CHAPTER 2: Sociocultural theory in language and literacy pedagogy	10
2.1 Introduction	10
2.2 Sociocultural theories and L2 development	11
2.2.1 The use of the term <i>language development</i> related to multimodal literacy	14
2.3 The relationship between semiotic mediation and metasemiotic mediation	15
2.3.1 The role of language in semiotic mediation	17
2.3.2 Semiotic mediation in L2 contexts	18
2.4 Different types of knowledge: Everyday/common-sense and scientific/ecknowledge	
2.4.1 SFL perspectives on educational knowledge	21
2.4.2 Knowledge types and mediation: educational perspectives	22
2.5 Zone of Proximal Development and Scaffolding	25
2.6 SFL perspectives on semiotic mediation	26
2.7 Summary	29
CHAPTER 3: Social semiotic multimodality	30
3.1 Introduction	
3.2 SFL concepts in multimodal studies	32
3.2.1 Contexts	33
3.2.2 Metafunctions	35
3.3 Modal affordance and semiotic resource	36
3.4. Understanding multimodal texts	

3.4.1 Types of multimodal texts	40
3.4.2 Visual grammar	41
3.4.3 Intersemiotic relations	44
3.5 Summary	46
CHAPTER 4: From literacy to multimodal literacy	47
4.1 Introduction	47
4.2 Different views on literacy	
4.3. Multimodal view of communicative competence	53
4.3.1 Communicative competence	53
4.3.2 Multimodal communicative competence	56
4.4 The building blocks of multimodal literacy	60
4.5 Summary	61
CHAPTER 5: Seeing knowledge in action: Legitimation Code Theory	62
5.1 Introduction	62
5.1 Introduction5.2 Overview of LCT	
	63
5.2 Overview of LCT	63 64
5.2 Overview of LCT5.3 Specialization dimension	63 64 67
5.2 Overview of LCT5.3 Specialization dimension5.3.1 Gazes	63 64 67 68
 5.2 Overview of LCT 5.3 Specialization dimension 5.3.1 Gazes 5.4 LCT Semantics 	63 64 67 68 71
 5.2 Overview of LCT 5.3 Specialization dimension 5.3.1 Gazes 5.4 LCT Semantics 5.5 LCT in educational research 	63 64 67 68 71 71
 5.2 Overview of LCT 5.3 Specialization dimension	63 64 67 68 71 71 72
 5.2 Overview of LCT	
 5.2 Overview of LCT	63 64 67 68 71 71 71 72 73 74
 5.2 Overview of LCT	

6.3 Pedagogical approaches to lesson, course and syllabus design	85
6.3.1 Task-based pedagogical approaches	86
6.3.2 Text-based syllabus design	
6.4 Scaffolding pedagogies	
6.4.1 Overview of approaches to writing instruction: genre-based pedagogies	92
6.4.2 SFL-informed genre-based pedagogy and the Teaching Learning Cycle	94
6.5 Visual arts integration	100
6.6 Learning in museums	103
6.6.1 The benefits of museum visits	103
6.6.2 Language learning in the museum	104
6.7 Summary	106
CHAPTER 7: Research methodology and design	107
7.1 Innovation and change in the higher education classroom	107
7.2 Qualitative approach to the study of multimodal literacy development	108
7.3 Case study approach to classroom research	111
7.3.1 Cyclical approach to research	111
7.4 Research context	114
7.5 Research aims and questions	114
7.5.1 Multimodal literacy development: topics, texts and tasks	117
7.5.2 The value of exhibition visits in multimodal literacy development	117
7.5.3 Explicit writing instruction: exhibition review writing	117
7.5.4 Students' perspectives	118
7.6 Participants	118
7.7 Data collection and analysis	120
7.7.1 Introduction	120
7.7.4 Data analysis methods	122
7.7.2 Multiple perspectives and thick description	126

7.7.3 Data collection instruments
7.8 Quality control
7.8.1 Validity in qualitative research
7.8.2 Reliability, generalizability and particularity in qualitative research
7.8.3 Quality control strategies
7.9 Ethical considerations
7.10 Summary
CHAPTER 8: Multimodal literacy development: Building a multimodal syllabus through
topics, tasks, texts
8.1 Introduction
8.2 Research questions
8.3 Research methods
8.3.1 Research context
8.3.2 Participants
8.3.3 Data collection procedures and instruments
8.3.2 Data analysis methods and procedures150
8.4 Findings and Discussion152
8.4.1 RQ 1: What topics contribute to the students' multimodal literacy development?
8.4.2 RQ 2: What kind of tasks support the students' multimodal literacy development?
8.4.3 RQ 3: What kind of multimodal texts support the students' multimodal literacy development?
8.5 Summary
CHAPTER 9: Multimodal literacy development in the context of museum visits178
9.1 Introduction
9.2 Research questions

9.3 Research methods179
9.3.1 Research context
9.3.2 Participants
9.3.3 Data collection methods and procedures
9.3.4 Data analysis methods and procedures
9.4 Findings and discussion
9.4.1 RQ 1: How can the students' experiences in museums be characterized before and after the class visits? In other words, what do they value in these visits?
9.4.1 RQ 2: What kind of tasks and processes contribute to the students' multimodal
learning in the museum?
9.4.3 RQ 3: In what ways do exhibition visits support the students' multimodal literacy development?
9.5 Summary
CHAPTER 10: The role of writing instruction in the multimodal classroom
10.1 Introduction
10.2 Research questions
10.3 Research methods
10.3.1 Research context
10.3.2 Participants
10.3.3 Data collection methods and procedures
10.3.4 Data analysis methods and procedures
10.4 Findings and discussion231
10.4.1 RQ 1: How does the review writing task contribute to multimodal knowledge- building during the course?
10.4.2 RQ 2: What knowledge practices are present in the students' reviews?234
10.4.3 RQ 3: How can genre-based pedagogy contribute to the students' learning?240
10.5 Summary243
CHAPTER 11: The way they see it: Course evaluation through the students' perspectives 244

11.1 Introduction	
11.2 Research questions	245
11.3 Research methods	245
11.3.1 Research context	245
11.3.2 Participants	245
11.3.3 Data collection methods and procedures	
11.3.4 Data analysis methods and procedures	247
11.4 Findings and discussion	
11.4.1 RQ1: What are the students' expectations of this course on multimoda	l discourse
analysis in the English Studies program at this Hungarian university?	
11.4 .2 RQ2: In what ways has the course proved useful for the students?	
11.4 .3 RQ3: What difficulties do students perceive in relation to the course?	
11.4 .4 RQ4: Which aspects of the course do the students value?	
11.5 Summary	
CHAPTER 12: Conclusion	
12.1 Summary of major findings and theoretical contributions	270
12.2 Pedagogical implications	274
12.2.1 The relationship between multimodal literacy and L2 development	274
12.2.2 Scaffolding pedagogies	275
12.2.3 Legitimation Code Theory in higher education contexts	276
12.2.4 The potential of museum visits	277
12.3 Limitations of the research and directions for future research	277
12.4 Coda	
References	
Appendices	
APPENDIX A: Consent to Participate in Research form	

APPENDIX B: Course 1 plan	
APPENDIX C: Course 2 plan	
APPENDIX D: Course 3 plan	
APPENDIX E: Multimodal texts and images used the three courses	
APPENDIX F: Data collection instruments of Case study 1	
APPENDIX G: Coding of data in Case study 1	344
APPENDIX H: Data collection instruments in Case study 2	
APPENDIX I: Coding of data in Case study 2	373
APPENDIX J: Data collection instruments in Case study 3	
APPENDIX K: Sample data analysis in Case study 3: Genre stage analysis	
APPENDIX L: Sample data analysis in Case study 3: Semantic gravity	
APPENDIX M: Data collection instruments of Case study 4	
APPENDIX N: Data analysis in Case study 4	

List of tables

2.1	Contextual Dimensions of Three Cultural Domains	22
3.2	(Adapted from Macken-Horarik, 1996) Metafunctions in Different Fields	35
5.2	(Adapted from Painter, Martin & Unsworth, 2012, p. 7)	55
3.3	Overview of Multimodal Text Analysis Research	40
3.3 3.4	Overview of Analysis of Types of Multimodal Texts	40
3.5	Research on Image-text Relations	44
3.6	Metafunctional organization of vergence and presence	45
5.0	(Painter et al., 2013; Martin and Matruglio, 2013).	45
4.7	Models of Communicative Competence	55
4.8	Communicative Competence and Multimodal Communicative Competence	58
4.8 5.9	Four Dimensions of Legitimation Code Theory	64
5.10	Legitimation Codes of Specialization (Based on Maton, 2007; 2014)	67
6.11	Overview of Research on Multimodal Pedagogy	77
6.12	Differences Between Reading Traditional Print-Based Written Texts and	85
0.12	Multimodal Texts. (Adapted from Walsh, 2006)	65
6.13	SFL-informed Genre Research Into School Genres in the Humanities	94
6.14	Genres, Purposes, Stages in School Genres	94 97
0.14	(Adapted from Rose & Martin, 2012))
7.15	Philosophical Assumptions with Implications for the Research Design	110
7.15	(Adapted from Creswell, 2007, p. 17)	110
7.16	Overview of the Research Stages	113
7.10	The Research Questions	115
7.18	Participants in the Three Courses	119
7.19	Overview of the Research Questions and Data Analysis in the Studies	121
7.20	Overview of Qualitative Data Analysis Procedures during the Three Courses	121
7.20	Description of the Collected Data	123
7.21	Strategies Addressing Research Quality Issues	135
1.22	(Adapted from Blunden, 2016, p. 117)	155
8.23	Structure of the Case Study 1	138
8.24	Data Collection and Analysis Procedures in Case Study 1	150
8.25	Students' Favored Topics during Course 1	151
8.26	Most Favored Topics During the Three Courses with Quotes from the Data	154
8.27	Most Favored Tasks During the Three Courses: Number of Mentions	158
8.28	Most Favored Tasks During the Courses	158
8.29	Student Texts at the Beginning and End of the Course	161
8.30	Scaffolding Questions to Support Viewing and Analysis of Multimodal Texts	164
8.31	Course 1 Presentation Topics	168
8.32	Course 3 Presentation Topics	170
9.33	Overview of the Exhibition Visits in Course 3	182
9.34	The Structure of Course 3	182
9.35	Descriptive Coding Sample Student Text: A Memorable Museum Visit	187
1.55	(S6_2018a)	10/
9.36	Coding of 15 Students' Memorable Museum Experience Texts	188
9.37	A Translation Device for Specialization Codes in the 15 Student Essays	191
9.38	Descriptive Coding Sample Student Text: A Memorable Museum Visit (S6_2018a)	193

9.39	Sample Coding of Students' Answers in the End-of-Course Questionnaire	194
9.40	A Translation Device for Specialization Codes in the Student's Answers to	196
	the End-of-Course Questionnaire	
9.41	Students' Knowledge Practices in the Context of their Memorable Museum	199
	Experiences	
9.42	Students' Answers in the End-of-Course Questionnaires on the Topics and	203
	Tasks During Course 3	
9.43	Students' Feedback on Exhibition Visits	216
10.44	Overview of Course 3 Schedule	225
10.45	Translation Device for the Semantic Gravity Analysis of Students' Exhibition	230
	Reviews	
10.46	Genre Structures in a First Review (C3_S5)	232
11.47	Participants of the Three Courses and the Number of Given Feedback	246
11.48	Overview of Case Study 4	248
11.49	The Students' Perceptions of the Usefulness of the Course	250
11.50	Comparison of a Student's Picture Descriptions (C1_S2)	260
11.51	Difficulties Perceived by the Students During the Courses	262
11.52	Student's Perspectives on the Values of the Course	266

List of figures

1.1	Students' Multimodal Experience in Higher Education	6
3.2	An SFL Model of Language and Context	33
	(Adapted from Martin, 2014)	
3.3	The Relationship Between Language and Context	34
4.4	The Relationship between Contexts and Linguistics Levels	59
	(Adapted from Royce, 2007)	
4.5	The Relationship between Contexts and Visual Levels	59
	(Adapted from Royce, 2007)	
5.6	Epistemic and Social Relations in LCT	65
5.7	The Specialization Plane in LCT (Maton, 2014. p. 30)	66
5.8	Three Semantic Profiles (Maton, 2013, p. 13)	69
6.9	Five General Elements of a Learning Activity	87
	(Rose & Martin, 2012, p. 11)	
6.10	The Relationship Between Challenge and Support (Mariani, 1997)	90
6.11	School Genres According to Social Purpose	96
	(Rose & Martin, 2012, p. 128)	
6.12	The Teaching Learning Cycle (Rothery, 1994, p. 8)	99
7.13	Multiple Perspectives in the Research Project	127
8.14	Descriptions Within the Teaching Learning Cycle	163
8.15	Book Discussions Within the Teaching Learning Cycle	166
8.16	The Course Tasks Within the Teaching Learning Cycle	176
9.17	Exhibition Visits Within the Teaching Learning Cycle	213
10.18	Semantic Gravity Analysis of the First Exhibition Review	236
	(C3_S5_R1)	
10.19	Semantic Gravity Analysis of the Second Exhibition Review	238
	(C3_S5_R2)	
10.20	The Teaching Learning Cycle Adapted for Review Writing during	242
	the Course	

List of boxes

8.1	Pre-course Questionnaire Questions: Course 1	144
8.2	Post-Course Questionnaire Questions: Course 1	145
8.3	Post-Course Questionnaire Questions: Course 3	145
8.4	Course 1 Research Task 1 guidelines	147
8.5	Course 1 Research Task 2 guidelines	147
8.6	Course 1 Research Task 2 guidelines	149
9.7	Guiding Questions for the Freud, Bacon and the London School	210
	Exhibition	
10.8	The First Review Writing Task	227
10.9	The Second Review Writing Task	227
11.10	Student Description of the Same Image at the Beginning and at the	257
	End of the Course (C3_S1)	

List of acronyms and abbreviations

CEFR	Common European Framework of Reference for Languages
EFL	English as a Foreign Language
ELT	English Language Teaching
ESL	English as a Second Language
SLA	Second Language Acquisition
SCT	Sociocultural Theory
LCT	Legitimation Code Theory
SFL	Systemic Functional Linguistics
TLC	Teaching Learning Cycle
L1	First language
L2	Second or foreign language
L3	Third language

VTS Visual Thinking Strategies

"language is one of the semiotic systems that constitute a culture; one that is distinctive in that it also serves as an encoding system for many (though not all) of the others" (Halliday, 1978, p. 2)

CHAPTER 1: Introduction

1.1 How I became a teacher-researcher

The thesis discusses multimodal literacy development in an advanced English as a foreign language learning environment. However, before starting to talk about its theoretical and pedagogical foundations, it is worth explaining the different influences that contributed to my interest in this topic. The multimodal aspect (i.e., involving several modes of communication, e.g., image, sound, gesture, space, written and spoken language) of our environment occurred to me a while ago, probably because of the manifold cultural influences that I had encountered in my formal and informal education. Before starting my theoretical studies, I had no knowledge of the abstract term of "multimodality" to describe this socialization process. I was brought up in a musical family, and at an early age I started Art and English language extracurricular lessons, which grew into a genuine disciplinary engagement by my secondary school years. Both in my primary and secondary education, I had excellent Art and English Language teachers who inspired, critiqued and supported my learning. In a way, by the end of my secondary school studies, my artistic and cultural gaze had been cultivated by several experienced teachers: my primary and secondary school art teachers, my English language teachers, who were also teachers of English literature, and most of all my own mother, who was a music, piano and history teacher. This slowly cultivated gaze (Maton, 2013) was further supported by regular and disciplined extracurricular activities and reading in terms of art history and English literature, leading me to choose my paths at university. This engagement with the arts never ceased to feed my thinking and learning, and as a university double major in English Language and Literature and Cultural Management, I consciously chose lectures, seminars, and research topics which revolved around the Arts and Literature: Literary Studies, Literary Theory, Philosophy, Film Studies in English and Hungarian, Aesthetics, Art Philosophy, and Hermeneutics. My English Studies university thesis concerned art, mythology and literature, and in my Cultural Management thesis, I studied a major theatre festival in Hungary.

As an English as a Foreign Language (EFL) teacher and later as an editor of graded readers and educational materials for language learners, I continued investing time and energy in the visual aspects of language teaching materials development, learning about the role of illustration and graphic design. As a language teacher, I have always used visual images (photography, paintings, and films) to motivate my learners and create authentic as well as inspiring learning experiences for them. I have been interested in how the use of multimodal texts can support the language development of learners. I have also noticed that students rarely make sense of the world depending purely on one channel of communication.

When I started studying applied linguistics, language acquisition research and language pedagogy along with my personal studies in multimodality, social semiotics and systemic functional linguistics, I realized that the question of multimodal learning has to be addressed in all sectors of education, as it can lead to important benefits in the students' as well as the teachers' semiotic development. This is how I arrived at designing and implementing a university specialization course relying on multimodal social semiotics, aiming at integrating English as a Foreign Language and multimodal literacy skills development. The course came to be called *Making Meaning with Visual Narratives*, and as far as this thesis is concerned, I taught it with different levels of variation to different groups over three semesters in the autumn semester in 2017, the spring semester in 2018, and the autumn semester again in 2018. These courses became the bases of my research into multimodal literacy development in English majors at a Hungarian university.

1.2 The research problem and the aims of the dissertation

"You see, but you do not observe." – Sherlock Holmes to Dr Watson "I can see nothing," said I, handing it back to my friend. "On the contrary, Watson, you can see everything. You fail, however, to reason from what you see. You are too timid in drawing your inferences." – Sherlock Holmes to Dr Watson (Conan Doyle, 1892, p. 231)

Over a century ago, these words by Sherlock Holmes described the demand we all face in our everyday communication, and they reveal the basic questions of what multimodal literacy is and why its development is a pressing issue. We are surrounded by an abundance of semiotic resources, but often fail to use language to reflect on them critically. Our meaning-making practices have always relied on a variety of modes, including visual, audio, written and spoken texts as well as sensory experiences such as touch, smell and taste. In a way, understanding what multimodal literacy is and why its development is a must depends on our conscious

reflection on how we use different resources in our communication. Put simply, we need to identify how different modes contribute to communication, learning and literacy development. According to social semiotic theory, mode refers to a set of socially and culturally shaped resources for making meaning, and it is understood as a channel of representation or communication for which previously no overarching name had been proposed (Kress & van Leeuwen, 2001). Some of the most evident modes include writing and image on the page, moving image and sound on the screen, and speech, gesture, gaze and posture in embodied interaction. All of which resources we have long used, but not usually treated in interaction by putting them under a multimodal lens. Language has a special role among semiotic modes: it is a complex semiotic system interlinked with human cognition and knowledge-building (e.g., Halliday, 1978). In recent SLA research, the Douglas Fir Group (2016) introduced two significant themes which build on the theories introduced above. Their second theme concerning the latest developments in transdisciplinary SLA studies states that "Language Learning Is Semiotic Learning" (p. 27). Moreover, theme number four further reinforces the idea of multimodality as one of the most relevant approaches in SLA, i.e., "Language Learning" Is Multimodal, Embodied, and Mediated" (p. 29).

With these ideas in mind, we can observe that a variety of meaning-making resources have become easily accessible in our everyday and academic lives recently, after the centuries-long dominance of written text in education and communication. We might see this as a result of the accelerating development of digital media devices, which have become just as widespread and common as written text used to be. Our reliance on visual and audio resources on websites, social media, television and print media make it an urgent task for all of us, including teachers (and not only language teachers) to engage with and create multimodal texts, i.e., texts which combine more modes (e.g., visual or audio) apart from the written text. This complex and delicate combination of meaning-making resources surrounding us have resulted in the pressing need for advanced multimodal literacy skills and multimodal awareness for critically literate humans. From this perspective, multimodal meaning-making includes the functional and critical understanding of the roles and potentials of images within a text (Poulsen, 2015). As Gunther Kress and Theo van Leeuwen (1996/2006), the two main figures of social semiotic multimodal theory put it,

in the age of digitisation, the different modes have technically become the same at some level of representation, and they can be operated by one multi-skilled person, using one interface, one mode of physical manipulation, so that he or she can ask, at every point: 'Shall I express this with sound or music?', 'Shall I say this visually or verbally?', and so on. (p. 2)

In the light of this, multimodal creation can be something as everyday as a multimedia message, a poster in the street or a presentation, and such a creative task demands knowledge of modes and offers choices in the meaning-making process. However, the skills needed to prepare and interpret such texts are often taken for granted and often remain invisible in pedagogical processes. The need for multimodal skills is especially relevant for second language teachers, who rely on a variety of materials in their daily teaching practice.

The aim of this thesis is to explore the possibilities of multimodal literacy development in an advanced second language higher education context with a focus on English Studies majors and English as a Foreign Language teacher trainees. By the time of their graduation, these students are expected to have extensive knowledge of the languages, literatures and cultures of the English-speaking world, and apart from being experts in communication, they are also considered to be critical and reflective thinkers with a deep understanding of the ways different meanings are made in a foreign language. Thus, being a critical and reflective thinker is another expectation from an English major or English language teacher, who, in the Hungarian context, also studies another discipline besides English.

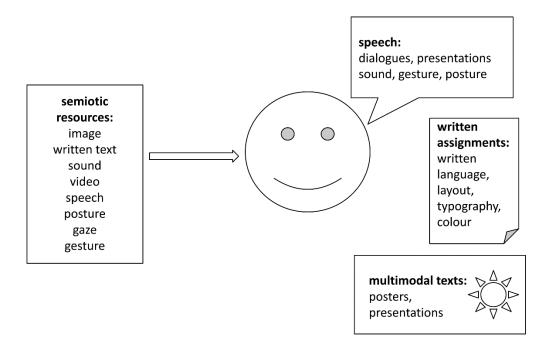
There are two important questions regarding multimodality in the context of foreign/second language (FL/L2, used interchangeably) development and research. First, we need to investigate how multimodality is approached in L2 learning. However, this question can be answered only if we study the role of language in multimodal communication and learning first. Until recently, this relationship between language and other semiotic modes has been mostly studied through the relationship between texts and images, resulting in the dominance of writing in academic and bureaucratic domains which marginalized the value of images. This situation has gone through a rapid change due to the emergence of digital technology and communication, and for over two decades now, different types of literacies, for example *multiliteracies*, *visual literacy* or *digital literacy* have been at the center of attention in educational, discourse-analytical and media practice (e.g., New London Group, 1996).

Another reason for the need to define different aspects of knowledge of multimodality is essentially connected to the demands of multimodal communication mentioned earlier.

Students in general are often described as *digital natives* (Prensky, 2001), as the generation born after the 1990s has been brought up within the immediate reach of digital devices and multimedia communication. Apart from being Internet users, they have been surrounded with audio-visual texts all through their lives, having been born after the *pictorial turn* in arts and humanities (Mitchell, 1992). In this context, the ability to interpret multimodal texts is necessary for more abstract and critical thinking, and to help students surpass the status of image users in its everyday sense. For such reasons, defining the exact knowledge areas necessary to succeed in multimodal environments is an important requirement for curriculum designers and teachers. It is necessary to add here that there are differences between the multimodal knowledge areas artists, graphic designers, typographers, musicians, and dancers need, or the multimodal knowledge second language learners, teacher trainees, and teachers need to use for their own pedagogical purposes. In a second language class, language production and knowledge building happen in written, spoken, and multimodal forms (e.g., essays, videos, graphic novels, comics, drawings, oral and poster presentations). However, students of English Studies and English as Foreign Language (EFL) teacher trainees make sense of multimodal semiotic modes mostly through verbal modes (written and spoken language) in order to express opinions, analyze them, select materials for study, create new materials, share knowledge about them, and use them for building arguments as shown in Figure 1. Their special status highlights the question raised above regarding the relationship between language and other semiotic modes as they need to develop both their language skills, communicative competence, and multimodal literacy to succeed in their studies and professions.

Figure 1.1

Students' Multimodal Experience in Higher Education



More precisely, such students of English will become teachers, translators, cultural professionals, and in their work, they will be requested to analyze and critically evaluate multimodal texts. For example, teachers have to make decisions about book selection and create activities and lesson plans based on the combination of audio, visual and video resources. These students will encounter multimodal texts in their professional life, and they are already surrounded by such texts which shape their attitudes and often unnoticed beliefs. By having the disciplinary knowledge, language skills and analytical toolkit to critically view multimodal texts, they will be well-equipped to discuss them and build arguments reflecting on their multimodal experiences. As a teacher-researcher my main question concerns the type of literacy areas these students need to become better at meaning-making and reasoning, and ultimately, their profession.

In summary, this thesis focuses on the development of multimodal literacy in students who major in English Studies and teacher education in EFL at university. To achieve its aim, it draws on sociocultural theories of language learning and social semiotic multimodal theory in conversation with systemic functional theory of language and sociological perspectives of education. The enactment of these theories resulted in the creation of a course titled Making Meaning with Visual Narratives. The following chapters will review the disciplinary areas which contribute to the development of such a course, and then discuss case studies which report on different aspects of the project. In its approach, this thesis takes a transdisciplinary approach (DFG, 2016; Duff, 2019) informed by multimodal social semiotics, systemic functional linguistics and sociocultural theories of meaning-making and language learning. It also introduces the multidimensional toolkit of Legitimation Code Theory from the field of educational sociology.

1.3 Structure of the thesis

This thesis is organized into two main parts, with the first part introducing the object and focus of the study and its theoretical foundations. The second part of the dissertation discusses the research methodology and gives four different perspectives on multimodal literacy development through four classroom studies.

Chapter 1 has detailed the object of the study as multimodal literacy development in advanced second language education contexts and mapped the need for an overall multimodal approach to communication and learning which shifts our focus on other modes of communication alongside language. Chapter 2 overviews the sociocultural theories of language education relevant for this thesis, namely the Vygotskian social theory of mind (1978), Halliday's (1978, 1993) conception of language as social semiotic, and sociocultural theory of second language development research (e.g., Lantolf, 2000). It also explores the core concepts of sociocultural theory and their relationship with language development, namely the semiotic mediation and the role of language in semiotic mediation, scaffolding and Zone of Proximal Development. It also introduces different types of knowledge informed by Vygotskian and systemic functional perspectives. Chapter 3 details social semiotic multimodal theory and its assumptions about communication. It explores how systemic functional concepts of language influenced multimodal studies with a special focus on the role of contexts and metafunctions in discourse analysis. Two main concepts of multimodality (modal affordance and semiotic resource) are explained in detail, and an overview is given of the different approaches to visual grammar, intersemiotic relations and image-text taxonomies. These insights inform the reader about both the relationship between language and other semiotic modes and the educational possibilities they offer for syllabus and course design. Chapter 4 discusses the construct of multimodal literacy by explaining why literacy has been a complex concept and how multimodal literacy

can be defined and studied. An overview of the relationship between communicative competence and multimodal communicative competence is given in this chapter, explaining how the latter is related to multimodal literacy. Chapter 5 introduces the sociological framework of Legitimation Code Theory, a multidimensional toolkit to study educational theory and practice. Among the many theoretical and methodological approaches of educational research, there is a pressing need for an overarching conceptual framework which helps researchers to examine educational practice explicitly and objectively, making it possible for other researchers to get a bird's-eye view of research and classroom practice and specific, detailed step-by-step information about how they were realized. Chapter 6 builds on Chapters 3-5 and discusses different approaches to multimodal and language pedagogy which informed this research. First of all, I will give an overview of multimodal pedagogy research informed by social semiotic multimodality in the wider context of education and second language education. Then, the contributions of task-based language teaching and text-based syllabus design are explained in this research context. Since written language is the most valued and widespread form of knowledge-building and assessment in English Studies and teacher training courses, the research focuses on the role of writing instruction in multimodal pedagogy. This chapter details scaffolding writing pedagogies with a focus on genre-based pedagogy and its classroom model, the Teaching Learning Cycle, both informed by the systemic functional theory of language. Finally, the benefits of visual arts integration and museum learning are discussed.

After the theoretical foundations detailed above, the second part of the dissertation discusses the research methodology and four studies. **Chapter 7** details the research design as a qualitative, classroom-based research that takes a cyclical approach. Three courses on multimodal literacy development were taught to three different groups of English Studies students and English as a Foreign Language teacher trainees over the period including 2017 autumn, 2018 spring and 2018 autumn semesters. The four empirical studies give three different perspectives on multimodal literacy development as presented in Chapters 8-10. **Chapter 8** examines the most effective topics, tasks and texts for multimodal literacy development in a L2 context. It recommends a pedagogical approach and resources which can be adapted for different pedagogical purposes. **Chapter 9** explores the possibilities of museum exhibition visits as part of a course on multimodal literacy development. In this analysis, the study draws on the theoretical and analytical framework of the Specialization dimension of Legitimation Code Theory. **Chapter 10** focuses on the role of writing exhibition reviews in

building knowledge and developing writing and reasoning skills in the students. The study integrates SFL-informed genre-based pedagogy and the Semantics dimension of Legitimation Code Theory. The pedagogical model used for the organization of learning tasks is the Teaching Learning Cycle (Rothery, 1994). **Chapter 11** gives an account of the students' experiences and perspectives during the courses on multimodal literacy development and shares insights into how they see their own knowledge building and language development after this course. The final chapter, **Chapter 12**, firstly pulls together the key elements from the analysis of each study to give an integrated account of the different aspects of multimodal literacy development in classroom and museum exhibition contexts. It then summarizes the main pedagogical implications of the thesis and directions for future research.

CHAPTER 2: Sociocultural theory in language and literacy pedagogy

"Our approach to the teaching and learning of any phenomenon depends critically on our conception of this phenomenon." (Matthiessen, 2006, p. 31)

2.1 Introduction

In this chapter, I examine second language and literacy pedagogy from a sociocultural perspective. Although the *social turn* (Block, 2003) in second language acquisition research is not a distant event, in this chapter I aim to point out that the social aspects of language and literacy education have long been present in theoretical and methodological research, which has also been underlined by Duff (2019) in her overview of the social dimensions and processes in SLA. In doing so, I overview the sociocultural theories of language education relevant for this thesis, namely the Vygotskian social theory of mind (1978), Halliday's (1978, 1993) conception of language as social semiotic, and sociocultural theory of second language development research (e.g., Lantolf, 2000). The chapter also explores the core concepts of sociocultural theory and their relationship with language development, namely semiotic mediation and the role of language in semiotic mediation, scaffolding and Zone of Proximal Development. It also introduces different types of knowledge informed by Vygotskian and systemic functional perspectives.

The conceptualization of language and language learning is a necessary step for two main reasons. It informs our understanding of the definition of literacy and multimodal literacy and helps us see how they can be approached in teaching. This is how, from a practical perspective, it informs classroom work, course and task design. Sociocultural theories of language and language development pave this path and unearth the roots of these links in the thesis. Namely, three important contributions shape the theoretical foundations of language and literacy pedagogy in this research: Vygotsky's social theory of mind (1978) within the field of social psychology, Halliday's conception of language as social semiotic and language-based theory of learning within linguistics (1978, 1993), and sociocultural theory in second language acquisition (SLA) research (e.g., Lantolf, 2000; Lantolf & Thorne, 2006). These approaches explicitly combine theory and practice in a symbiotic and cyclical relationship, making them relevant for learning environments. It is necessary to mention that although the research context of this dissertation is an advanced learning higher education setting with L2/EFL learners, the

theoretical approaches here are all based on the notion of language as a meaning-making (semiotic) resource and its relationship with other meaning-making resources for example images, moving images, sounds and gestures. In this sense, these foundations are based on a general theory of language and literacy development. Since both sociocultural and social semiotic theories of learning and literacy are enacted in the L2/EFL environment, we often find similarities as well as subtle differences between the use of L1 and L2 in these learning situations. Some particularities of L2 development and its role in multimodal literacy development will also be discussed both in the theoretical and pedagogical foundations of my research. The most important underlying aspect of Vygotskian and Hallidayan theories is that they provide an overview of language and literacy development and the role of language in multimodal learning and meaning-making.

2.2 Sociocultural theories and L2 development

The main concepts presented in this section focus on the roles of mediation/conceptual mediation and conversational interaction/dialogue in language development in advanced L2 contexts. This section also introduces language as social semiotic (Halliday, 1978) and points out the significance of context in L2 development research. Moreover, pointing to more hands-on discussions of the learning theories, I also introduce how the Vygotskian concepts of zone of proximal development (ZPD) and scaffolding inform L2 development and classroom work. All these constructs explicitly point towards more specific pedagogical approaches discussed in Chapter 6: task-based learning, text-based syllabus, arts- and museum-integration and genrebased writing pedagogy.

Sociocultural approaches that highlight the role of social context and social interactions in first and second language use and learning have gained more significance in SLA research since the 1990s, becoming the most relevant perspective alongside the psycholinguistic approach (Dixon, et al., 2012; Duff, 2019). This social turn in SLA was initiated by developments in psychology and linguistics, and also by critical responses to the individualist/universalist approach and its view of innate linguistic structure, developmental cognitive psychology, and the aspect of psycholinguistic research which separates lexical/syntactic development and concept development (Painter, 1999, p. 19). The turn brought new epistemological, linguistic and psychological perspectives into the research of SLA, and especially within the context of instructed second language learning. Ortega (2009, p. 217) identifies six major approaches which contributed to study of the social dimensions of L2 learning: sociocognitive theory, Vygotskian sociocultural theory, Conversation Analysis, Systemic Functional Linguistics, language socialization theory, and identity theory. From the perspective of neurobiological SLA research, Duff (2019) underlines, social experience is also the source of language learning, "mediated by a variety of emotional, attentional and other systems of the mind/brain" (p.7). As we will see in

Sociocultural theories of language and learning share a significant link in their engagement with Vygotsky's theory of mind (Byrnes, 2006, p. 9). Advocates of the sociocultural theory (SCT) in language learning started conducting research enacting Vygotskian (1962) theories around the world thanks to the translation of Vygotsky's work into English. Lantolf and his fellow researchers in the US were among the first to introduce and conduct research based on sociocultural theory (Lantolf & Appel, 1994; Lantolf, 2000; Lantolf & Thorne, 2006; Lantolf, 2011). As Ortega (2011, p. 151) points out, SCT's singular contribution to SLA theories is that

L2 learning is not something that happens to people (in opposition to the Chomskyan view of first language acquisition) but something people make happen through intentional social interaction and co-construction of reflected-upon knowledge. Constructs such as mediation attuned to the Zone of Proximal Development, concept-based instructional praxis, and languaging are tools that articulate this argument for intentional, conscious/explicit language learning at the needed levels of specificity to be researchable.' (p. 171)

This view makes language learning not only explicitly researchable, but it also gives both researchers and teachers starting points and perspectives to initiate change and development in their learners. The concepts of intentional social interaction and co-construction of reflected-upon knowledge become focal points for organizing classroom discourse and tapping into the students' knowledge of language and disciplinary topics. In this regard, the construct of "languaging", first introduced by Swain (2006), gains special significance as it was developed based on Vygotsky's theory of mind. It proposes that language is used to mediate cognitively complex acts of thinking. In her own words, languaging is "the process of making meaning and shaping knowledge and experience through language and as such, it is part of the process of learning" (Swain, 2006, p. 98). Halliday's (1993) work on language and learning, the construct of languaging conveys similar notions to the social semiotic view.

Other researchers carried out work in Britain, where Neil Mercer and his colleagues (e.g., 1994, 1995) worked with neo-Vygotskian theories and developed the Thinking Together Project focusing on a dialogue-based approach to the development of children's thinking and learning. Similar work has been done by Gordon Wells (1999, 2002), who focused on child language development and the role of scaffolding and peer reflection. In Australia, systemic functional genre-based (often referred to as "Sydney School") pedagogy was informed by Halliday's (1974) language development studies and Bruner's (Wood et al., 1976; 1986) notion of scaffolding, "noting correlations with Vygotskian learning theory" later in their work (Rose & Martin, 2012, p. 61). Several connections between Halliday's functional linguistic perspective and Vygotsky's theory of mind have been discussed by Byrnes (2006), Gibbons (2002), Hammond (2001), Hasan (2005), and Wells (1996). Through the study of these influences, it becomes obvious that the social aspect of language learning discussed in developmental, linguistic and pedagogical investigations in the works of Block (2003), Firth and Wagner (1997) and Ortega (2009) had happened long before the 1990s, mostly in the works of Vygotsky and Halliday. Closely related to these approaches, another important significance of the social appeared in Hymes's (1972) construction of communicative competence in which the role of social rules in communication was highlighted in a time of "communicative and social revolution" (Kramsch, 2006, p. 249). This aspect of communicative competence was further developed into sociolinguistic competence. The relevance of the development of communicative competence through its different stages and the notion of multimodal communicative competence in the context of this study is discussed in Chapter 4.

In summary, social-interactional and sociocultural approaches related to Vygotskian theories of the mind – SCT-L2 and SFL – conceptualize language as a semiotic tool, and they promote similar views on language development both in L1 and L2 contexts. These views are best understood through concepts such as mediation, more specifically semiotic mediation and conceptual mediation, Zone of Proximal Development, collaborative dialogue and scaffolding.

2.2.1 The use of the term *language development* related to multimodal literacy

Here it is necessary to add a note on how the different metaphors of acquisition, participation, and socialization in second language research result in different theoretical and pedagogical approaches. The metaphors we use to address the focus of our study reveal a lot about how we perceive the goals of pedagogical interaction. In sociocultural theory, the use of metaphors has a significant influence on the way we think about language learning. As pointed out by Sfard (1998) and Donato (1994), the metaphors of *acquisition* and *participation* describe various aspects of the complex process of learning a language. Donato (1994) explains that the taking in and possession of knowledge aspects of the *acquisition* metaphor can lead to understanding achievement and failure only from the perspectives of aptitude, motivation and learning strategies. As Ellis (1997) points out, the "computational metaphor of acquisition" (p. 87); dominates SLA as a psycholinguistic enterprise. Furthermore, the word *participation* highlights the individual's presence in shared practices and discourse. As we can see, both aspects are constructive ways of thinking about a complex process; however, relying on only one or the other poses limitations.

The *socialization* metaphor recalls the specific approach of language socialization (LS), and Halliday (1988) points out that both acquisition and socialization "tell us that there is something 'out there' that pre-exists, called society or language: by implication an unchanging something to which children are gradually molded until they conform" (p. 89). However, it is necessary to keep in mind the changing nature of society and language. When learning a second language, learners are not simply born into a certain family and social environment. They need to be prepared to use their second language among various other semiotic resources in a constantly changing environment to which they need to adapt, taking up different roles in different situations.

In line with SCT and SFL conventions, I decided to work with the construct of language *development*, as it describes an active and receptive activity, and it represents both the processes of learning and teaching. Development works in two ways: it describes the individual's own development and also the development brought about by the teacher along with the participation in shared practices. This perspective highlights the relevance of social interaction and internalization in the learning process, both of which are among the building blocks of the Vygotskian theory of mind.

In sociocultural theory, language development is a multidimensional process which relies on three connected and well-defined aspects as explained by Halliday (e.g., 1993): *learning a language* means *learning how to mean* in that language, and it includes learning *through* language, and learning *about* language. In Matthiessen's words (2006):

Learning a language increasingly becomes a matter of learning through this language in a growing range of quotidian and professional contexts (thus moving closer to the condition of native speakers); and learning a language can increasingly be helped by learning about this language - not only passively, but also actively by investigating it and by developing one's own resources for learning. (p. 33)

During this process, foreign language learners also rely on their first language, and they also use their second language to translate between language and other semiotic systems, which is a key focus of multimodal literacy development. In the context of this thesis, the language used to mediate between semiotic systems is English. Higher education students in my research learn English either as a second or foreign language and at this stage they are advanced language learners with an efficient communicative competence to engage in dialogues in English. Moreover, they have also become lifelong learners of the English language and so in need of lexical, grammatical, and genre-related development. Their language development is a result of an extensive engagement with the English language in formal and informal learning situations. Apart from disciplinary learning, the objectives of their language development at university focus on expanding their knowledge about language and building resources to learn through language.

2.3 The relationship between semiotic mediation and metasemiotic mediation

The concept of semiotic mediation treats language as a meaning-making (semiotic) tool that enables conceptual development (Vygotsky, 1978, 1981, 1987), and cognitive development, and has significant implications for L2 development. Vygotsky (e.g., 1981) distinguishes between lower-level and higher-level mental functions. Lower-level mental functions are basically neurobiological and are characterized by inherent, voluntary, unmediated, and isolated qualities. Through the development of higher-level cultural tools, human consciousness gains voluntary control over biological functions. Thus, higher-level mental functions can be characterized as semiotically mediated, voluntarily controlled and united in systems such as language. Among such higher-level mental tools, we find language, literacy, numeracy, categorization, rationality, and logic. Vygotsky's distinction between lower-level and higher-level mental functions shed light on the special role of language in the developmental process starting at early childhood and continuing through formal education. Further characteristics of higher mental functions are that they are considered sociogenetic in the sense that "the cultural, interactional process is a necessary element for conceptualizing something as a mediating means, no matter whether these means are concrete or abstract" (Hasan, 2005a, p. 110). Such a role of the cultural and interactional process is a reoccurring characteristic of the sociocultural view on language development, and it sheds light on the relevance of learning about the cultural context and it also links to the idea that meanings are co-constructed through collaborative dialogues (e.g., Wells, 2007).

Primarily, in Vygotskian theory, human mental functions are social in origin, and in order to develop higher mental functions, the presence of mediating agents is necessary. Mediation can be carried out via symbolic tools, another human being, and organized learning activities (Kozulin, 2003, p. 17). Literacy and language are the kind of symbolic mediators which require the guidance of both human mediators and organized learning activities with the aim of achieving self-regulation. In this regard, language and literacy research in connection with semiotic mediation can justly focus on the kind of involvement different participants have in the mediation process, and the kind of change that can be achieved through the development of these symbolic tools as proposed by Kozulin (2003). The adult (teacher) interprets the world by symbolic tools that are internalized and become inner psychological tools in the learners (Kozulin, 2018, p. 23). From a pedagogical perspective, semiotic mediation can be considered as the underlying psychological and semiotic principle not only in the understanding of the development of the mind, but also through its pedagogical enactments in classroom practice and class design. Through its related concepts of ZPD and scaffolding, semiotic mediation has provided the theoretical basis for practices in sociocultural views on L2 development and systemic functional genre-based pedagogy (e.g., Martin & Rose, 2008). Although SFLinformed genre-based pedagogy was primarily informed by Halliday's and Painter's language development studies (1986), its relationship with Vygotskian learning theory was also discussed in research studies (e.g., Rose & Martin, 2012, p. 61). Moreover, the concept of semiotic mediation is also the basic principle of the Language as Social Semiotic (LASS) approach to teaching and learning (Coffin & Donohue, 2014).

Sociocultural views on language and L2 or EFL development also connect language and the notion of semiotic mediation (Vygotsky, 1978, 1987). For L2 learners, semiotic mediation of

their first language often affects their second language use, which can be often detected only through subtle errors they make in English (Lantolf, 2006). Although in Vygotskian theory, semiotic mediation includes semiotic systems other than language, for example numbers, images and mnemonic devices, language occupies a central position. As Coffin and Donohue (2014) explain, from childhood years all through formal education, the semiotic system of language is used to "represent and engage with physical, social, emotional, intellectual, and spiritual worlds", and a "language user builds up their representations of these worlds and engages with them" (p. 23).

2.3.1 The role of language in semiotic mediation

The centrality of language gains significance across sociocultural approaches, and eventually also in multimodal pedagogy as discussed in Chapter 5. Both Halliday (1978) and Vygotsky (1987) give the greatest significance to language among semiotic resources. As Kress (2010) and van Leeuwen (2004) explain, the term *semiotic resource* is used in social semiotics to refer to a means for meaning-making. A semiotic resource is always at the same time a material, social, and cultural resource. In van Leeuwen's words (2004):

Semiotic resources are the actions, materials and artifacts we use for communicative purposes, whether produced physiologically – for example, with our vocal apparatus, the muscles we use to make facial expressions and gestures – or technologically – for example, with pen and ink, or computer hardware and software – together with the ways in which these resources can be organized. Semiotic resources have a meaning potential based on their past uses, and a set of affordances based on their possible uses, and these will be actualized in concrete social contexts where their use is subject to some form of semiotic regime. (p. 285)

Although this social semiotic view on semiotic resources does not define language as a crucial resource, it still gains a central role in Vygotsky's work because it mediates mental activities in the process of internalization called private speech and the internal discourse called inner speech (1986). The role of language in Halliday's work (1993) gains similar significance: "language is not a domain of human knowledge. Language is the essential condition of knowing, the process by which experience becomes knowledge" (p. 94). This role of language was reinforced by Swain's notion of *languaging*. Such an understanding of the role of language and its relationship with knowledge has defining implications for L2 teaching. In this regard, language is not separated from its content, rather, the two are in a unified relationship. Based

on this definition of the relationship between language and knowledge, this thesis approaches them in unity within the context of language development studies. In this view, there is no need to separate language from its content as the two should not be separated in educational practice. Rather, the focus falls on how the two are linked and can be developed effectively.

In the case of advanced language development, the concept of mediation leads to the characterization of the nature of language. Painter (1999) highlights that "Vygotsky's writings offer a theoretical position which foregrounds the nature of language as a communicative tool and argues that the mind is shaped by language in use. He thus recognizes that language is a means both of acting in the world and of interpreting it" (p. 28). As Painter (1999) further explains, while Vygotsky "recognized the mediating potential of various semiotic modes, language was given priority in the shaping of thought" (p. 28).

Expanding this view on language, in Halliday's (1978) explanation language gains a special role, not simply a hierarchical priority, in the shaping of thought: "language is one of the semiotic systems that constitute a culture; one that is distinctive in that it also serves as an encoding system for many (though not all) of the others" (p. 2). This argument has important implications for language and multimodal studies, pointing to the fact that apart from language, there are other significant semiotic tools which are used in this double process of action and interpretation. While such an approach recognizes the complexity and diversity of semiotic resources, it attributes a special role to language and places it in a significant relationship with others. A fascinating question of pedagogy, text and discourse analysis is understanding the various roles language has in these interactions with other modes. This aspect of multimodal semiotics is addressed in the section on image-text relations in Chapter 3.

2.3.2 Semiotic mediation in L2 contexts

As Duff and Talmy (2011) point out, in L2 socialization and other socially oriented theories, "L2 learning is mediated not only by social agents but also by other affordances of the learning setting, such as modality (oral, written, visual, electronic) and additional semiotic resources, including physical artifacts, other people, and language itself" (p. 96). Indeed, these additional semiotic resources are in the spotlight of multimodal investigations. What needs to be examined is how SCT-L2 theory views the relationship of language and other semiotic resources.

In their overview of SCT-L2 development, Lantolf and Thorne (2006) define language as the artifact of artifacts, the most pervasive semiotic resource available to humans (p. 201) and mention only in a footnote that "humans also use other cultural artifacts to mediate their mental and social activity, including numbers, graphs, charts, art, music, and the like" (p. 201). This is where the role of the multimodal aspect of semiotic mediation comes into play in connection with language. However, in their powerful argument about the essence of language as a tool that enables humans "to talk and think about entities and events that are displaced in both time and space, including those events and entities that do not yet exist in the real world (e.g., the building planned by the architect)" (p. 201), an important detail is placed between brackets. The example of the work of the architect illustrates the confusion concerning the role of different semiotic resources in mediation. In a more careful view on the role of language in mediation, it needs to be underlined that the architect's work includes not only language, but a wide range of semiotic resources when planning a building, e.g., images, and maps. From this perspective, given the central role of language, an important question that concerns literacy and language education (especially in L2) is the relationship between language and other semiotic resources in the learning and creative processes.

The relevance of the relationship and difference between different semiotic resources has been studied in brain research as well, supporting the assumption that semiotic resources have different meaning potential with different affordances. Kozulin (2018) reports on a study (Dehaene et al., 2010) which revealed that "modern brain imaging research has demonstrated that the processing of even a simple visual image is carried out in different brain areas of literate and illiterate people" (p. 24). The results point to the interaction between different semiotic resources with an important role attributed to literacy. Apart from highlighting that "the use of terms such as 'perception,' 'memory,' 'attention,' etc. for mental functions that may have very different mediational histories can be quite misleading" (Kozulin, 2018, p. 24), this research also indicates that approaching visual images as cultural artifacts contributes to the development of literacy.

In L2 learning contexts, L1 socialization and mediation also gain special significance, and their effect becomes inevitable. Matthiessen (2006) draws attention to a special role of L1 in advanced language context:

through an analysis of gestures accompanying language, one can uncover how even advanced second language learners construe events in their second language based on the semantic system of their first language. The effects can be quite subtle and 'errors' can be hard to detect, but closer analysis reveals semiotic mediation of the first language. Once we can identify and interpret such effects on 'semantic style' in a second language through a Vygotskian/Whorfian/Hallidayan perspective, we are in a position to help advanced language learners develop their semantic resources in the language they are learning. (p. 32)

In L2 research, this has resulted in a focus on the inseparable aspects of symbolic mediation: self-regulatory mediation and mediation via concepts (Lantolf, 2011). Moreover, Buescher (2018) draws our attention to an important aspect of mediation. It also includes being able to use the L1 as a tool for thinking about the L2 or L2 texts (Buescher, 2018, p. 381). From a multimodal perspective, apart from defining the necessary semantic resources to be developed to facilitate L2 mediation, it is also necessary to define essential concepts for multimodal mediation. An important question for research studies is how mediation through these different semiotic systems can be integrated through concepts, symbolic tools and classroom activities.

2.4 Different types of knowledge: Everyday/common-sense and scientific/educational knowledge

In the previous section on the role of language in semiotic mediation, the relationship between conceptual development and language development were introduced. From this perspective, neither language and conceptual development, nor content-based and language-focused education should be viewed as separate fields. Both in Vygotskian theory and in SCT, a specific form of mediation is mediation through concepts, and it is fundamentally connected to the role of knowledge. In Vygotskian theory, there are two kinds of concepts: spontaneous (everyday) and scientific. The most significant distinction between the two kinds is that spontaneous knowledge is usually appropriated indirectly during socialization, whereas scientific knowledge is appropriated through "the intentional introduction of signs . . . designed and introduced by an external agent" such as a teacher, resulting in an often-marked reorganization of activity (Wertsch, 2007, p. 185). As Lantolf (2011) explains, concepts are "the meanings that cultures construct to make sense of the world. The most pervasive concepts are found in language, including lexical, figurative (as in metaphor, metonymy, and other tropes), and grammatical meanings, such as tense, aspect, mood, voice, and anaphora" (p. 32). In what follows, I will discuss the implications of concepts and knowledge for language education.

2.4.1 SFL perspectives on educational knowledge

The Vygotskian distinction between spontaneous and scientific concepts resonates with the differentiation between everyday and academic knowledge in the SFL definitions. The idea that different kinds of knowledge are woven together in academic discourse has interested linguistic and educational research since Bernstein and Halliday began collaborating in the 1960s (Martin, Maton & Doran, 2020, p. 10). Both the Systemic Functional Linguistics and Legitimation Code Theory (discussed in detail in Chapter 5) approaches to knowledge and academic discourse have been informed by Bernstein's (e.g., 2000) characterization of knowledge in terms of common-sense (everyday) and uncommon sense (educational) knowledge that learners encounter as they proceed from primary to secondary and tertiary education (e.g., 1975). Painter (1999, p. 71) as well as Macken-Horarik (1996, p. 236) summarize the differences between common-sense and educational knowledge and highlight their main characteristics and significance in pedagogical practice. Everyday or common-sense knowledge is characterized by its relevance to a specific context, shared experiences, and it is based on observation and participation in activities. In other words, it is heavily empirical and context-bound. Educational knowledge is distant from personal experience and is based on semiotic representation that construes abstract and technical meanings. It is easily generalizable and can be recontextualized.

A more extended overview of different forms of knowledge and cultural domains was put forward by Macken-Horarik (1996), and the addition of a reflexive domain to knowledge types is highly significant in the contexts of higher and teacher education. This highest cultural domain defines knowledge as dynamic, as something that needs to be reflected upon, explored and mediated. While discipline knowledge is relevant to specialized formal education, critical knowledge is relevant to reflexive learning. In order to arrive at this reflexive practice, also described as critical literacy, one has to incorporate both everyday and specialized domains through reliance on specialized skills. The different aspects and contextual dimensions of these three domains are summarized in Table 1 adapted from Macken-Horarik (1996). The three cultural domains or knowledge areas are defined as everyday, specialized and reflexive in this framework, which can inform us about the content of the domain, the role of the individual in this domain, and the sort of role language has among other semiotic resources. The addition of Field, Tenor and Mode are SFL concepts, and they are defined in detail in the next chapter. Such a deep understanding of how different dimensions of knowledge are related can inform lesson, course and curriculum design and classroom practice.

Table 2.1

	Cultural domains		
	Everyday	Specialized	Reflexive
Knowledge/ Content dimension	FIELD: construction of activities and things		
	commonsense knowledge	discipline knowledge	critical knowledge
Role/Relationships dimension	TENOR: construction of self and others		
	community roles	expert roles	multiple roles
Semiotic dimension	MODE: constructions of meaning-making		
	language as part of reality	language for constructing reality	language for challenging reality

Contextual Dimensions of Three Cultural Domains (Adapted from Macken-Horarik, 1996)

2.4.2 Knowledge types and mediation: educational perspectives

The different dimensions of knowledge have important implications for pedagogical practice. As Painter (1999) points out that conscious, well-planned teaching and written monologic discourse are typical of educational knowledge (p. 70). Moreover, Lantolf (2006) explains that to deny people access to the scientific type of knowledge is to deny them access to development. When preparing students for participation in academic discourse, these various aspects of knowledge need to be taken into consideration. A socially empowering aspect of this understanding of knowledge and development is reinforced in SFL-informed genre-based pedagogy discussed in Chapter 6.

The sociocultural and concept-based approach to mediation departs from other types of L2 teaching practices for example the bottom-up, form-focused approach, which expects students to acquire forms first, and then link them to their meanings and uses. The explicit, top-down approach of concept-based development resonates with the distinction of knowledge put forward by Halliday in his *Language-based Theory of Learning* (1993). His own synthesis of different types of knowledge – commonsense and educational – is based on observations by himself and of his colleagues, and clear transitional changes can be observed at different stages. The first stages can be described in terms of children's spontaneous language in the home and neighborhood and their use of language in construing commonsense knowledge and enacting

interpersonal relationships. Then, with the move into primary school, the transition into literacy and educational knowledge is initiated. Finally, there is a clear move into the specialized knowledge of the disciplines in secondary school. This is how Halliday's (1993) widely quoted definition gains significance in connection with concept-based mediation and the categorization of knowledge: "Language is not a domain of human knowledge (except in the special context of linguistics, where it becomes an object of scientific study); language is the essential condition of knowing, the process by which experience becomes knowledge." (p. 94)

Assuming that within this educational pathway students need to discover knowledge and turn the experience into knowledge on their own would lead to erroneous thinking as well as it would be time-consuming (Lantolf, 2011, p. 32). Language and concept-based development can provide access to scientific/academic knowledge, and the question, as stressed by Lantolf (2011) is *how* this knowledge becomes workable for students. By providing access to concepts and mediational tools, e.g., artifacts, literacy and computers, students step into the domain of real discovery. However, to make these concepts relevant, the mediational role of teaching activities becomes significant. This is how the Vygotskian idea of individual development (when students regulate and shape themselves as real agents) as a consequence of collective activity becomes the responsibility of education. For concept-based mediation, the most significant question of how teachers can make academic knowledge relevant for students so that they can truly discover what is possible to achieve with the newly built knowledge.

Working within the same social semiotic theoretical framework, Coffin and Donohue (2014) approach teaching and learning as *semiotic mediation*, thus defining both the active roles of teachers and students in this process:

Beginning from the premise that language is a semiotic system, that is, a system with which meanings can be made, teaching and learning are seen as processes of exploiting this meaning-making system. The term that describes these processes is *semiotic mediation*. By recognizing that teaching and learning are semiotic processes, a step is taken toward foregrounding the role of the semiotic system of language in those processes and countering the tendency for language to remain an invisible but highly influential element in students' and teachers' success. It is emphasized that semiotic mediation is a process in which teachers and students are equally active and not something that the teacher is solely responsible for. (p. 7)

Resonating with the concept of metalanguage used in educational linguistics for explicit modelling and guided practice, Coffin and Donohue (2014) expand the concept of semiotic mediation with *metasemiotic mediation*. In their view, "semiotic mediation can benefit from conscious awareness of semiotic systems and processes involved" (p. 30). This level of mediation stands in contrast to modelling, guidance and scaffolding and other activities such as reading/writing. In learning contexts, and especially in the L2 multimodal classroom, it might indicate that the more conscious learners are about their own learning, the more effective it becomes.

A different aspect of the characterization of knowledge is provided from a sociological perspective within Legitimation Code Theory (LCT) (e.g., Maton, 2013, 2016), which investigates the role of knowledge in social and educational practices, and it extends Bernstein's (1971, 1977, 1990, 2000) code theory and Bourdieu's (1993, 1996) field theory (for a detailed account, please see Maton 2014, Chapter 2). Instead of simply showing the presence or absence of knowledge-building, LCT focuses on its basis by conceptualizing the organizing principles underlying *knowledge practices* or ways of knowing in different disciplines (Martin, Maton & Doran, 2020). This type of analysis reveals the values, dispositions and norms that shape different practices under the visible surface. However, differently from the Vygotskian and sociocultural approaches to everyday/scientific knowledge. Rather, it takes a relational perspective on the sets of practices in different fields. The question of knowledge practices and knowledge building from the perspective of LCT is discussed in detail in Chapter 5.

2.5 Zone of Proximal Development and Scaffolding

The Vygotskian/Hallidayan and sociocultural characterization of knowledge is closely bound with the pedagogical practices such as the Zone of Proximal Development (Vygotsky, 1978) and its related term, scaffolding. As discussed in section 2.3 above, during the development of higher mental functions (e.g., controlled and mediated memory; reading and writing) in early childhood, spoken language gains a special mediating role in social interactions, which is a developmental process often described as an interspsychological process in Vygotskian theory. These semiotic processes are then internalized on the intrapsychological plane at a later stage. The significance of interpersonal processes has also been pointed out in studies on neonatal behavior, which have shown that "human intelligence develops from the start as an interpersonal process" (Trevarthen, 1974, p. 230). Not only the significance of mediation, but also the centrality of language in the learning process is highlighted by Trevarthen (1974). This psychological model of learning informs the concept of the Zone of Proximal Development (ZPD), a fundamental principle of pedagogical practice not only in L1 development in early childhood, but in L2 and EFL contexts as well.

From a pedagogical perspective, the Vygotskian construct ZPD and the related construct of scaffolding (Bruner, 1986) inform lesson planning and syllabus design in sociocultural theories of L2 development and SFL-informed genre-based pedagogy. Both of these constructs view learner development as socially-mediated processes. In Vygotsky's (1978) definition ZPD is "the distance between the actual developmental level as determined by independent problemsolving and the level of potential development as determined through problem solving under adult guidance or in collaboration with more capable peers" (p. 86). It focuses on the learner's achievement of a task with and without some sort of assistance (e.g., teacher's or peer's guidance, instructions, questions), and for this reason, it is closely connected with the notion of scaffolding. The concept of scaffolding defined by Bruner (1978, first mentioned in Wood, Bruner & Ross, 1976) can be fully grasped by understanding the notion of ZPD. In Bruner's (1978) words, "scaffolding refers to the steps taken to reduce the degrees of freedom in carrying out some task so that the child can concentrate on the difficult skill she is in the process of acquiring" (Bruner, 1978, p. 19). In other words, scaffolding refers to interaction between a learner and a teacher or peer in order to achieve a developmental goal. This scaffolding metaphor is used to describe L2 development in SCT, and reading/writing development in genre-based pedagogy. Some of the basic techniques for scaffolding are highlighting important elements in a task or text, giving instructions and guiding questions or modelling.

These constructs are some of the most basic organizing principles of the notion of "guidance through interaction in the context of shared experience" (Martin, 1999, p. 126), which has been described and developed in the pedagogical model called the Teaching-Learning Cycle (TLC) (Rothery, 1996; Rose & Martin, 2012) and introduced in SFL-informed genre-based approach (Martin & Rose, 2008; Rose & Martin, 2012) both in L1 and L2 contexts at primary, secondary and tertiary levels of education. Although the TLC was originally designed for reading and writing instruction mostly in primary schools, its pedagogical approach presents valuable guidance and structure for adoption in literacy and writing education (Gibbons, 2002; Humphrey, 2016; Humphrey & Macnaught, 2011; Rose & Martin, 2012; Macnaught, Maton, Martin & Matruglio, 2013). Reflecting on the TLC, Rose and Martin (2012) point out that scaffolding is a construction metaphor both with "learning as the building and the teaching as the scaffold" (p. 61).

2.6 SFL perspectives on semiotic mediation

When children learn language, they are not simply engaging in one type of learning among many; rather, they are learning the foundations of learning itself. The distinctive characteristic of human learning is that it is a process of making meaning – a semiotic process; and the prototypical form of human semiotic is language. Hence the ontogenesis of language is at the same time the ontogenesis of learning. (Halliday, 1993, p. 93)

This Hallidayan view on the central role of language in human learning gains special significance in the wider context of multimodal literacy development, and especially in the context of L2 multimodal pedagogy. The four-decade history of SFL research with a focus on language as a social semiotic among other semiotic resources, and language as text in context(s) has given new perspectives for research on L2 development, which also affect multimodal perspectives. However, apart from the Hallidayan perspectives on language development, another link between SFL and SCT is even more striking and more deeply rooted, and that is Vygotsky's theory of mind, which intrigued L2 researchers working within the SFL framework. Edited by Byrnes (2006), a volume was dedicated to the exploration of Vygotskian and Hallidayan perspectives on advanced L2 learning, exploring SFL affinities to SCT and

advanced L2 learning research. More specifically, two contributions of SFL research need to be pointed out in connection with multimodal literacy development. First, the most fundamental step is the conceptualization of language as social semiotic and its relation to other semiotic systems. Second, three basic areas for studying language are established in SFL theory: contexts, stratification and metafunctions, and all three of these inform social semiotic multimodal theory.

First, the centrality of language and its relationship with other semiotic systems gains special significance in education starting in early childhood and followed through all through the formal contexts. In his "simple but powerful scheme for thinking about language learning" (Matthiessen, 2006, p. 33), Halliday (1993) points out that humans "simultaneously engage in 'learning language' and 'learning through language'" (p. 93). Based on this view, in his language-based theory of learning, Halliday (1993) defines language as "the prototypical form of human semiotic," which is another reminder of why content and language could and should not be separated in L2 education. Accordingly, language has a central role in developing thinking and building knowledge, which happens in interaction with others in specific contexts. This is in contrast with other conceptualizations of language development, for example the universalist/individualist approach (Chomsky, 1976) in which the language knowledge (competence) and language use (performance) duality separates the phenomenon into two domains, and downplays the social aspect of language in human life. The question of cognitive and linguistic development is one aspect where SFL brings new perspectives to the model of language development.

SFL theory - among other social-interactional approaches such as the Vygotskian social approach to cognitive development - presses the significance of social interaction and interpersonal relations in the language learning process. The SFL approach also emphasizes the connection between meaning, knowledge and language from the initial years of learning through formal education to various disciplinary contexts in higher education and beyond. The idea that "language arises in the life of the individual through an ongoing exchange of meanings with significant others" (Halliday, 1978, p. 1) gives insights into the role of social interaction not only in children's language development but also in advanced L2 learners' language development in academic contexts. Focus on the role of social interaction in language learning highlights another significant difference between SFL and a nativist (Atkinson, 1992) view on language acquisition. In cognitive theory, cognitive development is a prerequisite for language

development (Piaget, 1926/1955). In sociocultural theories, the two are interrelated, which raise significant implications for the conceptual development of L2 learners who learn new concepts in another language.

As Matthiessen (2006) points out, the process of meaning-making includes communicating in the exchange of meaning between speaker and addressee. However, meaning-making, a constructivist notion relating to the ideas of Whorf (1956), Vygotsky (1978) and Bahktin (1981) (Matthiessen, 2006, p. 52) is a broader concept than communication. In general, multimodal meaning-making refers to the use of semiotic resources to make meaning in social settings. By being present in social settings, meaning-making is inherently related to different practices that people as social actors engage in (Poulsen, 2015). Learning a first or a new language means learning the resources for understanding texts in a particular context, and taking a certain social role, and through these aspects, it includes the aspect of choice. This view also positions language users as participants who actively "draw on this resource each time they use language" (Feez, 1998, p. 5). Halliday (1993) describes an important shift in the development of learning through language when students shift from common-sense ways of knowing to educational knowledge. This shift is accompanied by the moves from "semiosis in speaking to semiosis largely based on writing that characterizes education" (Byrnes, 2006, p. 4). This aspect of the SFL theory of language resonates well with the higher education second language learning context (e.g., Coffin & Donohue, 2014). By raising the learners' awareness of the contexts of language use and their own role in the meaning-making process, they can become more competent language users.

The Hallidayan view on language as social semiotic leads to the question of the role of other semiotic systems such as images, gestures, posture and sounds in the meaning-making process. The role of other semiotic systems in meaning-making has been questioned by Wells (1994), expressing his concern about Halliday's focus on language as a meaning-making tool. However, Halliday (1996) did raise the question of making meaning on "the frontiers of literacy" (p. 357), investigating how meanings are made intermodally. Within this context, there is no need to refuse the prominent role of language in any learning process, and especially language learning (gesture, posture, sound, images), despite our knowledge of several semiotic modes used during this learning process. By giving a central role to language, Halliday (1973) also proposes that "educational failure is primarily linguistic failure" (p. 3), a notion which is relevant not only in language studies but also in disciplinary literacy development. However,

it would be difficult to doubt the significance of other semiotic resources in any meaningmaking process, and their relation to language as the most developed human semiotic tool. The main question to be posed is not the relevance, but the *nature* of the relationship between language and other semiotic resources, as also addressed by Halliday in his discussion of the boundaries of literacy (1996) and vast array of studies on intermsemiosis (e.g., Liu & O'Halloran, 2009; Royce, 2007). In light of this question, every type of learning and learning research becomes an intersemiotic and linguistic investigation at the same time. To further examine the question of multimodality and intersemiosis, Chapter 3 will focus on the field of social semiotic multimodality.

2.7 Summary

This chapter overviewed the sociocultural theories of language education, namely the Vygotskian social theory of mind (1978), Halliday's (1978, 1993) conception of language as social semiotic, and sociocultural theory of second language development research (e.g., Lantolf, 2000). It also explored the core concepts of sociocultural theory and their relationship with language development, namely the semiotic mediation and the role of language in semiotic mediation, scaffolding and Zone of Proximal Development. It introduced different types of knowledge informed by Vygotskian and systemic functional perspectives.

The three theoretical approaches discussed here inform language research from three different but still interlined perspectives. Although Vygotsky did not conduct research in second language learning contexts (Kozulin, Gindis, Ageyev & Miller, 2003), his investigations focused on language, thinking skills and social activity, and have informed educational researchers and psychologists alike. For example. sociocultural theory in SLA draws on Vygotskian concepts in L2 contexts. Halliday's language-based theory of learning (1993) has grown out of childhood and second language development research experiences. His work has informed both systemic functional genre-based pedagogy (e.g., Martin & Rose, 2008) and multimodal classroom research (see Chapter 6 for a detailed account). In the following section, I turn to Vygotskian theories to see how they have informed literacy pedagogy, second language pedagogy, and multimodal pedagogy. I also explore the parallels between Vygotskian and Hallidayan theories of language development in the context of advanced L2 learning.

CHAPTER 3: Social semiotic multimodality

3.1 Introduction

This chapter introduces social semiotics, one of the theoretical and analytical approaches to multimodality, and overviews how the approach was shaped by the semiotic view on meaning-making (Halliday, 1978) and basic concepts in systemic-functional linguistics. After this overview, the main constructs of multimodality – such as semiotic resource, modal affordance, multimodal text - are introduced, and a detailed account of visual grammar and intersemiotic research is provided.

Social semiotics is one of several approaches to the multimodal view on meaning-making. The common understanding of multimodality is the same for all approaches, namely the presence of a combination of different semiotic modes (e.g., sound, image and language) in every communicative event. The different theoretical approaches have four common assumptions (Jewitt, Bezemer & O'Halloran, 2016):

- all communication is multimodal,
- a sole focus on language cannot adequately account for meaning,
- each mode has specific affordances arising from its materiality and from its social histories which shape its resources to fulfill given communicative needs; and
- modes concur together, each with a specialized role to meaning-making, hence relations among modes are key to understand every instance of communication.

Based on these assumptions, multimodal analysis sees each mode as a semiotic resource with a functional role in the overall text, event or artefact. The relationship between different modes also shapes the meaning of multimodal texts or events. Although there are several theoretical and analytical approaches which work with the multimodal view, in research they all represent a qualitative or mixed method and carry out text analysis through the steps of transcription, description, analysis and interpretation. The various theories also integrate research methods of linguistics and social sciences, for example text analysis, critical discourse analysis, corpus analysis, interaction and conversation analysis, ethnography, or a mixed method of various approaches. The following approaches to multimodal studies can be distinguished theoretically (cf. Adami, 2017):

- social semiotics (Hodge & Kress, 1998),
- systemic functional (O'Halloran, 2008),
- corpus-based (Bateman, 2008),
- mediated interaction (Norris, 2004),
- conversation analysis (e.g., Goodwin, 2000),
- critical multimodal discourse analysis (e.g., Machin 2007),
- cognitive metaphor and multimodal metaphor (Forceville & Urios-Aparisi, 2009),
- geosemiotics (Scollon & Scollon, 2003).

Apart from the fields of communication and media studies, the multimodal approach entered education research in the early 1990s through the study of the constructs of multiliteracies (New London Group, 1996), multimodal literacy (Jewitt & Kress, 2003; Jewitt, 2008; Kress, 2003) and multimodal communicative competence (Royce, 2002, 2014). As Jewitt (2008) explains, multimodality

has emerged in response to the changing social and semiotic landscape. Key to multimodal perspectives on literacy is the basic assumption that meanings are made (as well as distributed, interpreted, and remade) through many representational and communicational resources, of which language is but one. (p. 246)

Apart from establishing the set of skills and disciplinary knowledge areas addressed in literacy development, the semiotic modes within the scope of literacy education also need to be specified. The shift from the linguistic study of literacy and language towards the semiotic study of all semiotic systems (Kress, 2003, pp. 35-37) – focusing mostly on the written, spoken and visual modes – has led to growing interest in social semiotic multimodality in both discourse analysis (e.g., Jewitt, 2009, Dreyfus, Hood & Steglin, 2011; O'Halloran, 2004) and educational research (e.g., Jewitt, 2008; Jewitt & Kress, 2003; de Silva & Feez, 2018; Unsworth, Cope & Nicholls, 2019).

Halliday's (1978) view on language and other semiotic systems introduced earlier foreshadows such multimodal views on meaning-making, with implications for not only first, but second and foreign language teachers as well: "language is one of the semiotic systems that constitute a culture; one that is distinctive in that it also serves as an encoding system for many (though not all) of the others" (p. 2). Although social semiotic multimodality is an interdisciplinary

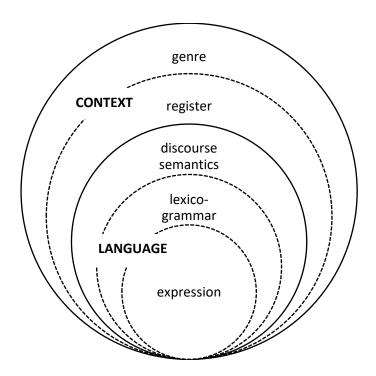
approach that draws on a range of frameworks, the underlying influence of SFL needs to be highlighted and it will be discussed in the forthcoming sections. First, I will introduce the main SFL concepts in multimodal studies, and then overview the basic units of multimodality, which also shape curriculum design and pedagogical practice in the context of L2 multimodal literacy development.

3.2 SFL concepts in multimodal studies

The SFL model presents language as a resource for meaning-making, and as its name indicates, it is seen as both systemic and functional. It is seen as systemic in that it conceptualizes meaning as a system of choices. As represented in Figure 2, system is defined multi-stratally to include graphology, lexicogrammar, discourse semantics in relation to the context which is always represented through language choices within the different strata (Martin, 2014). In this system, the contexts of culture and situation gain special significance, and they position language in a top-down fashion, with implications for second language pedagogy as well as linguistic research. In Williams's (2017) words, "the linguistic system realizes culture because it is a social semiotic modality that functions in and through social processes to enable socially constituted subjects to exchange meanings" (p. 39). The functional aspect of language means that meaning is seen as simultaneously enacting three functions, or in other words, metafunctions: representing experience (ideational), enacting relationships and values (interpersonal) and forming coherent texts from smaller units of meaning (textual).

Figure 3.2

An SFL Model of Language and Context (Adapted from Martin, 2014)

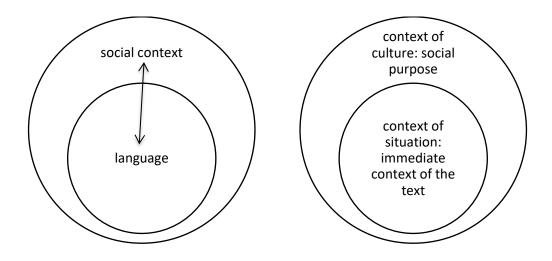


3.2.1 Contexts

Apart from defining learning a new language as "learning how to mean in that language" (Matthiessen, 2016, p. 33), SFL theory highlights the significance of context, which is, more specifically, defined as the context of culture and context of the situation as represented in Figure 3. The SFL model presents language as a system which has evolved within a social context. Therefore, our language choices respond to both the cultural context and the context of a particular situation. It should be noted that the definition of culture is not identical with national cultures, but it is understood as a collection of discourse communities, subcultures and social institutions (Derewianka & Jones, 2016, p. 8). As Bowcher (2018) defines, in SFL, "context is an analytical level of description" (p. 2). She further explains, language is use or in other words, language in context is where the language system can be observed, and that is where one can understand language as social activity. In the SFL understanding of contexts and the different strata of language, the social system is realized in language and language construes the social system. Following this logic, the context of situation is realized in a text, and the text construes the context of situation.

Figure 3.3

The Relationship Between Language and Context



These models inform both linguistic and multimodal discourse studies and pedagogy: multimodal research and analysis examine how meanings are "actually made in specific contexts" (van Leeuwen, 2017, p. 5), and this notion has a significant impact on how the meaning of signs is created in different contexts, that is that they are always motivated, newly made and thus never arbitrary. In van Leeuwen's definition (2017), apart from the context of culture, multimodal literacy also requires an understanding of the communicative contexts and "the unique demands of specific situations" (p.5).

It is important to remember that the theme of context is an essential part of the wider framework of sociocultural approaches in SLA research. As Duff (2019) points out, in SLA, context is often used together with the social, ecological and environmental aspects of language learning. However, these contexts include distributed transnational ties, networks, imaginaries, and histories (p. 6). In this thesis, the notion of context draws on the SFL and social semiotic view of context distinguishing the context of culture and the context of situation.

3.2.2 Metafunctions

Based on SFL principles, the social semiotic approach states that in semiotic modes, such as in language, three meanings occur simultaneously, and these are described as the three metafunctions (Bezemer & Jewitt, 2010; Halliday & Matthiessen, 2004; Kress & van Leeuwen, 1996/2006). The three metafunctions (Halliday, 1978) link multimodal studies with systemic functional linguistics (SFL). They are used to describe how the ideational (subject matter), the interpersonal (constructing social relations) and the textual (creating coherence) meanings are realized within a text. They are often referenced by different names in different fields as presented in Table 2 below (adapted from Painter, Martin & Unsworth, 2012, p. 7): ideational/representational (how experience is construed/represented), interpersonal/interactive (how meanings are enacted between participants), and textual/compositional (how meanings in a text structure the text to be cohesive and coherent). In van Leeuwen's words (Andersen, Hestbæk, Boeriis, Maagerø & Tønnesen, 2015), such a view on meanings "has been an important step, an excellent heuristic" (p. 106).

Table 3.2

Author	Data analyzed	Metafunction 1	Metafunction 2	Metafunction 3
Halliday, 1978	Language	Ideational	Interpersonal	Textual
Kress and van Leeuwen, 1996	All image types	Ideational (representation)	Interpersonal (interaction and modality)	Textual (compositional)
Lemke, 2002	Websites	Presentational	Orientational	Organizational
O'Toole, 1994	Fine art paintings	Representational	Modal	Compositional
Jewitt and Oyama, 2001	Visual images	Representational	Interactive	Compositional

Metafunctions in Different Fields (Adapted from Painter, Martin & Unsworth, 2012, p. 7)

Connected to these concepts, based on Kress (2003) and Jewitt (2009), two more social semiotic principles guided my research. First, according to the social semiotic view, signs are always motivated and newly made, and they are not arbitrary, as explained above in connection with the role of contexts in meaning making. As Kress (2010) and van Leeuwen (2005) point out, this approach to the sign closely related to the Peircean conception in that his model comprised the form of the sign, an object to which the sign refers, and an interpretant (the meaning of the relationship between the object and the sign for an interpreter. This model

foregrounds processes of semiosis as sign production and is closely related to the idea that signs are constantly made anew (e.g., Kress, 2010). This approach diverts from the widely recognized conception which views signs as double identities, consisting of signifiers and signified as introduced by Saussure (1974). Second, within a multimodal text, each mode can perform a different type of semiotic work, which is based on modal affordances.

3.3 Modal affordance and semiotic resource

These two basic terms have a great impact on multimodal discourse studies and pedagogy. First, I will present modal affordance, and then explain the significance of semiotic resources. In multimodality, modal affordance is nearly synonymous with the Hallidayan (1978) concept of meaning potential. In Halliday's social semiotic framework, learning a language means "building up a meaning potential" (Halliday, 1978, p. 30), and what is built in this process is a system of choices, leading us to question what "we can mean" and "what we may mean", highlighting the differences in our communication influenced by social differences. This approach to meaning-making and communication is underlined in the social semiotic approach to language and multimodality. As Diamantopoulou, Insulander and Lindstrand (2012) point out, adding the word *social* to semiotics clearly marks a similar approach, in which "cultural resources for the making of signs are available in particular communities, and are used in the constant new making of signs" (p. 13). A close look at the term affordance further reveals its relevance in multimodal literacy development. The term originates from psychologist Gibson (1979), who defined affordances as in terms of what the environment offers the animal. After Gibson, it was cognitive scientist and engineer Norman (1988) who worked with affordance in the context of design, emphasizing both social and material aspects. In this sense, the potential uses of a given object arise from its perceivable properties and always in relation to its user's capabilities and interests based on the idea that perception is always selective. Based on these views, Kress (2010) used the term modal affordance to describe the potentials and constraints of different modes. In the context of multimodality, the term describes what is possible to express, represent and communicate with the resources of a mode, and what is less straightforward or even impossible.

In social semiotics, building up a meaning potential means learning about the social histories and conventions of semiotic resources. In the social semiotic view (e.g., Kress, 2010; van Leeuwen, 2004), the term *semiotic resource* refers to a means of meaning-making, and it is always at the same time material, social and cultural. As Jewitt and Oyama (2001) point out,

the difference between the social semiotic approach and Paris school structuralist semiotics is that in social semiotics the key word is *resource* while in Paris school semiotics it is *code*. This idea reveals the main differences between the two approaches. While Paris school semiotics conceives of semiotic systems as codes or sets of rules for connecting signs and meanings, social semiotics views rules in contexts. For example, the highway code is indeed a kind of rule or mandatory prescription, but the meaning of drawings or visual messages might change in different contexts. An important question in social semiotics concerns how these rules can be modified, or in other words, who has the social power to do so in public contexts. In the private sector, semiotic resources can be more easily modified as we have more freedom in creating and interpreting signs and meanings.

In the context of this thesis, I rely on the social semiotic approach to semiotic resource based on van Leeuwen's (2004) definition:

semiotic resources are the actions, materials and artifacts we use for communicative purposes, whether produced physiologically – for example, with our vocal apparatus, the muscles we use to make facial expressions and gestures – or technologically – for example, with pen and ink, or computer hardware and software – together with the ways in which these resources can be organized. Semiotic resources have a meaning potential, based on their past uses, and a set of affordances based on their possible uses, and these will be actualized in concrete social contexts where their use is subject to some form of semiotic regime. (p. 285)

In this view, the affordance of a mode encapsulates the physiological, material, cultural, social and historical meanings of semiotic resources. This historical sense of the past uses of resources is in line with the notion of intertextuality (Bahktin, 1981), an important aspect of meaning-making and cultural/literary studies. In other words, individuals need to decide how suitable a chosen resource is to successfully express or represent the meanings they would like to communicate. Moreover, based on van Leeuwen's (2004) definition above, the connection between form and meaning, an important aspect of linguistic, media and visual discourse studies that can be observed in a wide range of disciplinary areas and inform us about what can be considered a semiotic resource. For example, genres, modes, and media are all semiotic resources. However, in contrast with the conventional understanding of grammar and lexis, according to which people acquire and reproduce already-existing signs within a fixed system

of choices, in the social semiotic approach, people are sign-makers who share and combine resources to reflect their interests.

This understanding demands knowledge of the provenance (what it has been used to mean and do) of a mode and social norms and conventions that inform its use in context. As Lemke (2000) and Massey (2005) point out, these norms and conventions as well as the provenance might shift. Thus, building up a meaning potential also means learning about the provenance and conventions of a semiotic resource. In the context of language development, the differences in the logics of each mode have important implications especially for distinguishing spoken/written text and still images. For example, in speech and writing, time is the most important logic of sequence as words, sentences and textual elements follow each other as they develop in time. This is how temporal arrangement becomes an affordance. In contrast, still images are governed by the logic of space because the visual elements are represented and perceived concurrently. These aspects of different modes will influence our understanding of the differences between monomodal and multimodal reading strategies.

Another aspect of semiotic resources leads back to Hallidayan semiotic theory of metafunctions as reflected on by Kress (2003):

any fully functioning human semiotic resource must have the potential to meet three demands: to represent states of affairs or events in the world – the ideational function; to represent the social relations between the participants in the process of communication – the interpersonal function; and to represent all that as a message-entity, a 'text' which is internally coherent and which coheres with its environment – the textual function. (p. 75)

This metafunctional approach informs multimodal studies, assigning analytical and developmental aspects of multimodal analysis and pedagogy.

3.4. Understanding multimodal texts

In order to define and work with multimodal texts, it is first necessary to understand what semiotic resources are and that different genres, modes and media are all semiotic resources which we interact with and use for communication. The traditional view of text is the monomodal, written text (e.g., Kress, 2003). One might say that the most clearly monomodal text is the radio show where most meaning is conveyed through sounds. However, according to Kress & van Leeuwen (1996/2006), all texts integrate several semiotic modes leading to

their claim that all texts are multimodal. Although traditional monomodal texts, such as a novel or an official letter rely mostly on written language, they interact with other modal – in the case of printed texts visual - choices such as layout, typography and color. This way, approaching a text from a multimodal perspective means awareness of the presence and impact of all the resources in the meaning-making process.

As I introduced earlier in connection with the presence of the multimodal view on meaningmaking in Halliday's work (1996), the multimodal view on texts is also present in the functional theory of language. According to Halliday and Hasan (1985), we can define text

in the simplest way perhaps, by saying that it is language that is functional. By functional, we simply mean language that is doing some job in some context [...] So any instance of living language that is playing some part in a context of written, or indeed in any other medium of expression that we like to think of. (p. 10)

This Hallidayan definition points towards three aspects of texts which are relevant for the multimodal approach: the functional perspective, the importance of context, and the presence of any medium of expression. Thus, the intermodal aspect of multimodality was already introduced in this definition of text. The contribution of multimodal semioticians to the text definition changes only in that in multimodal studies, a multimodal text is defined as texts which combine two or more in paper-based, digital or live formats. The modes in multimodal texts can include written language, spoken language, visual (still and moving image), audio, gestural and spatial meaning (The New London Group, 2000). In Royce's (2007) words, the modes utilized in multimodal texts "work together in various ways to produce comprehensible meanings – there is a synergy in their combined meanings, which, it has been suggested, is realized by the intersemiotic complementarity between the modes" (p. 374). Although in a wide range of texts - as mentioned above in connection with the traditional novel or an official document – a large part of the meaning is carried through the mode of written language, other semiotic modes also play an important part in the meaning-making process. Based on the observation of the changes in the communication systems in our world, Kress (2000) suggested that it is "now impossible to make sense of texts, even in their linguistic parts alone, without having a clear idea of what these other features might be contributing to the meaning of a text" (p. 337). Such an understanding of multimodal texts has important implications for our approach to meaning-making and literacy development in both first and second language contexts.

3.4.1 Types of multimodal texts

There is a wide variety of multimodal texts both in terms of the use of modes and the use of various media and technology. Multimodal texts can be paper-based, digital or live texts as listed below with some examples (e.g., Jewitt, 2009).

- Paper-based multimodal texts: course books, text books, comics, graphic novels, picture books, magazines, newspapers, and posters.
- Digital multimodal texts: slideshow presentations, digital narratives, web pages, films, animations, and podcasts.
- Live multimodal texts: theatre performance, dance performance, oral storytelling.

The study of such a rich variety of multimodal texts requires wide-ranging research in multimodal discourse informed by the understanding of the affordances of different semiotic modes combined in each text. As Painter, Martin and Unsworth (2013) remind us, the changes in our use of the internet and the growing presence of the visual, "texts analysts have had to face the challenge of describing textual forms which combine language with different modalities" (p. 2). Such work has been carried out by systemic functional linguists and multimodal discourse analysts, as summarized in Table 3 below.

Table 3.3

Focus on modes	Author(s)
Multimodal texts	Baldry and Thibault, 2006
	Bednarek and Martin, 2010
	Iedema, 2003
Image	Kress & van Leeuwen, 1996/2006
-	Lemke, 1998
	O'Toole, 1995, 1995
Movement	Martinec, 2000, 2001
	Martinec & Salway, 2005
	Royce and Bowcher, 2006
	Ventola et al., 2004
Sound	Pun, 2008
	van Leeuwen, 1999
Three-dimensional space	Ravelli, 2008
*	Stenglin, 2004, 2008
	Unsworth, 2008

Overview of Multimodal Text Analysis Research

The different types of multimodal texts have also been studied thoroughly in a wider range of contexts as summarized in Table 4 below. Here it is important to distinguish between multimodal text types from the SFL-informed definition genre. The traditional view of genre

means a type of text, usually focusing on the common formal characteristics of texts such as form, content and purpose. However, in the SFL-informed understanding of genre, "a genre is a staged, goal-oriented, purposeful activity in which speakers engage as members of our culture" (Martin & Rose, 2008, p. 6). As multimodal texts combine different semiotic modes with different modal affordances, it would be difficult to define a complex multimodal text under one specific genre category. This is why I use the term *types of multimodal texts* in this research.

Table 3.4

Authors & Year
Kress & van Leeuwen, 2006; O'Halloran, 2008; Royce, 1998; Thibault, 2000
Blunden, 2016; Ravelli, 2006
Caple, 2008; Macken-Horarik, 2003
Caple & Knox, 2012
Painter, Martin & Unsworth, 2012;
Lemke, 1998;
Iedema, 2003
Bezener & Kress, 2010; Derewianka & Coffin, 2008
Djonov, 2008; Caple & Knox. 2015; Knox. 2007, 2009

Overview of Analysis of Types of Multimodal Texts

The analysis of these texts is informed by two main segments of multimodal description, namely various grammars of modes (e.g., image, sound, space) and intermodal relations focusing on the co-presence of different modes within the same text. The following two sections will focus on the multimodal grammar of images and the intermodal relations between image and text.

3.4.2 Visual grammar

Visual studies usually draw on a wide range of analytical approaches to images, among which the most popular are iconography (e.g., Panofsky, 1970), art history (e.g., Gombrich, 1960; Alpers, 1983), formal analysis, film and media studies. The social semiotic understanding of visual images was introduced by Kress & van Leeuwen in their influential book *Reading Images* (1996/2006). Their work draws on systemic functional grammar of English and they used its general semiotic aspects rather than its specific linguistic features as the grounding for their grammar (Kress & van Leeuwen, 2006, p. vii). In this sense, they agree with Saussure's (1974) view which sees linguistics as a part of semiotics, but they avoid seeing linguistics as "a ready-made model for the description of semiotic modes other than language" (Kress & van Leeuwen, 2006, p. viii). From this perspective, the social semiotic understanding of grammar echoes the Hallidayan (1985) definition, according to which

grammar goes beyond formal rules of correctness. It is a means of representing patterns of experience. ... It enables human beings to build a mental picture of reality, to make sense of their experience of what goes on around them and inside them. (p. 101)

Visual grammar aims at describing human visual experience, but not focusing on the combination of words, clauses, sentences and texts, but rather how visual elements "combine in visual 'statements' of greater or lesser complexity and extension" (Kress & van Leeuwen, 2006, p. 1). An important aspect of visual grammar that they underline is that it is not universal and transparent, but it is culturally specific. In developing a grammar for visual images, Kress and van Leeuwen (1996/2006) relied on the Hallidayan view of the three kinds of semiotic work in action. As Painter, Unsworth and Martin (2013) underline it, the main idea of this systemic-functional theory of language is that "every text realizes three kinds of meanings simultaneously, since every text fulfils a threefold purpose" (p. 6). Ideational meaning refers to the representation of the experiences of the material and mental world, or simply it represents the content or the subject matter. Interpersonal meaning refers to the roles and relationships between speaker and hearer, writer and reader or creator and viewer. Textual meaning encompasses the ways that are used to organize a text coherently in relation to co-text and context through devices for lining, referring, foreground and backgrounding. These basic ideas of text analysis. In this thesis, I rely mostly on the terminology used by Kress and van Leeuwen (1996/2006) and Jewitt and Oyama (2001) in their explanation of Kress and van Leeuwen's approach. Both of these visual grammars study images through the following patterns.

Ideational/Representational meanings are observed either through narrative or conceptual structures. Narrative structures are often recognized by the presence of a vector, which can be identified through a line (e.g., an arrow, a stretched arm, a pointing finger or a gaze). A vector makes an image dynamic, indicating that something is "being done" or "happening" in the image. Conceptual structures do not contain a vector, they rather define, classify and analyze people, places or things.

Interpersonal/Interactive meanings refer to the relationship between the image and the viewers. They are analyzed through three key factors: distance, contact and point of view. Contact expresses whether the participants of an image look directly at the viewer or away. Kress and van Leeuwen (1996) call these two types *demand* (when there is contact) and *offer* (when there is no direct contact, but rather an offer of information) images. Distance observes how distant or close a participant or an element of the image is to the viewer. This can be modified, for example by size of frame or close-up shots. Point of view describes how different angles affect the viewer's identification and involvement in the image.

Textual/Compositional meanings are observed through information value, framing, salience and modality. Information value focuses on the placement of the elements within a composition. Framing observes whether the different elements are treated as separate identities or represented as belonging together. Salience refers to the most eye-catching elements within a composition. Modality expresses the reality value of the image. This kind of approach to visual meaning offers a descriptive framework, but not an overall interactive approach. Rather, its strength is the exploration and excavation of "hidden meanings" (Jewitt & Oyama, 2001, p. 154) can lead to further steps in interpretation, for example in symbolic, anthropological, sociological or historical interpretation.

Cope and Kalantzis (2009) further developed the SFL-informed semiotic analysis in their work on multimodal grammar. Instead of relying on the three metafunctions in their grammar, they extended them in the following way (p. 365):

- Representational—What do the meanings refer to?
- Social—How do the meanings connect to the persons they involve?
- Organizational—How do the meanings hang together?
- Contextual—How do the meanings fit into the larger world of meaning?
- Ideological—Whose interests are the meanings skewed to serve?

This approach renames the interpersonal/interactive metafunctions as social and adapts the concept of contexts – situational and cultural – as an organizational function. However, the contexts of culture and situation are treated separately from metafunctions in SFL-informed semiotic analysis. It also gives more significance to an important question raised by social semiotic analysis through the separate focus on ideological meanings, which is integrated in the interpersonal/interactive metafunctions in social semiotic theory.

These questions are thoroughly studied in a wide range of modes, thus extending not only the meanings studied, but also the dimension to which they are applied: linguistic, visual, spatial, gestural, audio. Such a wide-ranging and detailed multimodal grammar offers a detailed analytical framework for the pedagogy of the Multiliteracies framework (Cope & Kalantzis 2000; New London Group, 1996).

3.4.3 Intersemiotic relations

Apart from focusing on visual grammar, another important aspect of multimodal research focuses on the relationship across and between modes in multimodal texts and communication. Multimodal research has focused on an extensive range of intersemiotic relations in research. Central to this research is the understanding of how multimodal cohesion is realized and what the nature of the relationship between different semiotic resources is like. In the context of this thesis, the two main modes under investigation are written text and images in a variety of contexts, and for this reason, my focus here is the frameworks of image-text relationships. The nature of relationship of these two modes has been addressed not only by social semiotic multimodal research, but in other fields such as picture book, comic book, textbook research, iconography, museum studies, etc. as summarized in Table 5.

Table 3.5

Research focus	Author	
Picture books Agosto 1999; Nikolajeva & Scott, 2001; Nodelma		
	Painter, Unsworth & Martin, 2013; Schwarz, 1982	
Comic books	McCloud, 1993	
Text books	Martinec & Salway, 2005	
Museum labels	Blunden, 2017; O'Toole, 1994	

Research on Image-text Relations

Apart from providing an analytical framework to reveal meanings in multimodal texts, these studies also remind us of the unique affordances of the distinct modes. For this reason, although there are complementarities within and between modalities, those are "not always tidy" (Painter et al., 2013, p. 133). Blunden (2017) point out two main groups of approaches to visual-verbal relations: either anchored at the level of lexicogrammar (e.g., Kong, 2006; Martinec & Salway 2005; Unsworth & Chan, 2009) or at the level of discourse semantics (e.g., Jones, 2006; Liu and O'Halloran, 2009; Nascimento, 2012; Royce, 2007). These differences sometimes lead to confusion and various solutions in analysis. Following Blunden's (2017) argument about the

problematic nature of treating the visual mode as another clause of the written text, most approaches reduce multimodal text to monomodal ones (c.f. Martin, 2015). Another solution is treating intermodal relations differently from intramodal relations, and instead of relying on lexicogrammar or discourse semantics, we must turn to the common architecture of semiosis, offering a wider perspective on meanings in the various modalities. This criticism views taxonomies of possible image-text relations limiting. Painter et al. (2013) recommend working with two basic intermodal relations: converging and diverging relations. In converging relations, there is a commonality or co-commitment of meaning across modalities. In diverging relations, meanings differ. These two relations can be observed across the three metafunctions as shown in Table 6. Within ideational meanings, these relations are described as concurrence, in interpersonal meanings as resonance, and in textual meanings as synchronicity.

Another important concept of systemic-functional theory of language is context, as presented in Chapter 2. The idea of context-dependency (e.g., Halliday & Hasan, 1976; Martin, 1992) has been developed as presence (Martin & Matruglio, 2013) "as a package of linguistic resources which act together to anchor or release meaning from its immediate context. Analyzing presence in intermodal relations, we get information about whether meanings are tied to the present context or independent of it as represented in Table 6.

Table 3.6

Metafunctional organization of vergence and presence (Painter et al., 2013; Martin and Matruglio, 2013).

Metafunction	Vergence		Presence
	Converging	Diverging	
Ideational	+ Concurrence	- Concurrence	Iconicity
Interpersonal	+ Resonance	– Resonance	Negotiability
Textual	+ Synchronicity	- Synchronicity	Implicitness

These different types of image-text relations provide insights into how multimodal text work, and they inform both analytical and creative processes. Apart from the specialized image-text taxonomies, I have also introduced the wider perspective of converging and diverging relations in connection with the metafunctional meanings of image and text in multimodal texts. These intersemiotic perspectives support discourse analysis and pedagogical practice, which will be discussed in Chapter 6.

3.5 Summary

In summary, multimodality informs both this research and the courses I designed. From the conceptualization of multimodal resources and modal affordances, through approaches to the analysis of visual grammar (Kress & van Leeuwen, 1996; Jewitt & Oyama, 2001) to intermodal relations (Martinec & Salway, 2005; Painter, Martin & Unsworth, 2012), multimodality informs language education. Since this multimodal social semiotic approach is closely related to Halliday's concept of language being social semiotic and the approach to language in Systemic Functional Linguistics (SFL), literature, linguistics and language education students can find links between their field of study and visual studies. This way the disciplinary gap between language and visual studies is reduced, and multimodality can become a key to integration and cumulative knowledge building, as was suggested by Lilliedahl (2018).

CHAPTER 4: From literacy to multimodal literacy

"Naked I came into the world, but brush strokes cover me, language raises me, music rhythms me." (Winterson, 1995, p. 20)

4.1 Introduction

The reality of a multimodal perspective is summarized by Winterson (1995) poetically, but nonetheless truly. We are born into a world of distinctive but often interlinked modalities, and they all shape our being and impact our meaning-making. Such an existence demands literacy skills which address the complexity of meaning-making modes and appreciate the role of language in the process. This chapter discusses the construct of multimodal literacy by explaining why literacy has been a complex concept and how multimodal literacy can be defined and studied. An overview of the relationship between communicative competence and multimodal communicative competence is given to explain how the latter is related to multimodal literacy.

While university students rely on multimodal communication and learning in their everyday lives, they often struggle with the critical evaluation of multimodal texts in academic contexts. Indeed, our concepts of literacy have long been changing, and the transformation has been accelerating, as pointed out by Christie already in 1990. Although digital developments are closely related to new literacy perspectives (e.g., Kress, 2010), the changes in new text production demands and the appearance of new genres are other ways of looking at changes in literacy (Christie, 1990, p. 21). Apart from the additions of digital technology, new media and new genres, our deeper understanding of the concept of visual literacy (e.g., Kedra, 2018) has also shaped the literacy demands of contemporary education. In such a research context, questions concerning the disciplinary knowledge that university students should possess to access multimodal texts, and the tasks that contribute to building such knowledge and skills can lead to the exploration of interesting educational situations. In order to do this, it is necessary to define multimodal literacy in general and its necessity foreign language learning context.

The conception of language and meaning-making from Hallidayan and Vygotskian perspectives raises the need to address the significance of other semiotic systems in learning to

interact and think in a foreign language. An important shift happened in academic investigations of communication, namely the visual turn (Mitchell, 1995). This change, with the accelerating dominance of digital resources and visual communication, has placed learners and teachers in a new learning environment. The clear understanding of multimodal literacy can help teachers and researchers focus on the most significant knowledge and skills needed to succeed in such an environment and help them avoid misconceptions about the dominating presence of digital and visual resources. Since the development of multimodal literacy mostly happens through language, especially in the English studies / English language teacher education classroom, conceptualizing the construct defines the various skills and knowledge practices that someone with advanced multimodal literacy skills relies on, informing course content development and task design. The special focus on literacy is also present in the themes of the Douglas Fir Group (2016) framework under the theme "Literacy and Instruction Mediate Language Learning", which underlines that

both instruction and literacy need to be understood as sources of influence on L2 learning, and disciplinary knowledge about them has particular potential to improve the learning experiences of the millions of children, adolescents, and adults worldwide who, by choice or circumstance, embark on the journey of additional language learning in educational settings. (p. 30)

Indeed, this thesis highlights the importance of instruction, literacy and disciplinary knowledge as the main focus points of L2 development.

4.2 Different views on literacy

Before examining the construct of multimodal literacy for classroom work, it is essential to understand the main aspects of literacy itself. Consulting any major dictionary, we will find that being literate means 'the ability to read and write', and it also means "competence or knowledge in a specified area" (Oxford English Dictionary, n.d.). The different definitions imply different possible positions on the cline of literacy, which results in the interpretation of literacy as a dynamic, 'developmental process' (Hasan, 1996, p. 379), which can be developed through a set of skills (ranging from lower order decoding to higher order analysis and interpretation) and through building disciplinary knowledge in a certain field. The complex meanings condensed in the term literacy have led to its reconceptualization as 'New Literacy Studies' (Gee, 2015) and multiliteracies (The New London Group, 1996). These new perspectives motivated Royce (2002, 2007) to expand the construct of communicative competence (Canale & Swain, 1980; Hymes, 1972) and introduce the term multimodal

communicative competence, which is now often used in the context of second and foreign language education studies and has become synonymous with multimodal literacy as explained by Coccetta (2018). Like other widely used but rarely defined terms, literacy also poses some challenges. Hasan (1996) points out that "one problem with the word Literacy is that it is semantically saturated: in the long history of education, it has not simply meant different things to different generations, but also different things to different persons in the same generation" (p. 377). Different modifiers such as 'reading', 'visual', 'digital', 'numeric', 'information', 'media' attached to it and the term 'multiliteracies' aim at the clarification of the construct. The basic concept of literacy is already interpreted in two different ways, often leading to confusion among its users.

Apart from establishing the skills and disciplinary knowledge areas which are addressed in literacy pedagogies, the semiotic modes within the scope of literacy education also need to be specified. The shift from the linguistic study of literacy and language towards the semiotic study of all semiotic systems (Kress, 2003, pp. 35–37) – focusing mostly on the written, spoken and visual modes – has led to growing interest in social semiotic multimodality in both discourse analysis (e.g., Jewitt, 2009; Dreyfus et al., 2011; O'Halloran, 2004) and educational research (e.g., De Silva & Feez, 2018; Jewitt, 2008; Jewitt & Kress, 2003; Unsworth et al., 2019). This should not come as a surprise. The social semiotic view on language had already given way to such an approach, foreshadowing changes in research as if it had been waiting for developments in digital media to further underline its significance:

We can define text, in the simplest way perhaps, by saying that it is language that is functional. By functional, we simply mean language that is doing some job in some context [...] So any instance of living language that is playing some part in a context of written, or indeed in any other medium of expression that we like to think of. (Halliday & Hasan, 1985, p. 10)

A literacy pedagogy informed by this view acknowledges that meaning-making is based as much on language as on other semiotic systems. However, language is a powerful educational tool in multimodal teaching, helping learners and teachers enter dialogues and write about multimodal texts and experiences.

The specific term multimodal literacy provides us with a framework which approaches literacy through multiple modes of meaning-making. One of its simplest definitions is "the ability to interpret linguistic, visual and audio resources as they combine in traditional and new media"

(O'Halloran et al., 2017, p. 18). A more detailed definition is given by van Leeuwen (2017, p. 5), who points out the importance of knowledge of semiotic modes and communicative contexts apart from the ability to combine different modes creatively. Such needs require the development of multimodal literacy at all levels of education, as it has been proposed by extensive research in multimodal education (e.g., De Silva & Feez, 2018; Jewitt, 2008; Unsworth, 2008).

Within the sociocultural aspects of literacy development, in Vygotskian theory, literacy is seen as a mediational tool for the development of higher mental functions. Kozulin (2003, pp. 24-26) warns educators about a problem in connection with literacy skills. When they are taught as narrow technical skills of decoding, memorizing and reproducing texts, they become separate technical skills, devoid of wider cognitive importance. As noted above, another aspect of literacy is viewing it through disciplinary knowledge in a certain field. These shared meanings are clearly represented in the translations of *literacy* in different languages. For example, in the Hungarian term *műveltség* the inclusion of disciplinary education is indicated.

In a wider use of the term, UNESCO (2017) has provided several definitions of literacy – in 1958, 1978 and 2005 – well indicating the changing nature of the concept through the ages. Most importantly, within the UNESCO approach to literacy, the understanding of the concept is closely related to the definition of text, an important aspect for language studies. In a brief definition, UNESCO approaches literacy as "communication involving text" (UNESCO, 2017, p. 14), and by *text* they mean a combination of modes, such as image and symbol, manuscript, print and electronic media. In this sense, the UNESCO definition does not exactly distinguish between modes (e.g., images and written text) and media (print or electronic media), which would be necessary for a clearer understanding of the multimodal nature of communication and meaning-making. However, the UNESCO views literacy as communication with others and oneself, as well as its inclusion of both verbal and non-verbal modes resonate well with a social semiotic multimodal approach to literacy. More precisely, the UNESCO definition of the concept indicates the necessary skills and attitudes individuals should possess to become literate. This definition also integrates the aspect of continuous learning and the social function of literacy:

Literacy is the ability to identify, understand, interpret, create, communicate and compute, using printed and written materials associated with various contexts. Literacy involves a continuum of learning in enabling individuals to achieve his or her goals,

develop his or her knowledge and potential, and participate fully in community and wider society. (UNESCO, 2005, p. 21)

In other guidelines, such as in PISA terminology, *competence* and *literacy* were "often used interchangeably, indicating that in the PISA interpretation, competence points to the application dimension as identical with applicable, socially valid and valuable knowledge" (Csapó, 2010, p. 23). However, the basic definition of reading literacy in the PISA 2018 Reading Framework (OECD, 2018) resonates with the one offered by UNESCO (2005a):

Reading literacy is understanding, using, evaluating, reflecting on and engaging with texts in order to achieve one's goals, to develop one's knowledge and potential and to participate in society. (p. 28)

What is most relevant in the context of multimodal literacy is that the PISA publication on reading literacy (OECD, 2019) points out the significance of the change in how people read since 2009, focusing on how reading now involves both the printed page and electronic formats. The publication also highlights the wider implication of this change, especially for critical literacy, meaning the ability of discerning between "fact and opinion, and navigate through different sources of text in order to construct meaning" (OECD, 2019, p. 2). This implication leads to the question of how we define text and how electronic media have impacted the modalities used in texts we interact with on an everyday basis. The PISA Reading Framework has gone through continuous modifications (for a detailed overview see OECD, 2019), and now it approaches text as

The phrase "texts" is meant to include all language as used in its graphic form: handwritten, printed or screen-based. In this definition, we exclude as texts purely aural language artefacts such as voice recordings, film, TV, animated visuals and pictures without words. Texts do include visual displays such as diagrams, pictures, maps, tables, graphs and comic strips, which include some written language (for example, captions). These visual texts can exist either independently or they can be embedded within larger texts.

This definition of *text* is a multimodal one, although in its reading literacy assessment PISA "does not focus on non-text formatted objects in their own right, but any such objects may, in principle, appear in PISA as part of a (verbal) text (OECD, 2019, p. 40). This is how the PISA definition might inform but cannot substitute a definition of multimodal literacy. In this

context, it is also important to note that the PISA 2018 Reading Framework focuses mostly on the appearance of digital texts in our everyday communication, considering mostly the media individuals use and less the modes they rely on in these digital media environments.

In the PISA 2018 Reading Framework (OECD, 2019) the relationship between literacy and knowledge is twofold. On the one hand, reading literacy helps individuals to "achieve one's goals, to develop one's knowledge and potential and to participate in society" (p. 11). On the other hand, literacy also includes a wide range of "cognitive and linguistic competencies, from basic decoding to knowledge of words, grammar and larger linguistic and textual structures for comprehension, as well as the integration of meaning with one's knowledge about the world" (p. 11). The construct also includes metacognitive competencies: the awareness of and ability to use a variety of appropriate strategies when processing texts" (p.11). Furthermore, in the PISA 2018 Reading Framework (OECD, 2019) the term is used to refer to an individual's knowledge of a subject or field, and at the same time it is "closely associated with an individual's ability to learn, use and communicate written and printed information" (p. 12). Apart from understanding literacy as both a set of skills and knowledge, another important change has happened in the concept of literacy as highlighted in the OECD PISA Global Competence Framework (OECD, 2018). According to this definition,

global competence is a multidimensional capacity. Globally competent individuals can examine local, global and intercultural issues, understand and appreciate different perspectives and world views, interact successfully and respectfully with others, and take responsible action toward sustainability and collective well-being. (p. 4)

This shift of focus resembles the shift that happened in approaching competence from a sociocultural perspective, and not solely as an individual transformation.

We can clearly notice that similarly to the case of competence, the construct of literacy has become heavily overloaded with a wide range of concepts in various disciplines and institutions, leaving the reader, who is often a teacher-researcher, probably doubting what exactly constitutes literacy and how it can be operationalized in the classroom. The most common recurring aspect of literacy concerns the abilities which help individuals with accessing information and making sense of it by relating it to background knowledge and social context. Having reviewed different aspects of what literacy includes, my working definition in this thesis relies on the UNESCO 2005 definition and Hasan's (1996) views on the term. In this sense, literacy is a dynamic, social and developmental process, which can be developed

through a set of skills and through building disciplinary knowledge in a certain field.

4.3. Multimodal view of communicative competence

In order to research and develop multimodal literacy in an English as a foreign language academic context, it is necessary to see how the construct is connected to the construct of communicative competence (CC). In what follows, I will first overview the relevant aspects of CC, and then explain why the construct of multimodal communicative competence (MMCC) was introduced and how it is related to my working construct, multimodal literacy.

4.3.1 Communicative competence

Like the concept of literacy, the notion of communicative competence has changed over the decades since the concepts of competence and performance were introduced by Chomsky (1965): competence as intrinsic linguistic and grammatical knowledge which is realized through linguistic performance. Since the 1960s this structure has been challenged and remodeled several times, with Hymes's (1972) introduction of sociolinguistic knowledge as the greatest shift in our thinking about communicative competence. In response to Chomsky's (1965) notion of linguistic competence, Hymes (1972) introduced the broader and more elaborate concept of communicative competence, which includes both knowledge of grammar and contextual/sociolinguistic knowledge of the rules of language use in context, and not only an inherent grammatical competence. This is how he brought the sociolinguistic perspective into discussions of Chomsky's view. In the long discourse of what constitutes communicative competence, it was Widdowson (1983) who distinguished competence and capacity. In his definition, communicative competence is the knowledge of linguistic and sociolinguistic conventions. The addition of the notion of capacity referred to the ability to use knowledge as means of creating meaning in a language, and thus it was not a component of competence. This capacity rather acts as a force for the realization of what Halliday (1979) called "meaning potential" (Widdowson, 1983, p. 23).

The concept was studied within second language teaching by Canale and Swain (1980) and Canale (1983). In their view, communicative competence is a synthesis of an underlying system of knowledge and skill needed for communication, and the knowledge refers to knowledge about language and about other aspects of language use. Bagaric and Djigunovic (2007) summarize different definitions of the concept and explain the three types of related

knowledge: "knowledge of underlying grammatical principles, knowledge of how to use language in a social context in order to fulfil communicative functions and knowledge of how to combine utterances and communicative functions with respect to discourse principles" (p. 95). In this view, the concept of skill refers to how an individual can use the knowledge in actual communication. In response to these models, Bachman and Palmer (1996) offered another version of the concept, and currently the definition provided by the Common European Framework of Reference (CEFR, 2020) is most widely used today.

The CEFR view of competence is the most elaborated definition, specifically termed as *communicative language competences*. CEFR Companion Volume (2020) explains that the concept draws on applied linguistics, applied psychology and sociopolitical approaches. The CEFR definition justly explains that although the different models of communicative competence have changed since the 1980s, in general they share four main aspects: strategic competence; linguistic competence; pragmatic competence (comprising both discourse and functional/actional competence) and sociocultural competence (including sociolinguistic competence). These three aspects are always "intertwined in any language use; they are not separate 'components' and cannot be isolated from each other" (CEFR, 2020, p. 129). The comparison of different models of communicative competence is presented in Table 7 (see next page).

Table 4.7

Hymes, 1972	Canale & Swain, 1980; Canale, 1983	Bachman and Palmer, 1996	CEFR, 2020
Grammatical competence	Grammatical competence	Language knowledge (Organizational knowledge)	Linguistic competence (lexical, phonological, syntactical knowledge and skills)
Social rules of use	Sociolinguistic competence	Pragmatic knowledge (Functional knowledge; Sociolinguistic knowledge)	Sociolinguistic competence (sociocultural conditions of language use)
Ability to use language Possibility Feasibility Appropriateness Performance	Discourse competence Strategic competence	Strategic competence	Pragmatic competence (functional use of linguistic resources, discourse, cohesion, coherence, text types)

Models of Communicative Competence

When Hymes (1972) reconceptualized and expanded Chomsky's (1965) understanding of competence and performance by focusing on the social rules of language use, he made it inevitable for other linguists to include sociolinguistic competence in their various CC models. This paradigm shift, as highlighted by Leung (2005, p. 276), was made possible by the works of Austin (1962), Halliday (1973, 1975), and Halliday, McIntosh and Streuens (1964), who "had paved the way for" it in language studies and language teaching. In her reflection on the development of CC, Kramsch (2006) refers to this shift as a communicative and social revolution (p. 249). This is how communicative language teaching (CLT) was introduced in the 1980s, when "rather than obedience to the grammatical law or to the drillmaster, the ideal of CLT favoured a democratic spirit of dialogue and interaction" (p. 249). Kramsch (2006) turns to critique CLT by saying the "CC was reduced to its spoken modality" and in foreign language education, CLT was "under pressure to show evidence of efficiency and accountability" and it "diverged from the original pursuit of social justice through communicative competence, as envisaged by Hymes, Breen and Candlin, and others in the 1970s, and is being put to the service of instrumental goals. But communication in a global age requires competencies other than mere efficiency" (p. 250). Looking back at the roots of CC in Hymes's model, the various CC models and the critical reflection on CC by Kramsch (2006)

underlines the significance of the social aspect in the construct and its implications for language teaching.

4.3.2 Multimodal communicative competence

The overview of communicative competence in the L2 context took a multimodal turn in the early 2000s, when our understanding of the text – already introduced in the literacy definitions offered by UNESCO and the PISA Reading Literacy Framework – revealed that linguistic competence alone is not sufficient for language learners to become efficient communicators in the L2. The changes of our everyday use of a variety of texts (both print and digital) with a variety of modalities (e.g., audio, written and spoken text, static and moving images) now demand changes in our understanding of necessary competencies for both L1 and L2 learners. Informed by research carried out on multiliteracies (Cope & Kalantzis, 2000; The New London Group, 1996) and multimodal literacy, Royce (2007) examined the construct of communicative competence from the perspective of multimodal literacy research. His work resulted in the expansion of the concept of communicative competence through the addition of multimodal communicative competence in the context of L2 development, drawing on the SFL model of language and meaning-making. Royce (2007) argued for "an extension of communicative competence beyond its traditional (and narrow) linguistic view, to one which incorporates a recognition of the need to focus on multimodal literacy" (p. 362). In short, multimodal communicative competence is concerned

directly with the ways that the two modes [verbal and visual] interact semantically on the page or screen, the skills and awareness that students and teachers need to be able to address the fact that the two modes co-occur, that they project their meaning in concert, and that these combined meanings often realize a visual–verbal synergy which provides in many ways a richer and fuller expression of meaning than would be extant if a single mode were used. (Royce, 2007, p. 376)

This extension of CC and the recognition of the need to focus on multimodal literacy was influenced by developments in multimodal literacy in L1 contexts. It is important to underline that the concept of multimodal communicative competence is the adaptation of the concept of multiliteracy (New London Group, 1996) to second and foreign language contexts. A series of empirical investigations studied the impact of technological developments on literacy education (e.g., Cope & Kalantzis, 2000; Unsworth, 2001; Kress, 2003; Jewitt & Kress, 2003), and informed the development of social semiotic multimodal theory. This cyclical nature of

research, theory and enactment (e.g., pedagogy, discourse analysis) is typical of not only the SFL model of language but also of social semiotic multimodal literacy studies. This research strand concerned with multimodal theory was informed by Kress & van Leeuwen's (1996) still influential work and the New London Group's (1996) multiliteracies manifesto. In response to the digital and technological advancements and their impact on communication and pedagogy, the New London Group called for a multiliteracy approach to pedagogy. In other words, they proposed that students need to develop a broad set of literacy skills to be able to cope with multiple modes of meaning-making.

Royce (2007) makes three important assumptions about CC from a multimodal perspective based on the SFL view of language. In part, these observations are similar to the sociolinguistic component of communicative competence. In this understanding "multimodal communication is constructed with a view to exchanging, projecting, or sending meanings within a social context" (p. 373). Second, he proposes that "these social meaning selections are activated by the cultural context in which they are situated," reinforcing a sociocultural approach to language use and learning (p. 374). Third, he assumes that "the ways people communicate in various visual and verbal modes are the result of the choices they have made or the options they have taken up from each particular semiotic system" (p. 374). These assumptions bring no surprises in connection with CC, knowing that the linguistic paradigm shift that led Hymes (1972) to reconceptualize competence by relating it to the social rules of language use was inspired by the same sociolinguistic approach that led Halliday (1972) to create the principles of SFL and his understanding of language as a social semiotic. Relying on SFL terms, Royce (2007) describes the skills and knowledge students need to be able to make sense of and produce multimodal texts. They need to be aware of the ideational meaning (i.e., they need to know how the realization of content is related to experience), the interpersonal meaning (i.e., who the participants of the communication are and how they are related to each other), and the textual meaning (i.e., they need skills in compositional meanings to understand how the visual and verbal parts of the multimodal texts can be organized to form a coherent whole). As we can see, Royce (2007) added multimodal literacy to the construct of CC, aiming to expand it to other semiotic modes. Not only will students become aware of the several modes that affect their meaning-making, by learning about visual grammar and image-text relations, but they will also be able to verbalize the often-implicit knowledge they already have and rely on their everyday communication. Thus, language competence is supported by visual literacy, creating new perspectives in discussions and communication. By directing the students' attention to the intersemiotic relations, this process is further expanded and visual and verbal signs which interact to make meaning.

The comparisons of the SFL model of contexts and language strata in Figures 4 and 5 explain (based on Royce, 2007, see next page) the differences and similarities between linguistic and visual systems. While the contexts of culture and situation are the same in both systems, the realizations of the discourse semantics, lexicogrammar and phonology are concerned with different meanings with different meaning potentials.

In this view, the importance given to the social and cultural context fulfils the same role as sociolinguistic competence does, but in SFL and multimodality this competence is structured around the three metafunctions of language in a social context. The underlying principle in this approach remains similar to the concepts of CC: disciplinary knowledge (of multimodality), technical skills to make sense of multimodal texts and awareness of the social context in which they are embedded. The knowledge base and skills are summarized and compared in Table 8.

Table 4.8

Competences			Knowledge and skills			
Language	Sociolinguistic	Pragmatic	Verbal language	Visual grammar	Intersemiotic relations	Sociolinguistic
knowledge and skills: lexical, phonological , syntactical knowledge and skills	sociocultural conditions of language use	functional use of linguistic resources, discourse, cohesion, coherence, text types	as in language competence	line, dot, shape, composition, direction, tone, color, salience, perspective	reading path, image-text relations	sociocultural conditions of language use, social context, social power, social distance participants

Communicative Competence and Multimodal Communicative Competence

Figure 4.4

The Relationship between Contexts and Linguistics Levels (Adapted from Royce, 2007)

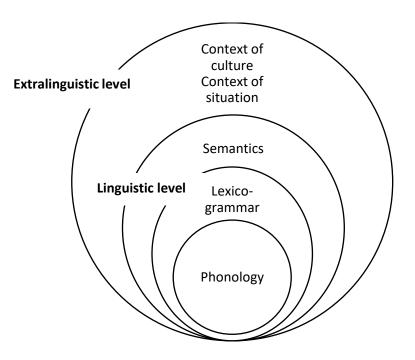
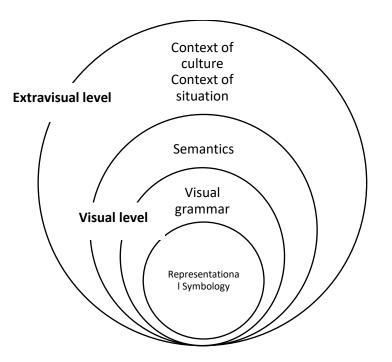


Figure 4.5

The Relationship between Contexts and Visual Levels (Adapted from Royce, 2007)



4.4 The building blocks of multimodal literacy

As the previous section explains, multimodal CC is the multimodal response to the concept of communicative competence in the context of L2 terminology and pedagogy. However, Royce (2002, 2007) did not propose a new form of literacy, his work rather described a competence in the context of communicative competence within the domain of L2 pedagogy. In doing so, he was informed by work in multimodal social semiotic studies, the New London Group's multiliteracies manifesto, and Hallidayan SFL. In this sense, it is also informed by understanding how multimodal literacy can be operationalized in the L2 classroom.

One of the simplest definitions of multimodal literacy is "the ability to interpret linguistic, visual and audio resources as they combine in traditional and new media" (O'Halloran, Tan, S. & Marissa, K.L.E., 2017, p. 18). A more detailed explanation is given by van Leeuwen (2017), who points to the importance of knowledge of semiotic modes and communicative contexts apart from the ability to combine different modes creatively:

Multimodal literacy is defined as the ability to use and combine different semiotic modes in ways that are appropriate to the given context, both in the sense of contextbound rules and conventions that may apply in the sense of the unique demands made by each specific situation. Such a literacy must be based on a knowledge of what can be done with different semiotic modes and how, and of the ways in which they can be integrated into multimodal texts, but it also, and equally importantly, requires an understanding of communicative contexts and an ability to creatively respond to the unique demands of specific situations. (p. 18)

Knowledge in multimodal literacy can be addressed in terms of contextual knowledge, disciplinary knowledge, and knowledge of language in the context of multimodality. As already introduced in Chapter 2, some of the characteristics of educational knowledge (Painter, 1999) are that it is constituted through written language, built up consciously and rapidly, and the pace of learning is at the discretion of the instructor. It should also be systematically presented, logically sequenced within a topic, and the disciplinary boundaries may be maintained (p. 71). However, in any classroom or everyday communicative action, other modes of mediation are also activated, and this aspect of multimodal meaning-making calls for the addition of knowledge of modes and their meaning potentials in different contexts. An interesting question for investigations in multimodal literacy is the amount of knowledge that

can be negotiated and transferred through written and spoken text and other modes of meaningmaking, such as images, gestures, paralanguage, sounds and moving images.

Within the context of higher education, one might argue for the significance of written text in this knowledge-building process in line with Coffin and Donohue (2014), who point out that "the decontextualized meanings that we see as characterizing academic activity have been, and continue to be, constructed largely through the medium of written text" (p. 5). Regarding multimodal literacy development, a legitimate question is how significant the role of written text is, given that pedagogical interaction is also made through speech and a wide range of visual and audio resources. This thesis aims to investigate the role of written language and other semiotic resources in multimodal literacy development with the assumption that both spoken and written language are significant knowledge-building resources.

In the L2 classroom, there is a strong need to define the language areas and concepts necessary for learning about multimodality, and the different aspects of social semiotic multimodality discussed in Chapter 3 can guide in the crucial knowledge areas that need to be present in multimodal literacy development. Namely, knowledge about the meaning potential of visual images, of visual grammar through metafunctional analysis and of image-text relations contribute to multimodal literacy. Apart from these aspects, contextual awareness in the meaning-making process also contributes to this knowledge-building. Research on multimodal pedagogy and the related skills to be developed are discussed in Chapter 6.

4.5 Summary

This chapter overviewed the constructs of communicative competence, multimodal communicative competence and multimodal literacy with implications for L2 learning context. It has also established why the main focus of this thesis falls on multimodal literacy.

CHAPTER 5: Seeing knowledge in action: Legitimation Code Theory

"As with all knowledge, once you knew it, you couldn't imagine how it was that you hadn't known it before. Like stage magic, knowledge before you knew it took place before your very eyes, but you were looking elsewhere."

(Atwood, 2009, p. 52)

5.1 Introduction

How is it possible to make knowledge visible and reveal its manifold nature and origin? How can we get students not to look elsewhere, but right at the manifestations of knowledge in its many forms? Like the narrative voice in Atwood's novel, this chapter treats knowledge as something that can be shown and understood in a wide range of disciplines, including multimodal studies and language teaching. In this process, I turn to Legitimation Code Theory for theoretical and methodological support. This chapter introduces the conceptualization of knowledge from the perspective of Legitimation Code Theory (LCT) (Maton, 2013, 2014), a multidimensional toolkit to study educational theory and practice. LCT is a sociological framework for researching and informing educational practice, and it conceptualizes knowledge practices and their organizing principles within social fields. Based on the definition of multimodal literacy and its building blocks, it is necessary to conceptualize how the knowledge of multimodality can be integrated in educational research and advanced L2 pedagogy. However, these knowledge areas are often obscured (Maton, 2019, p. 60). In Maton's (2014) terms, this phenomenon is both an epistemological dilemma with far-reaching implications for pedagogical research and practice. In LCT, the term "knowledge-blindness" (Maton, 2014, p. 7) is used to describe this situation, and it highlights that apart from focusing on whose knowledge is being learned, there is also the need to define "what is being learned and how it shapes these processes (of learning) and power relations" (p. 7). Maton (2019) explains that knowledge is often approached through psychological concepts with a focus on how it is construed as mental processes, understanding knowledge as ways of knowing. Such research focuses on the nature of learning. Sociological approaches to knowledge are mostly concerned with power relations among knowers. There is some concern that in teaching and learning knowledge-blindness might lead to a binary view of pedagogies such as traditional and constructivist, and in educational policy knowledge might be viewed as generic skills (for example "critical thinking") or interchangeable packets of information. In order to grasp what knowledge areas need to be integrated in multimodal literacy development, and how these can be operationalized through classroom interactions, I turn to two specialized dimensions of the LCT framework: Specialization and Semantics. In what follows, I will overview the basic concepts of LCT and show the relevance of the Specialization and Semantics dimensions for literacy and pedagogical research.

5.2 Overview of LCT

The idea that different kinds of knowledge are woven together in academic discourse has interested in linguistic and educational research for decades since Bernstein and Halliday began collaborating in the 1960s (Martin, Maton & Doran, 2020, p. 10). From a sociological perspective, LCT investigates the role of knowledge in social practices, and it extends Bernstein's code theory (e.g., 1971, 1977, 1990) and Bourdieu's field theory (e.g., 1996) (for a detailed account, please see Maton 2014, Chapter 2). Instead of simply showing the presence or absence of knowledge-building, LCT focuses on its basis by conceptualizing the organizing principles underlying knowledge practices or ways of knowing (Martin, Maton & Doran, 2020). This type of analysis reveals the values, dispositions and norms that shape different practices in academic fields under the visible surface. However, LCT does not see fields in binary oppositions of common-sense or educational knowledge. Rather, it takes a relational perspective on the sets of practices in different fields. LCT explores practices in terms of their organizing principles or the 'rules of the game' (Chen, Maton & Bennett, 2011, p. 146) shaping different fields of social life, for example, education. By making valued and legitimate knowledge visible, LCT advances social justice: it enables teachers and students to examine educational practices which contribute to building knowledge over the time of lessons and courses.

The framework of LCT builds on the work of Basil Bernstein (e.g., 1977, 1990, 2000) and Pierre Bourdieu (e.g., 1991) concerning the processes of cultural transmission and conceptualizing knowledge and knowledge practices. It aims to make the underlying principles of legitimation visible within knowledge practices and can help researchers and educators investigate the values and practices that shape disciplinary and social discourses. Specialization and Semantics are two of the three elaborated sets of concepts or dimensions of LCT. The other two dimensions explore the different organizing principles underlying practices, dispositions and contexts as a species of legitimation codes: Specialization and Autonomy as presented in Table 9.

Table 5.9

Four Dimensions of Legitimation Code Theory

Dimension	Referent relations	Concept
Specialization	meaning	semantic gravity,
		semantic density
Semantics	social-symbolic	epistemic relations,
		social relations
Autonomy	external	positional autonomy, relational
		autonomy

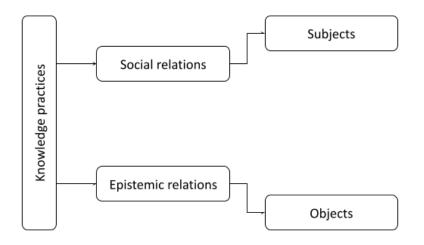
5.3 Specialization dimension

Within the Specialization dimension, LCT conceptualizes ways of knowing in different disciplines and contexts by observing the roles of both specialized knowledge and social relations within them. One of the aims of LCT is to model how progress and knowledge building is possible within horizontal knowledge structures such as the arts and humanities. The concept of "horizontal" and "hierarchical" knowledge structures was introduced by Bernstein (1999) in his work on discourse, knowledge structures and fields. As Maton (2010) explains, a key distinction between the two structures is that hierarchical structures are "explicit, coherent, systematically principled and hierarchical organizations of knowledge which develop through the integration and subsumption of knowledge" (p. 154); and they are mostly present in the natural sciences such as math and physics. In contrast, in the arts and humanities, a key feature of discussions is experience, and these knowledge structures are a series of segmented, strongly bounded approaches. Differences between the strengths of the knowledge structures "grammar", i.e., "there capacity for generating unambiguous empirical referents" (Maton, 2010, p. 155) is another important point to understand different knowledge structures. However, this is not going to show the whole picture when discussing knowledgebuilding in the arts and humanities. In order to facilitate learning in horizontal knowledge structures such as the arts and humanities (Bernstein, 1999; Maton, 2014), it is necessary to see their knowers and understand their ways of knowing in relation to theorizing knowledge in education, which becomes the key to understand progress and knowledge building in the arts and humanities.

The idea that apart from *knowledge practices* there are also *knower practices* is also addressed in the LCT dimension of Specialization (Maton, 2000, 2007, 2014), which develops Bernstein's (1999) work on knowledge structures and conceptualizes knowledge practices in terms of knowledge and knowers. As Maton (2014) states, "there are always knowledges and there are always knowers" (p. 96), and the sources of knowledge claims made by actors within a field can be analyzed based on what they are about (epistemic relations) and who makes them (social relations). These two aspects of knowledge claims are presented in Figure 6.

Figure 5.6

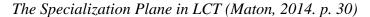
Epistemic and Social Relations in LCT

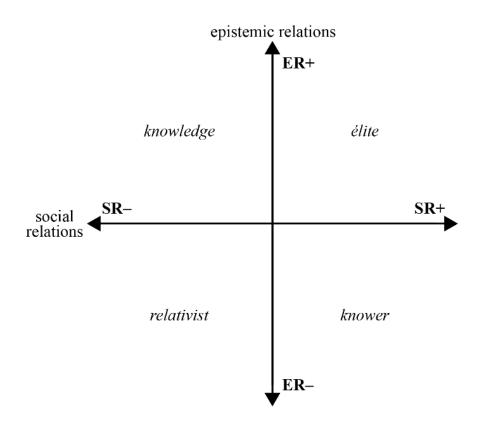


Characterizing knowledge claims within a certain intellectual field or education/social event gives insights about the epistemic relations (ER) and social relations (SR) to knowledge, and these relations are conceived as continuums of strengths from stronger (+) to weaker (–), but not as binary oppositions. For instance, when exhibition visitors focus on specialized knowledge and procedures such as the aspects of art historical concepts or exhibition design, they emphasize strong epistemic relations (ER+) in their claims, highlighting *knowledge*. When they give a detailed description of a visit based on their preferences, feelings, dispositions, personal opinions and experiences, they focus on their own qualities as *knowers*. They are equally important components of knowledge-building.

Each of these relations are more or less emphasized as the basis of a given practice, giving rise to four principal specialization codes of legitimation (Maton, 2014). In combination (ER+/–, SR+/–), these create four principal modalities, or legitimation codes of specialization, summarized in the Cartesian plane in Figure 7: the knowledge code, the élite code, the knower code and the relativist code. In short, LCT Specialization offers a framework to analyze and conceptualize the underlying attitudes and orientations to knowledge so that they can become objects of study. This way, in Bordieau's (1996) terms, we can see the unwritten *rules of the game* and inform educational research and practice.

Figure 5.7





In very simple terms, as summarized by Maton (2018), *knowledge codes* emphasize what you know, *knower codes* emphasize who you are, *élite codes* emphasize both specialized knowledge and the right kind of knower, and *relativist codes* are a kind of anything goes situation. For instance, when a student visits an exhibition, his or her social background and

previous experiences in museums with teachers or family members (knower code) determine how they behave and learn in that context. Within the constructivist approach of learning in the museum, the understanding of the experiences that students bring with them is essential for both teachers and museum educators. By looking at the nature of students' ways of knowing, we can both honor and predict how they engage with an exhibition to construct knowledge based on previous and current experiences combined.

A more detailed description is summarized in Table 10 below. Apart from providing an overview of the basis of legitimacy and allowing researchers to compare different educational settings, these specialization codes also inform the final stage of data analysis.

Table 5.10

Specialization code	Component relations & relative strengths	Basis of legitimacy and/or achievement comprises:
Knowledge code	ER+, SR–	An emphasis on specialized knowledge or procedures. Dispositions or attributes of actors are downplayed.
Knower code	ER-, SR+	An emphasis on the dispositions or attributes of actors. Specialized knowledge or skills are deemphasized.
Elite code	ER+, SR+	An emphasis on both specialized knowledge or procedures and the dispositions or attributes of actors.
Relativist code	ER-, SR–	Neither an emphasis on specialized knowledge or procedures nor an emphasis on the dispositions or attributes of actors.

Legitimation Codes of Specialization (Based on Maton, 2007; 2014)

Zooming in on the knower code, the characterization of social relations can provide further insights into the students' learning experiences, as explained by the concept of *gazes* (Maton, 2014) in LCT research. The following section will focus on them.

5.3.1 Gazes

The characterization of social relations helps us define knowledge claims within the knower code, by focusing on different ways of knowing and kinds of knowers. Maton (2016) defines four modalities or gazes, summarized below by Martin (2016, p. 198):

• *social gazes* are demonstrated by people who belong to a specific category, for example a social group;

- *cultivated gazes* are demonstrated by those who attain the legitimate dispositions through interaction with a 'significant other', such as the guidance of a master or immersion in a canon of artworks;
- *born gazes* are demonstrated by those who both belong to the right category and have the right dispositions;
- *trained gazes* are characterized by neither category nor dispositions, they emphasize specialized knowledge.

Based on this categorization, movement and change within the knower code is possible through cultivation and training. For example, in literary studies, by sharing valued texts and analyzing them in class, teachers can model the cultivated gaze of knowers in the classroom. By training students in specialized procedures of analysis and creative production, we can reveal how successful artists, writers, teachers and thinkers have become legitimate knowers within their field of study, strengthening epistemic relations.

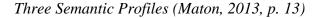
5.4 LCT Semantics

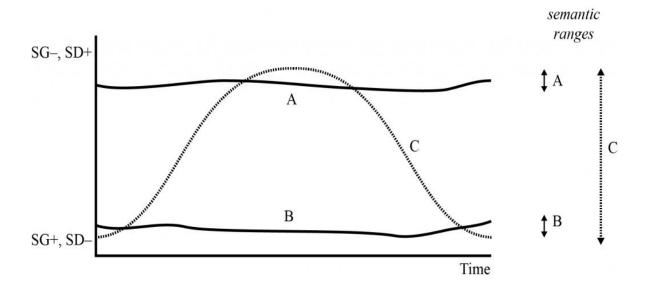
While LCT Specialization addresses the principles that structure legitimized practices in educational contexts, LCT Semantics both theorizes and makes visible the means by which such practices are enacted in different contexts, for example cultural studies, visual arts, pedagogy, engineering, jazz or dance. This dimension views social fields of practice as *semantic structures* whose organizing principles are conceptualized as *semantic codes* that comprise *semantic gravity* (SG, focusing on context-dependence) and *semantic density* (SD, focusing on complexity) (Maton, 2020, p. 62). The two can be analyzed either together or separately. The dimension of Semantics explores context-dependence and complexity of practices, dispositions and contexts. In this thesis, the concept of semantic gravity is enacted to explore how different forms of knowledge appear in the students' written assignments. These shifts between different knowledge practices can be revealed through *semantic waves*, which can inform knowledge-building practices within the larger text time of a whole course or a shorter text such a written assignment. Understanding how knowledge becomes accessible in language can be approached through *semantic gravity* (SG).

Semantic gravity reveals the degree to which meaning relates its context, and it is always relational. More specifically, context-dependency is described in terms of stronger and weaker semantic gravity, always along a continuum of strengths, and not in terms of dichotomous

characterizations such as concrete or abstract knowledge. In Maton's (2013) words, semantic gravity is construed as a continuum of strengths with theoretically infinite capacity for gradation and variation (p. 110). Stronger semantic gravity indicates more context-dependency, weaker semantic gravity indicates less context-dependency. Put simply, stronger semantic gravity is associated with more manifest experiences, for example the description of an event or the close analysis of a task, and weaker gravity indicates less focus on these experiences, moving towards generalized and abstract ideas. In this sense, semantic gravity analyzes changes over time: "moving from the local particulars of a specific case towards generalizations" (Maton, 2020, p 63). These movements result in shifts in semantic gravity, which are profiled both horizontally and vertically as shown in Figure 8. Horizontally, it describes changes over text time. Vertically, it presents the strengths of semantic gravity (SG) from stronger to weaker context-dependency. Semantic gravity is generally examined together with semantic density (SD), a concept that describes how meanings are condensed and interrelated within knowledge practices.

Figure 5.8





The *semantic range* of the text is constituted in these two directions over time. In previous studies presenting analyses of semantic gravity, three typical semantic profiles have been described as seen in Figure 8. The high semantic flatline, Profile A, represents relative context-independent practices, for example theoretical discussions. The low semantic flatline, Profile

B, represents practices which remain constrained in their own context, for example anecdotes. The semantic wave, which is depicted in Profile C, represents semantic shifts indicating movements within the context-dependency of the text, for example a teacher's explanation of the concept of salience in images through visual examples.

Although semantic waves within texts, lessons, courses and curricula may take many forms (Maton, 2020, p. 82), their waving (i.e., changes in the strength of semantic gravity) models how different practices are represented and contribute to building knowledge over time. The infinite possibility of shifts between higher and lower semantic profiles also illustrates how knowledge is built up gradually, and how these movements happen step by step. Long jumps between practices might leave students and readers confused, missing essential steps in the lessons or texts. The waves can be used to visualize these strategies, guide lesson planning and build arguments and reflection both in speaking and writing as they weave different types of knowledge and ways of knowing together.

Approaching educational goals only from a theoretical perspective creates a high semantic flatline that would ignore the opportunities of the enactment and recontextualization of specialized knowledge in classroom or exhibition contexts. This kind of 'Icarus effect' (Maton, 2013, p. 19) would be counterproductive, especially within a course designed for undergraduates and pre-service teachers, who are at the beginning of their teaching practice. In this respect, knowledge-building needs to be examined with Bernstein's (2000) "recontextualizing principles" in mind. As Rose (2020) describes pedagogic metalanguage, he argues for the need to select and reorder knowledge and values for classroom discourse. For this reason, students need a way to observe semantic shifts between different knowledge practices. The idea that different kinds of knowledge are woven together in academic discourse guided the pedagogical work during my research. Based on Bernstein (e.g., 1975), Painter (1999), as well as Macken-Horarik (1996), summarized the differences between commonsense and educational knowledge, highlighting their main characteristics (p. 71) as discussed earlier in Chapter 2. In this respect, the specialization in multimodal social semiotic analysis studied during my research clearly represents complex educational knowledge.

This thesis draws on the concept of semantic gravity to explore how different forms of knowledge appear in the students' written assignments. The shifts between different knowledge practices are analyzed and made visible through *semantic waves*, which inform knowledge-

building practices within the larger text time of a whole course or a shorter text time of a writing assignment. The analysis of semantic waves is expected to indicate how students rely on their own experiences in the context of academic studies. Research enacting semantic waves has already informed academic writing, for example Clarence (2017) used semantic waves to analyze peer writing tutorials, and Kirk (2018) used them to analyze EAP curriculum design. Other LCT research studies have focused on semantic gravity in the context of ethnographic research (Hood, 2016), physics assessment (Georgiou, 2016), the integration of engineering knowledge (Wolff & Luckett, 2013), and knowledge-building in vocational curricula (Shay & Steyn, 2016). These studies point to the crucial role of understanding semantic waves in knowledge-building within educational contexts.

5.5 LCT in educational research

A considerable amount of research enacting the Specialization and Semantics dimensions of LCT has been done since the early 2000s. LCT theory and research have developed in symbiosis: practice informing theoretical developments and vice versa. Since the international LCT community regularly meets and attends seminars as the flow of information from different disciplinary areas can be empowering for researchers with easy access to the processes and findings of others. In this section, I will give a short overview of the empirical research that has been carried out especially in English language teaching and higher education.

5.5.1 Semantics dimension

A growing number of studies focus on the bases of achievement in education by analyzing student profiles of student assessments. These studies rely on semantic waves and semantic profiling to establish the kind of knowledge practices that are rewarded in different subject areas. In the context of secondary school English, Maton (2014) analyzed students' essays prepared for the Higher School Certificate in New South Wales, Australia. He found that low-achieving essays show a low flatline, while the high-achieving essays exhibit a series of waves that weave together different forms of knowledge. In higher education, Szenes et al. (2015, 2021) analyzed critical reflection assignments written by Business and Social Works students using semantic waves to understand the different stages of their texts. Although the semantic profiles can differ between subject areas, the common finding was that semantic waves that weave together different forms of knowledge are valued. This kind of waving and weaving of knowledge in student assignments was found to be valuable in studies of wide-ranging

disciplinary fields, for example in engineering (Wolff & Luckett, 2013), English (Christie, 2016), design (Shay & Steyn, 2016), history (Martin et al. 2010; Matruglio et al. 2013), marketing (Arbee, Hugo & Thomson, 2014) and physics (Georgiou, 2016).

Apart from assessment, semantic profiling has been a valuable research approach in classroom practice. These research studies analyze how classroom discourse moves between abstract/specialized and concrete/simpler meanings. For example, semantic profiles can be used to trace how teachers unpack and repack difficult concepts for students during lessons. It is important to highlight that there is not only one ideal form of semantic wave in classroom practice. For example, in the science classroom, Martin (2013) found examples of teachers introducing complex concepts which are then defined, discussed in simple language (unpacking), and then linked back to a complex concept (repacking). Research studies also report on how the teaching of semantic waves to students at all levels of education can help their learning experiences. For example, in history (Macnaught et al., 2013), chemistry (Blackie, 2014), and biology (Mouton & Archer, 2019), reflective writing in teacher education (Macnaught, 2021), teacher education (Meidell Sigsgaard, 2021).

In a larger research study, Kirk (2018) enacted both the Specialization and Semantics dimensions in his doctoral research on EAP curriculum and pedagogy. The LCT Semantics analysis revealed a local curriculum characterized by a relatively wide semantic range. LCT Specialization analysis revealed a programme characterized by a stronger orientation to knowledge practices than to knower practices - i.e., an emphasis on understanding particular concepts and developing particular analytical skills, what Maton (2014) calls a *trained gaze*.

5.5.2 Specialization dimension

Other educational research drawing on the Specialization dimension of LCT focused on how the four legitimation codes appeared in educational practice. LCT Specialization research might reveal the reasons for student achievement, and the success and struggles in classroom discourse. These experiences are often described by the terms *code clash* (e.g., knowledgecode student expectations meet knower-code teaching practice) and *code match* (when the two participant groups fall within the same code). For instance, Chen (2010) studied the educational dispositions of Chinese students in an Australian university environment and found a code clash to be a reason for struggle. Maton and Howard (2016) studied how educational technology was successfully integrated into subject areas that matched the school policy's knower-code intentions but was less successful in subjects characterized by other specialization codes.

5.6 LCT and SFL in the research project

LCT research, enacting all dimensions of the framework, keeps growing and informing teachers, curriculum designers and decision makers about successful educational practice at all levels of schooling. The fact that both LCT and SFL approaches to knowledge and academic discourse have been informed by Bernstein's (e.g., 2000) characterization of knowledge in terms of common-sense (everyday) and uncommon sense (educational) knowledge makes them suitable for research studies which look at both language development and educational design. In the context of this research study, LCT is brought together with SFL to examine how students can access academic knowledge and what educational practices work successfully in multimodal literacy development. However, the two theories offer different aspects on how students represent experiences, insights and knowledge in academic texts. LCT gives insights to how knowledge is organized and how classroom practices can support literacy development.

CHAPTER 6: Pedagogical approaches to multimodal literacy development

"guidance through interaction in the context of shared experience" (Martin, 1999, p. 126)

6.1 Introduction

This chapter gives an overview of pedagogical approaches to multimodality in the context of advanced L2 development in higher education through four main topics. First, I will discuss explicit practices and research studies about multimodal literacy informed by social semiotics and systemic functional linguistics. Then, zooming in on multimodal pedagogy in L2 contexts, I offer some insights into the relationship between multimodality and second language development. Informed by these studies, I will highlight the multimodal skills suggested by previous research, including views on multimodal reading, viewing and production skills. Apart from explicit multimodal pedagogical practices, curriculum, course and lesson planning are also informed by task-based language teaching (e.g., Long ,2014, 2016; Rose & Martin, 2012) and text-based syllabus design (Feez, 1998), therefore, I will summarize the essential areas of these two valuable approaches.

As discussed in Chapter 2, writing is one of the most valued forms of knowledge-building and assessment in higher education. Although written text is only one type of semiotic mode in multimodal pedagogy, it has a central role in both L2 and higher education contexts. This section will provide the major definitions of genre in language education, and introduce the framework of SFL-informed genre theory and its relevance for the research design. I will also introduce an important scaffolding pedagogy called the Teaching Learning Cycle (e.g., Rothery, 1994; Rose & Martin, 2012), a pedagogical model based on SFL-informed genre-based pedagogy.

The integration of visual art forms in classroom work also contributes to multimodal literacy development. For this reason, the chapter highlights some approaches to visual arts (painting, photography, graphic design, film, book design) which can be effective for language and literacy development. As part of this section, I will overview the benefits of museum visits and museum learning opportunities as an informal extension to the formal classroom-based environment for multimodal literacy development.

6.2 Multimodal pedagogical practices

One might argue that classrooms have been multimodal since antiquity with teaching materials integrating images, sounds, gestures and movement (e.g., Gaudin, 2019), but with a different kind of awareness from the one we have of multimodal resources today. However, educational practices (including second language education) have tended to focus on written and spoken modes without fully reflecting on the potential of other semiotic resources in meaning-making. The main objective of teaching was the development of students' language skills such as academic writing or rhetoric. Rapid changes arrived with shifts in our communication during the 1990s, which are labeled the *pictorial turn* (Mitchell, 1995) or *textual shift* (Walsh, 2006).

Most of the research on multimodal discourse grew simultaneously with literacy education research. The two most influential publications with multimodal literacy studies were published in the same year: *Reading Images* by Kress and van Leeuwen (1996) and "A Pedagogy of Multiliteracies: Designing Social Features" by the New London Group (1996). Since then, we have seen exponential interest in and awareness of multimodal resources in educational research and pedagogical practice. The appearance of visual resources, electronic texts and digital devices in everyday communication affected pedagogical practices, demanding a pedagogical shift that has occurred since the 1990s. As Walsh (2009) points out, it needs to be examined "how new modes of communication can be integral to classroom communication," and despite the acknowledgement of the changed paradigm educators are still a long way from understanding how the changes can be realized pedagogically (pp. 2-3).

In response to the paradigm shift, several studies have investigated multimodal texts and interaction in educational contexts. Kress, Jewitt, Ogborn and Tsatsarelis (2001) examined multimodal resources and environments in science classrooms, and Jewitt (2002) carried out research in English classrooms. The multimodal aspects of assessment have also been studied, for example by Bearne (2003) examined multimodal texts production and literacy assessment, Karatza (2017) analyzed multimodal texts and tasks for reading comprehension exams. Moreover, several studies focus on the necessary multimodal skills for multimodal literacy and different types of multimodal reading skills (Kress, 2010; Walsh, 2006, 2009; Unsworth, 2003). Studies on multimodal texts have influenced research on content-based instruction in K–12 contexts (e.g., Bunch & Willett, 2013; Lin, 2012), on academic language skills (e.g., Derewianka & Coffin, 2008; Prior, 2013; Unsworth, 2014), and on the disciplinary texts of higher education (e.g., Molle & Prior, 2008; Tribble & Wingate, 2013).

There have also been insights into curriculum design, for example Unsworth, Thomas and Bush (2004) studied how images are used in standardized tests while Unsworth, Cope and Nicholls (2019) analyzed the relevance of large-scale literacy tests for multimodal literacy curriculum. An important finding of this research is that the 2017 PISA tests show the significant proportion of assessment items that specifically address images and image-language relations such that effectively comprehending these is necessary for correct responses to test items. 2015 PISA assessment test thus addresses image-language relations in an overall total of 73.5% cases, considerably higher than the 2011 PIRLS assessment test.

Multimodal teaching practices are also under investigation, focusing on the role of semiotic modes in classroom practice, for example paralanguage (Hood, 2011; Macnaught, 2019) and gaze (Amarund, 2018) along vast research on the visual/verbal modes in education. A summary of the main research studies can be consulted in Table 11 with examples on multimodality and second language education, which are discussed below.

Table 6.11

Author(s) / Year	Title	Focus	Findings
Multimodal p	edagogy across various d	isciplinary and L1 contexts	
Kress, Jewitt, Ogborn & Tsatsarelis (Eds.), (2001)	Multimodal teaching and learning: The rhetorics of the science classroom	Multimodal view of communication including language, image, gesture, speech, writing, models, spatial and bodily codes. All participants in communication are seen as active transformers of the meaning resources around them, and this approach opens a new window on the processes of learning.	The materiality and cultural histories of modes are significant. The relation of materiality and bodily sensory apperception is an important consideration in teaching multimodally or in the design of the multimodal ensemble. Design emphasizes the possibility of sharing information and content across different modes.
Walsh (2009)	Pedagogic Potentials of Multimodal Literacy	The changed nature of literacy within new communication contexts and explores potentials for redesigning literacy pedagogy.	Classrooms can be places where print-based texts and digital texts are read, viewed, responded to, designed and produced. Design may be a significant factor that will assist teachers in the future as they need to incorporate traditional with multimedia and digital communication.
Walsh (2010)	Multimodal literacy: What does it mean for classroom practice?	Classroom research where 16 teachers worked in teams in nine primary school classrooms to develop new ways of embedding technology for literacy learning.	Data from the nine case studies provide evidence that teachers can combine the teaching of print-based literacy with digital communications technology across a range of curriculum areas. Findings from this research confirm that literacy needs to be redefined.
Jewitt (2005)	Multimodality, 'Reading'', and ''Writing'' for the 21st Century	Changing role of writing on screen, in particular how the visual character of writing and the increasingly dominant role of image unsettle and decenter the predominance of word. Discussion of how readers of school age interpret multimodal texts.	School literacy needs to be expanded to reflect the semiotic systems that young people use.

Overview of Research on Multimodal Pedagogy

Author(s) / Year	ear		Findings		
(2006) to Academic distribute 'Literacies': first-year Problematising the African a		This paper examines how certain functions are distributed across modes in students' texts in a first-year engineering course in a South African and begins to problematize the visual/verbal distinction.	Certain functions are developed in mode- specific realizations, and can straddle both the visual and the verbal modes. Exploring the affordances of modes and modal specialization with students seems to be a vital part of a course aimed at developing academic literacion practices, particularly in the context of tertian education.		
Macnaught (2019)	Multimodal Metalanguage	Classroom interaction between teachers and students applying new developments in qualitative discourse analysis that theorize body language to examine whether instances of body language are dependent on language for meaning (paralanguage), or if they explicitly encode meaning.	Analysis of body language from an SFL perspective has shown how a specific hand shape and hand motion created meanings about conjunctive relations.		
Ngo (2019)	Teaching Multimodal Literacy: A Focus on the Comprehension and Representation of Gesture in Oral Interactions	Focus on how gesture complements meanings realized by verbal language in semi-casual oral discussions.	Discussion and illustration of the meaning potential of gesture clarify the significant meaning-making role gesture plays in oral interaction meanings made by spoken language. When teaching spoken language comprehension and composition, this very important meaning-making resource should not be omitted.		
Felipe Fajardo (2019)	ajardo Tertiary Students' teachers to evaluate students' digital		This study has shown that it is possible to integrate new literacy practices in EAP classes, which traditionally emphasize the use of the linguistic mode to express meaning. The use of an assessment tool that takes into account the multimodality of the digital composition is crucial in identifying the features of a composition that make it high- quality work.		

Author(s) / Year	Title	Focus	Findings
Blunden & Fitzgerald (2019)	Beyond the Classroom Museum Visits and Resources	A brief overview of the research into student learning in museums, and of multimodal research concerning museums, as informed by a Systemic Functional framework.	Teacher-student interactions, mediated by teacher talk, are the core of learning activities and it is through close observation and analysis of these interactions that they can be understood and explicitly modelled, taught and learnt.
Connelly (2008)	Symbolic Constructions in Global Public Visuals: A Pedagogic Framework for Critical Visual Literacy	A particular set of tools for analyzing texts can help develop in students' understanding about the constructed nature of texts. Public space texts such as billboards and advertisements, will be analyzed for they are texts that use images, symbols, signs and caption language to convey meaning.	One strategy suggested here and demonstrated through the use of a selected corpus of visuals, is to utilize a pedagogy that draws on a specific set of analytic tools. Through the employment of these tools young people can be prepared to more critically negotiate their visual worlds.
Love (2008)	Literacy Across the School Subjects: A Multimodal Approach	How can multimedia developers exploit the affordances of the electronic media in principled ways as they are designing effective learning resources for teachers of literacy? How to incorporate current and relevant content about the multimodal nature of literacy into a resource for teachers who are not themselves literacy experts?	It is necessary to adopt a view of language in its various modes, drawing on a simplified version of Systemic Functional Linguistics (Halliday, 1994) and genre theory (Martin, 1992), to offer manageable approaches for teachers to support their students in a new communicational world.
Derewianka & Coffin (2008)	Time Visuals in History Textbooks: Some Pedagogic Issues	This study explores in detail the pedagogic role of time visuals in history textbooks by offering a set of categories to capture how time is construed in different ways in school-based historical discourse. It also discusses how current use of visual resources may (or may not) facilitate students' understanding of time.	It is clear that visual-verbal time representation may construe complex meanings which integrate notions of causation and evaluation. If students are guided to understand their multilayered meanings such representations might facilitate not only understanding of time but broader understanding of history.

Author(s) / Year	Title	Focus	Findings
Jewitt & Kress, 2010	Multimodality, literacy and school English	Focus on examples that can generate analytical dimensions and questions concerning the changing relationship of image and writing in contemporary English.	Against the backdrop we have provided, literacy needs to be newly located within multimodal ensembles. The visual is no longer an illustrative adjunct to word; images are used fully in representation and are integrated in multimodal ensembles.
ELT and mu	ltimodal research		
Royce (2007)	Multimodal Communicative Competence in Second Language Contexts	Argument for an extension of communicative competence beyond its traditional (and narrow) linguistic view, to one which incorporates a recognition of the need to focus on multimodal literacy.	Teachers are becoming increasingly aware that they should be more concerned with developing students' multimodal communicative competence. Teacher education should play its part here, and TESOL graduate schools are increasingly offering courses which focus on the ways that various visual media enrich the language learning experience and work with other modes, in both ESL and EFL contexts.
Amarund (2018)	Applying Multimodal Research to the Tertiary Foreign Language Classroom Looking at Gaze	The function of gaze within a classroom curriculum genre of teacher-student in-class consultation, called the Individual Feedback Consultation, found in two Japanese tertiary EFL courses	While the procession of gaze in the conduct of the Individual Feedback Consultation genre is not as stable as that of space, for which distinct choices are made for every stage, the preceding analysis demonstrates that understanding the role of gaze is essential to understanding the semiotic nature of this genre.
Knox (2008)	Online Newspapers and TESOL Classrooms A Multimodal Perspective	Bringing the discourses of second-language (L2) teaching and learning, multimodal discourse analysis (MDA), and multiliteracies closer together. Focus on the field of L2 teaching and learning, the place multimodal understandings of language and communication have held in it, and features of online newspapers which make them relevant texts for language classrooms.	Language learners need to develop multiliteracies in their second language if they are to become effective communicators in these and similar genres.

Author(s) / Year	r(s) / Title Focus		Findings
Early, Kendrick & Potts (2015)	Multimodality: Out From the Margins of English Language Teaching (TESOL Quarterly Special Issue)	Overview of the significance of multimodal perspectives on communication to language teaching and learning, of the power of a multimodal lens to offer new insights to the language education field, and of the need for continued and sustained research at the intersection of multimodal theory and TESOL.	N/A
Crawford, Camiciottoli & Campoy- Cubillo (2018)	Introduction: The nexus of multimodality, multimodal literacy, and English language teaching in research and practice in higher education settings	Advancing the current state of research-based knowledge about how multimodal and multimedia resources can be leveraged to enhance multimodal communication practices in English language teaching in higher education.	N/A
Coccetta (2018)	Developing university students' multimodal communicative competence: Field research into multimodal text studies in English	Two classroom applications created for the course based on two authentic multimodal texts, namely a procedural text and a pedagogical animation.	The students' consideration of the role played by resources other than language in texts seems to demonstrate that they became more aware of the multimodal nature of communication.
Bezerra (2011)	Multimodality in the EFL classroom	Focus on enabling teachers to develop activities to foster their students' multimodal communicative competence.	It is vital for teachers to be reviewing their practice so as to keep up with the new challenges, not only in regard to the myriad of semiotic resources and media available in today's society, but also in respect to the role of English in the new world order.
Early & Marshall (2008)	Adolescent ESL Students' Interpretation and Appreciation of Literary Texts: A Case Study of Multimodality	Exploring ways to support high school students with limited English proficiency in reach, complex interpretations of literary works in English and in realizing their interpretations linguistically in written academic discourse.	A multimodal approach in combination with cooperative group work and L1 use, has considerable potential in promoting ELL students' academic success.

In English as second language contexts, Royce (2002, 2007) redefined the construct of communicative competence based on research on multimodal literacy pedagogy. He also pointed out that TESOL graduate schools are offering courses focusing on the role of visual media in the language learning experience and work in concert with other modes, in both ESL and EFL contexts. Since then, there has been a growing number of studies on the new demands of second language education, but as Early et al. (2015) point out, the demands these new basics impose on language learners have yet to receive substantial attention. Case studies of English as a second/additional language focused on how multimodal practices support reading comprehension (e.g., Early & Marshall, 2008; Chan, 2011) or writing development (e.g., Vasudevan, Schultz, & Bateman, 2010). More recently, research in second language and multimodal literacy development in higher education contexts has gained special attention. Crawford Camiciottoli and Campoy-Cubillo (2018) overviewed research on multimodal communicative competence and language proficiency, focusing on the four skills in detail. Although it has been pointed out that language education is still focused on learners' linguistic communicative competence (e.g., Royce, 2008), we can observe a tendency to integrate awareness of multiliteracies in L2 settings, especially in university contexts internationally. All these case studies underline the need for a theoretically sound, explicit multimodal pedagogy for successful language and literary development. Based on the limited research on multimodal pedagogy in EFL contexts in Hungarian education, there is some need to promote the significance of multimodal practices in language teacher education in Hungarian contexts.

6.2.1 Multimodal skills: reading and viewing

Studies on multimodal pedagogy often include multimodal reading strategies and compare traditional (or monomodal) reading skills with multimodal (and digital) reading skills. Such skills integrate verbal and visual modes, thus focus on the logic of images and the development of viewing skills become part of multimodal reading development. Kress (2003) proposed several ways of approaching reading, for instance, reading as sign-making, reading as interpretation, and reading as design. These semiotic understandings of reading assume the integration of more than traditional reading literacy skills. As Unsworth, Cope and Nichols et al (2019) pointed out, the 2017 PISA tests already rely on the understanding of visual elements. What implications do these changes have for pedagogy?

In order to understand how pedagogy can respond to these changes in reading, what those entail. As explained in Chapter 3, the relationship between image and text on pages can be diverse. The traditional view of the role of illustrations is based on hierarchy in written texts. Images were often looked upon as decorative elements or illustrations which are inferior in function and importance to the written text. As Kress (2003) explains, the page was organized according to the logic of writing. With the growing dominance of reading on screen and the growing appearance of images on both page and screen, this logic has shifted towards intermodal meanings created by the interaction of image and text on any unit of reading (e.g., screen, page, poster, infographic). Apart from these changes in content (i.e., in ideational or representational meaning), the compositional meaning of the page has also been affected by the inclusion of visual elements in ways other than intermodal units. Text editing relies highly on visual composition, leading to assumptions about texts before the actual reading has begun: paragraphs, boxes, tables, figures, indentation and lists organize texts in a visually logical unit. Apart from these elements, thanks to digital technology, typographic meaning (font types and sizes) has an increasing importance in meaning-making (Kress, 2003, Norgaard, 2009; van Leeuwen, 2005). These visual improvements happened simultaneously with the simplification of the syntactic/conceptual complexity of the written part of the text (Kress, 2003; p. 167). In a way, students today need to grasp meaning conveyed by the verbal and visual mode at the same time, making multimodal reading a complex process.

The increasing role of images resulted in the need for multimodal reading development, which in some way in a demand for focus on intermodal meaning-making in literacy education, for example in school English (e.g., Jewitt, 2010, Chan, 2011) or EFL courses (e.g., Royce, 2007;

Jakobsen & Tonnessen, 2018; Knox, 2008; Heberle, 2010; Bezerra, 2011). It is addressed in other disciplinary fields, for example history (e.g., Derewianka & Coffin, 2008) or science (e.g., Unsworth, 2006). In order to grasp these shifts in reading practices, a necessary update to pedagogical practices has been suggested: the development of metalanguage (e.g., Archer, 2015; Cope & Kalantzis, 2000; Unsworth, 2006; Coffin & Donohue, 2014); Schleppegrell, 2004; Williams, 1999) informed by social semiotic research based on systemic functional theory. These demands have implications for teacher training development courses with a need to include multimodal studies in their curriculum (e.g., Jewitt, 2005; Chandler, 2017) and teaching practice.

From the perspective of classroom practice, one way to approach multimodal reading and intermodal meaning-making is exploring the reading paths of reading. Apart from exploring reading paths as cultural decisions (Kress, 2003), reading strategies also need to be addressed and instead of the traditional linguistic view of literacy and a linear view of reading, new skills need to be included in classroom practice. These reading skills have been widely researched in classroom contexts (e.g., Jewitt, 2005; Unsworth, 2001, 2006; Kress, 2003; Danielsson & Selander, 2016; Walsh, 2006, 2009, 2010). An important strand of research studies focused on how children read pictures and picture books (e.g., Arizpe & Styles, 2003; Painter, Martin & Unsworth, 2012; Lugossy, 2012; Serafini, 2010, 2011, 2012). A detailed account of the analysis of literacy practices has been created by Walsh (2006, 2009, 2010) based on a series of case studies. The main differences between traditional text-based reading and multimodal texts are that multimodal texts include a wide use of senses, media, visual imagery, and their reading path is non-linear and non-sequential with more opportunity for interaction. These differences are summarized in Table 12. Such knowledge of multimodal texts needs to be addressed explicitly by multimodal pedagogy.

Table 6.12

Differences Between Reading	Traditional	Print-Based	Written	Texts	and	Multimodal T	exts.
(Adapted from Walsh, 2006)							

Focus	Print-based written texts	Multimodal texts
Words	Words "tell" including the discourse, register, vocabulary, linguistic patterns,	Images "show" including layout, size, shape, color, line, angle, position,
	grammar, chapters, paragraph and sentence structure	perspective, screen, frames, icons, links, hyperlinks
Use of senses	visual, some tactile	visual, tactile, hearing, kinesthetic
Interpersonal meanings	developed through verbal 'voice' - through use of dialogue, 1st, 2nd, 3rd person narrator	developed through visual 'voice': positioning, angle, perspective – 'offers' and 'demands'
Verbal/Visual style	Verbal: including tone, intonation, humor, irony, sarcasm, word play, developed in the use of 'words', Visual: typographical arrangement, formatting, layout, font, punctuation	Visual: choice of medium, graphics, animation, frames, menu board, hypertext links
Verbal/Visual imagery	Verbal: including description, images, symbolism, metaphor, simile, alliteration	Visual: use of color, motifs, icons, repetition.
Reading path	mostly linear and sequential, the reader mostly follows	use of vectors – non- sequential, non-linear, the reader has more choice and opportunity to interact.

6.3 Pedagogical approaches to lesson, course and syllabus design

Understanding the building blocks of multimodal pedagogy is essential for thinking about lesson, course and syllabus design. Once the need for a multimodally-oriented language class has become clear, and the knowledge areas and analytical tools have been defined, it is necessary to address how all of it can become accessible for learners and how language learning can contribute to the process. Having arrived at this stage of pedagogical thinking, an important aspect of designing classroom practice is the understanding of the units of the course content, namely the syllabus and the tasks for lessons. For this reason, the following two sections will overview the principles of task-based language teaching (e.g., Nunan, 2004, Long, 2016) and the role of task in SFL-informed genre-based pedagogy (Rose & Martin, 2012) as well as some perspectives on syllabus design with a special focus on text-based syllabus design (Feez, 1998) with implications for a multimodal syllabus design.

6.3.1 Task-based pedagogical approaches

The term *task* has meant many different things to different participants in English language teaching, including teachers, material developers and researchers within SLA contexts (Long, 2016). The definition of the term might range from a communicative activity through specific classroom practice activities to real-life tasks to complete. Long (2016) defines *task* as follows:

the real-world communicative uses to which learners will put the L2 beyond the classroom – the things they will do in and through the L2 – and the task syllabus stands alone, not as one strand in a hybrid of some kind. (p. 6)

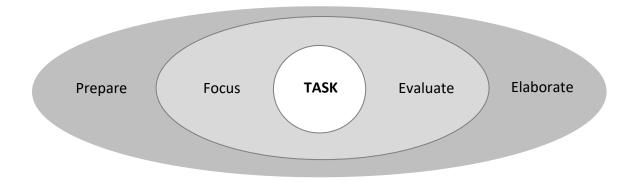
According to this definition, real-world tasks may be required for academic, vocational, occupational, or social survival purposes. The task-based syllabus comprises "a series of progressively more complex pedagogic tasks" (p. 6). This view distinguishes target tasks (and target task-types) from pedagogic tasks. The latter are modified and elaborated which constitute the major sources of new language for learners. Long (2016) argues that the idea of a target task is an abstraction as they are the link between the real-life task (e.g., filling out an application for a bank account) and pedagogic tasks (e.g., answering questions about biodata). Abstract tasks are difficult to grasp in the classroom, and real-life tasks are too specific to be included in the lessons. This is how more tangible pedagogic tasks need to be created for classroom work (p. 225). Based on this approach, in the case of multimodal literacy skills, the real-life target task can be described as our expectation of students to read and interpret course book materials, websites and various multimodal texts, write a review of a book, to prepare a literature review of a chosen topic or to write a report about the news in which they can establish whether the news is fake or is based on reliable sources. A real-life multimodal task can be the creation of information material, a poster, or a slideshow presentation. In order to do this, students need to be able to learn to assess various sources of information and compare and contrast various resources. Another important aspect of the task is sequencing for classroom use with an exit task for a module (Long, 2016). In the context of this thesis, I rely on Long's (2016) definition of *task* with specific focus on identifying target tasks and pedagogic tasks for classroom use. However, my intention is not the creation of a task-based syllabus. By definition, a task-based syllabus would be too limiting in the exploratory nature of this research project. Although most of the "methodological principles" put forward by Long (2016) are in line with a social approach to language development, the fact that its first methodological principle is to use task, not text, as the unit of analysis, makes it difficult to rely solely on this task-based approach to syllabus design. In an exploratory research context, the unit of

classroom work can definitely focus on pedagogic tasks, but the whole syllabus design revolves around texts, topics/concepts and tasks in combination.

A detailed account of the role of task in a learning activity is given within the context of genrebased pedagogy (Rose & Martin, 2012). In this approach, a general characteristic of pedagogic situations is that "learning happens through doing tasks" (p. 6), and they can range from a simple manual activity to a complex semiotic activity. According to their definition, a learning task is the core of any learning activity. Two other important constituents of a learning activity are focus (usually in the form of a focus question) and evaluation. Other important elements of a learning activity are the teacher's preparation and elaboration. For example, elaboration can be the discussion following a task, such as reading or viewing a text. As Rose and Martin (2012) summarize, elaboration is "a key focus of many pedagogic theories that are concerned to extend students" "high order thinking", including neo-Vygotskian theorists (p. 11). In this view, a learning activity is built up from five steps, out of which the nucleus (focus-taskevaluate) is extended with the preparation and elaboration steps, as illustrated in Figure 9.

Figure 6.9

Five General Elements of a Learning Activity (Rose & Martin, 2012, p. 11)



Structuring these elements in a whole lesson sequence can create a learning activity cycle, and they can be turned into a spiral curriculum as promoted by Bruner (1986) with learning activity cycles building on each other. Organizing the elements into a learning activity at the whole lesson sequence is described as a "curriculum macro-genre" by Christie (2002), which is built up from micro-tasks during lessons. In my classroom work, this approach to task informs the design of classroom work, while Long's 2016 definition of task determines what their purpose should strive for, namely the preparation of students for real-life uses of the pedagogic tasks.

In this thesis, I rely on understanding both approaches to task: they prepare students for realworld uses of the pedagogic tasks completed in class, and they are also the micro units of classroom work through which learning happens. Tasks are part of a larger learning activity sequence or cycle, which are further detailed in Section 6.4 in the discussion of the Teaching Learning Cycle.

6.3.2 Text-based syllabus design

During the preparation of any course, and especially of a new course, there are major steps to consider, such as the design of the methodology and the definition of the methodology, i.e., the underlying approach to pedagogy. Most generally, a syllabus is "the specification of aims and the selection and grading of content to be used as a basis for planning foreign language, or any other educational courses" (Newby, 2000, p. 590). An explicit syllabus, such as the one I aimed to create during my research is a separate document, while an implicit syllabus might take the form of a textbook. In Newby's (2000) overview, we find that the following categories used for the specification of the syllabus content: objectives of language learning; contextual categories defining where and how students should be able to interact; language items such as grammatical forms, notions, functions, skills, text types; teaching methodology; learning strategies; cultural awareness and sociocultural components; attainment levels. We distinguish structural, notional-functional, communicative, task-based, process, situational, topic-based, text-based and mixed syllabuses (Nunan, 1998). As Feez (1998) points out, all of these are related to and inform text-based syllabus design, which makes a text-based syllabus a kind of mixed syllabus.

In what follows, I will focus on text-based syllabus design, as this type, together with the approaches to task-based teaching detailed above, informed my research. Text-based syllabus design agrees with the general approach to syllabus design, according to which the procedure of creation of a syllabus follows the stages of evaluation, needs analysis, the selection and sequencing of the content (Feez, 1998). In designing a syllabus, the teacher fulfills the whole point of pedagogy as described by Widdowson (1990, p. 162), that is "short-circuiting the slow process of natural discovery" and making arrangements for learning to happen more easily and more efficiently than it does in natural surroundings. In my own research, I rely on the definition of syllabus provided by Feez (1998):

A syllabus is an explicit and coherent plan for a course of study. The syllabus is a guide or map for the teacher and the learners which may need to be altered once the course commences. A syllabus is constructed by selecting and sequencing content, based on explicit objectives. It is a public document, usually created by teachers and negotiated with learners. It specifies what is to be taught in any particular course of study. (p. 2)

More specifically, a text-based syllabus is a mixed syllabus which views learning as a process of working with whole texts. According to this view, a text is any stretch of language that is held together cohesively through meaning. Methodologically, a text-based syllabus guides students in gaining control of text-types. Feez's (1998) text-based syllabus design draws on the SFL model of language, highlighting the following features:

- language is a resource for meaning-making,
- the resource of language consists of a set of interrelated systems,
- language users draw on this resource each time they use language,
- language users create texts to make meaning,
- texts are shaped by the social contexts in which they are used,
- the social context is shaped by the people using the language. (p. 5)

Syllabus design demands not only an understanding of the objectives and the content of the course, but also the methodological approach which influences how the syllabus comes to life in the classroom. Besides the materials and text types, the syllabus may also focus on how the course intends to help the learning process by scaffolding practices. In what comes next, I will focus on scaffolding pedagogies which support language and literacy development and the Teaching Learning Cycle (Rothery, 1994) which incorporates working with texts through task sequences at the course and lesson level.

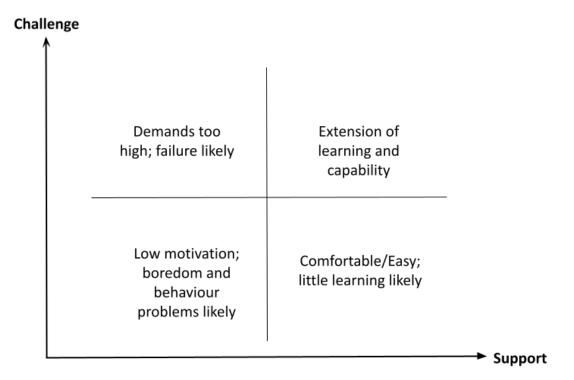
6.4 Scaffolding pedagogies

As introduced in Chapter 2, the sociocultural view on L2 learning is built on the Vygotskian concepts of mediation and the Zone of Proximal Development. The metaphor of scaffolding (Wood, Bruner & Ross, 1976) is closely connected with these concepts. The basic idea is that teachers provide support to help learners develop new skills, new concepts and new understandings. It also refers to the way teachers use language to support student learning, for example, through explaining the subject of study, modelling language use, directing the

students' attention to particular features of language (Hammond & Gibbons, 2005; Rothery, 1994). Scaffolding supports both talking and writing skills development by gradually reducing support and leading students to work independently. In multimodal contexts, Weekes (2018, p. 104) pointed out, scaffolding strategies also help students to explore different affordances of different modes in disciplinary meaning-making. Hammond and Gibbons (2001) explain that although the metaphor has some limitations and has been used to refer to different things, in past decades teachers have relied on it with enthusiasm, indicating that it is "at the heart of effective teaching" (p. 8). Drawing on research by Mariani (1997), they also highlight the importance of finding the right relationship between challenge and support in scaffolding students' learning in ESL contexts as shown in Figure 10. Hammond (2006) also argues for high-challenge and high-support approaches to meeting the needs of linguistically and culturally diverse students (p. 282).

Figure 6.10

The Relationship Between Challenge and Support (Mariani, 1997)



Scaffolding has been studied also in the light of grammar in L2 context. Larsen-Freeman (2001, p. 38) gives a short account of such research and the relevance of scaffolding, highlighting the concept of *collective scaffolding* introduced by Donato (1994), who found evidence that participating in collaborative dialogue spurred development of learners' interlanguage. Goss et al. (1994) also found that dialogue arising during collaborative problem-solving is an enactment of cognitive activity. More studies (e.g., Swain and Lapkin, 1998; Wells, 1994) confirm the value of dialogue as both a cognitive tool and a means of communication which can promote grammatical development.

Different aspects of sociocultural approaches to language learning resonate well with scaffolding pedagogy. It also supports the role of collaboration and dialogue in knowledgebuilding. This kind of teaching and learning is built on the idea of the co-construction of knowledge. Such pedagogy relies on student involvement, the negotiation of meaning, joint participation, and it is supported by scaffolded activities both in speech and writing. Hammond and Gibbons (2001) explain that through talk and discussion new information can be explored, explanations can be presented, and new understandings may be constructed. From the perspective of the social semiotic approach, focusing on Vygotsky's and Halliday's views on the relationship between semiotic mediation and language, Wells (2007) also points out that language and dialogue are at the heart of all forms of education both in informal and formal contexts. More precisely, "it is in the dialogue that arises from inquire and is realized in 'knowing together' that individual understanding is most powerfully enhanced" (p. 271). In an extended, quantitative research project, Wells and Arauz (2006) found that learning through discussion has the "potential to provide superior opportunities for the development of understanding than occurs in the monologic mode" (p. 416).

The scaffolding approach to teaching and learning has two main applications for pedagogy. First, in the context of classroom discourse, it highlights the importance of dialogic and collaborative co-construction of meaning over model texts, which is a key mediational tool for learners in a classroom setting to internalize ways of thinking textually (Byrnes, 2006, p. 10). Second, in the context of writing instruction, the scaffolding approach has also been widely applied and researched at all levels of language education (e.g., Rose & Martin, 2012; Humphrey & McNaught, 2016; Humphrey, 2016). One of the most extensive projects focusing on scaffolding literacy development in higher education contexts is the SLATE project (Scaffolding Literacy in Academic and Tertiary Environments) (Dreyfus, Humphrey, Mahboob, & Martin, 2015). This action research project involved online literacy support for undergraduate students alongside research into the reading and writing challenges students faced in their programs of study. The project draws on Sydney School theories of genre (Martin, 1993; Kress, 1993; Martin and Rose, 2008), register (Martin, 1992) and other dimensions of language and semiosis within the Systemic Functional Linguistics (SFL) tradition. The pedagogical approach of the project builds on SFL-informed genre theory and its widespread pedagogical model, the Teaching Learning Cycle (TLC) (Rothery, 1996). Here it is important to recall Rothery's (1996) concept of "guidance through interaction in the context of shared experience" (Martin, 1999, p. 126) as it encapsulates the pedagogical contributions of the wider scaffolding approach and the more specific TLC model. In the following chapter, I will first introduce explicit, genre-based approaches to writing instruction, and then focus on the TLC model and its relevance for both genre-pedagogy and literacy development.

6.4.1 Overview of approaches to writing instruction: genre-based pedagogies

Genre-based pedagogies are often seen as the responses to the process writing approach, which are viewed as discovery-oriented and exploratory in nature (Hyland, 2003). In their overviews of genre pedagogies, both Paltridge (2014) and Hyland (2003) give a detailed account of the history of genre theories and the social take on process writing from the perspective of genre pedagogies. In Hyland's (2003) summary, the main criticisms of process writing include that it represents writing as a decontextualized skill which puts the writer in an isolated position; it disempowers teachers; it does not offer resources for constructing meaning, and it fails to make plain what is to be learnt (cf. Feez, 2002, Hasan, 1996). The main focus within process writing is personal growth and self-actualization, but it does not prepare learners to participate in, understand, or challenge valued discourses. However, writing, and especially academic writing has a strong social nature with well-defined expectations and purposes, for which students can be prepared. In response, the objective of genre pedagogies is "to explore ways of scaffolding students' learning and using knowledge of language to guide them towards a conscious understanding of target genres and the ways language creates meanings in context" (Hyland, 2003, p. 21).

In general, genre refers to "abstract, socially recognized ways of using language" and assumes that "features of a similar group of texts depend on the social context of their creation and use"

(Hyland 2003, p.21). Various genre pedagogies have evolved in different contexts, and Hyon (1996) and Johns (2002) distinguish three approaches to genre, namely Rhetorical Genre Studies (RGS), also known as North American New Rhetoric, English for Specific Purposes (ESP) and the SFL-informed (often named Sydney School) genre-based pedagogy. Within these approaches, there are ongoing debates about the conceptualization of genres, each of them offering different definitions of genres and approaches to literacy pedagogies. Szenes (2016) points out that genre researchers are concerned with explicit versus implicit instruction. First, I will present the different genre definitions of the three approaches, and then offer some insights into their pedagogical approaches.

In RGS, genres are defined as "typified symbolic actions in response to stock sets of situation types" (Artemeva & Freedman, 2001, p. 166). This approach is influenced by post-structuralism and L1 composition, and mostly focuses on the social context and the rhetorical situation (Hyland, 2003). The **ESP view on genre** appeared in L2 writing in the 1980 through the research of Swales (1990, 2000). Paltridge (2014) highlights that ESP genre theory is a development of text linguistics and the description of academic genres, moving from focus on lexicogrammatical features to rhetorical moves to rhetorical context. In ESP, genre is defined as "staged, structured, communicative events ... performed by specific discourse communities" (Flowerdew & Wan, 2010, p. 78). The discourse structures of ESP genres are named moves, which may include steps. **SFL-informed genre theory** draws on the systemic functional theory of language (Halliday, 1994). This theory focuses on the purposeful, interactive and sequential character of genres and the role of context through patterns of lexicogrammatical and rhetorical features (e.g., Christie & Martin, 1997).

There are some common features of genre theories as summarized by Hyland (2003). First, genres can be identified by some structural identity through stages or rhetorical structures. Second, genres are dialogic (cf. Bakhtin, 1986) as they are in dialogue with an audience. Third, genre theories view discourse communities as a central concept which shapes social conventions, values and writing practices. One criticism of genre theories is that they impose some kind of limiting structures and uniformity on writers. However, this criticism is refuted by genre theories, which should rather be seen as theories revealing the similarities and differences between genres and inform writers about possibilities of texts, the conventions of social contexts and the expectations of audiences, both academic and non-academic. In what

follows, I will briefly introduce SLF-informed genre-based pedagogy and its pedagogical model, the Teaching Learning Cycle.

6.4.2 SFL-informed genre-based pedagogy and the Teaching Learning Cycle

Resonating with Martin & Rose (2008), in this thesis, genres are viewed as 'staged, goaloriented social processes. Staged, because it usually takes us more than one step to reach our goals; goal-oriented because we feel frustrated if we don't accomplish the final steps; social because writers shape their texts for readers of particular kinds' (p.6). These three aspects of genres have significant pedagogical implications in writing instruction, providing students with the clarity of the context and audience of their writing. The aim of SFL-informed genre-based pedagogy (hereafter genre pedagogy) is to reveal the organizing principles of different genres through explicit pedagogy, and Hyland (2007) describes it as 'perhaps the most clearly articulated approach to genre both theoretically and pedagogically' (p. 153). The main advantages of genre pedagogy have been summarized by Hyland (2004, pp. 10-16): explicit, systematic, needs-based, supportive, empowering, critical and consciousness-raising. Not only does SFL-informed genre pedagogy comprise all these characteristics, but it also recognizes the need for an explicit focus on knowledge building to participate in writing (e.g., Martin & Rose, 2012).

6.4.2.1 Mapping genres

An important contribution of SFL-based genre theory research is the identification of school genres in the 1980s and 1990s by educational linguistics in Australian primary and secondary school contexts. These genres are identified by recognizable phrases and stages. This is how different genre families were defined based on their social purpose within different disciplinary areas, for example English literature, history, geography and science as summarized in Table 13 based on Szenes, 2016.

Table 6.13

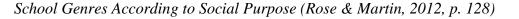
Disciplinary areas	Studies on SFL research into school genres
English and literature	Christie, 2005; Christie & Dreyfus, 2007; Christie & Macken-Horarik, 2007,
	2011; Macken-Horarik, 2003, 2011, 2014; Rothery & Stenglin, 1994a,
	1994b, 1994c, 1997
history	Coffin, 1996, 2000, 2006; Eggins, Wignell & Martin, 1993; Martin, 2003; Martin & Wodak, 2003; Schleppegrell, 2004; Veel & Coffin, 1996; Wignell, 1994

SFL-informed Genre Research Into School Genres in the Humanities

More precisely, Rose & Martin (2012) introduce the most common genres organized by their social purposes and listing their most common features. The three main social functions are engaging, informing and evaluating. Such a map assists teachers with an overview of the tasks they need to prepare their students (p. 128). Consulting such a map in Figure 11 also introduces teachers to a kind of metalanguage which helps them think about their own pedagogical objectives and methodology.

This taxonomy is further detailed by the definition of the stages each genre includes in their work to achieve a social purpose. These purposes and stages are summarized in Table 14. Within this thesis, my main focus is the response genre family, and more specifically, the review genre. Apart from this genre, I also include stories, particularly the recount and narrative genres in the course design. In what follows, I will overview some aspects of the review genre.

Figure 6.11



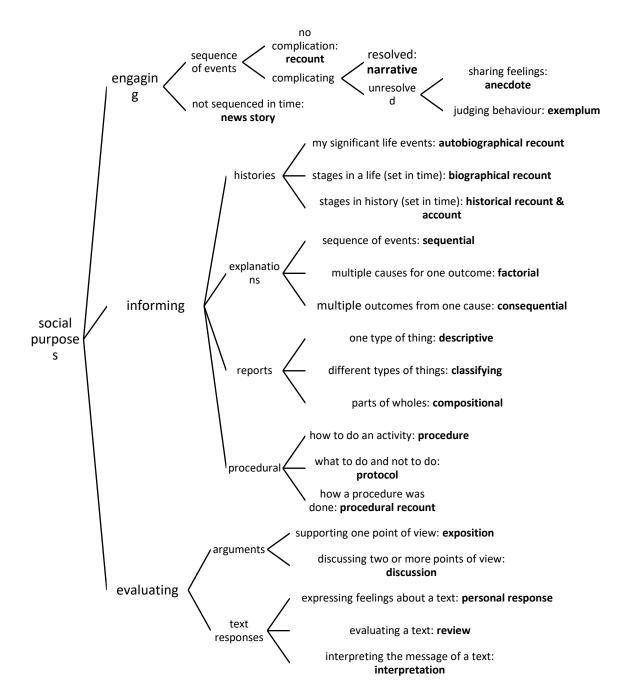


Table 6.14

Genres, Purposes, Stages in School Genres (Adapted from Rose & Martin, 2012)

	genre	purpose	stages
	recount	recounting events	Orientation
		6	Events
	narrative	resolving a complication	Orientation
			Complication
S			Resolution
Stories	exemplum	judging character or behaviour	Orientation
Sto	exemptum	Judging character of behaviour	Complication
••			Evaluation
	anecdote	sharing an emotional reaction	Orientation
	aneedote	sharing an emotional reaction	Complication
			Evaluation
	autobiographical recount	recounting life events	Orientation
	autobiographical recount	recounting me events	Life events
ŝ	his such is all us a such		Orientation
Chronicles	biographical recount	recounting life stages	
oni.	1		Life stages
hr	historical recount	recounting historical events	Background
U			Historical stages
	historical account	explaining historical events (causes & effects)	Background
			Historical stages
	sequential explanation	explaining a sequence	Phenomenon
JS			Explanation
Explanations	conditional explanation	alternative causes & effects (<i>if a, then b</i>)	(Phenomenon)
nat			Explanation
laı	factorial explanation	multiple causes for one effect	Phenomenon outcome
, xb			Explanation
H	consequential explanation	multiple effects from one cause	Phenomenon cause
			Explanation
	descriptive report	classifying & describing a thing	Classification
s			Description
Reports	classifying report	classifying & describing types of things	Classification
ep			Description
2	compositional report	describing parts of wholes	Classification
	1 1	51	Description
	procedure	how to do an activity	Purpose, Equipment
	I	· · · · · · · · · · · · · · · · · · ·	Method
	protocol	what to do & not do	Purpose
s	protocol		Rules/List
ire	experiment/observation report	recounting & evaluating experiment/observation	Aim, Equipment, Method
Procedures	experiment/observation/report	recounting & evaluating experiment/observation	Results, Discussion
ž	case study	recounting & evaluating instances	Issue, Background,
Pr	ease study	recounting & evaluating instances	Description, Evaluation
			Recommendations
	strategic plan	planning strategies	Purpose, Background,
	strategic plan	plaining strategies	Strategies, Evaluation
	exposition	arguing for a point of view	Thesis
ts	exposition	arguing for a point of view	Arguments
Arguments			Restatement
m	4:		Issue
50 1	discussion	discussing two or more points of view	
A			Sides
		1 , 1 , 1 , 1 , .	Resolution
	review	evaluating a literary, visual or musical text	Context
			Description of text
Sa			Judgement
nst	interpretation	interpreting themes or aesthetics of a text	Evaluation
od			Synopsis of text
Responses			Reevaluation
	comparative interpretation	interpreting themes in multiple texts	Evaluation
			Synopsis
			Reevaluation

6.4.2.2 Response genres: focus on review writing

Control of reviews within the response genre family (Rose & Martin, 2012) is a key expectation for students especially in arts and humanities courses. In Humphrey's (2016) words, "response genres are used to appreciate and respond to cultural works in the curriculum area of English and music, drama, film studies and visual arts" (p. 101). Although Humphrey (2016) also reports that media review is more typical in the middle years of schooling, and "the broad conception of a review in professional and academic life makes it problematic to recontextualize for academic use" (p. 117), it was chosen to serve two academic purposes within the context of the course. First, its staging – Context, Description, Evaluation – provides a framework to evaluate exhibitions. The first two stages followed by Evaluation help students structure their own ideas and describe an experience from an academic perspective. Second, the review is a kind of genre that can be found in students' reading experiences in both everyday (popular journalism) and academic contexts (book and course book reviews). This can make a writing task more accessible with realistic goals. As Christie and Derewianka (2008) argue, "the typical thematic structure of the review has the merit that it gives direction and order to the manner in which the apprentice writer may go about the writing task" (p. 62). The definition of genre as "staged, goal-oriented processes" (Martin & Rose, 2008) contains the important concept of stages, which are instrumental in both writing instruction and data analysis. These stages are defined as "recurrent local patterns" (Martin & Rose, 2008, p. 6) and assist the writer to achieve their goals by completing these stages. These stages can also become the units of analysis in the data analysis phase of the research.

6.4.2.3 Working with genres: The Teaching Learning Cycle

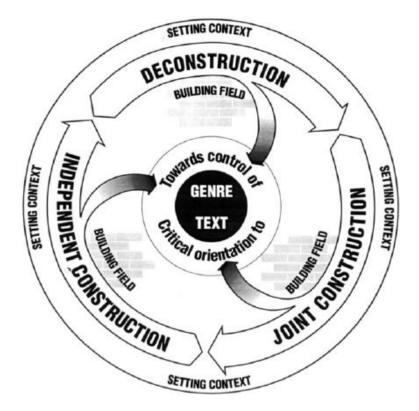
The scaffolding pedagogical model of genre pedagogy is the Teaching Learning Cycle (TLC) as presented by Rothery (1994). Among its various adaptations, the most widely used TLC is represented in Figure 12, showing the core stages of Deconstruction, Joint Construction and Independent Construction with Field Building and Context Setting throughout the different cycles of learning.

As shown in Table 14, the three stages scaffold the learners' understanding of different genres and types of texts. These stages aim at guiding students from the analysis of successful written genres (Deconstruction) to creating their own texts. During the second stage, expert guidance is given (Joint Construction), which is then taken away to guide students towards individual or group text production (Independent Construction). As mentioned earlier in connection with scaffolding pedagogies, this sequence is described as "guidance through interaction in the context of shared experience' (Martin, 1999, p. 126) is in line with the social-constructivist and mediated approach to learning. As Macnaught and Humphrey (2011) highlight, originally this model aims at writing development in academic contexts, but through the recurring Field building stage also focuses on reading and discussion to build knowledge necessary to participate in writing and text creation.

This model shifts the role of the teacher through its various stages: the teacher guides students in deconstructing texts and building knowledge of the disciplinary field, but they also function as "collaborators" in a dialogic relationship with students (Macnaught and Humphrey, 2011, p. 136) in the joint construction of texts in class, while they give feedback on the texts independently created by students.

Figure 6.12

The Teaching Learning Cycle (Rothery, 1994, p. 8)



The TLC model has been applied in academic L2 academic contexts (e.g., the SLATE project, Dreyfus, Humphrey, Mahboob & Martin, 2015). In her work on text-based syllabus design, Feez (1998) adapted the stages of the TLC for the field of adult second language learners in five stages: Building the context, Modelling and deconstructing the text, Joint construction of the text, Independent Construction of the text, and Linking related texts. Hyland (2003) further adapts and details this model with different teacher roles and tasks defined in the context of L2 writing instruction (p.72).

In L2 academic contexts, genre pedagogy can successfully guide writing instructors as it has already informed second language pedagogy in higher education contexts, showing a positive influence on written production. After research studies in L1 contexts in the 1980s, genre pedagogy has been adapted for ESL teaching (e.g., McCabe, Gledhill & Liu, 2015). Hammond and Derewianka (2001) highlight several implications of the theory for second language teaching contexts, for example, the understanding of language as a system for making meaning; the importance of social and cultural contexts of language use; the analysis of the target situation, and the importance of focusing on language at the text level as well as at the sentence level (p. 192).

In L2 higher education contexts, the positive impact of genre pedagogy has been emphasized in connection with its influence on the development of genre awareness (Yasuda, 2011), with special attention on summary writing, (Chen & Su, 2012; Yasuda, 2015), and also in connection with task-based language teaching (Yasuda, 2017). Chen and Su (2012) argue that genre-based approaches are more beneficial in terms of content development and rhetorical organization rather than linguistic accuracy and lexical diversity. Apart from such a positive impact, the necessity of pedagogic metalanguage for teachers has also been discussed as a major factor for the success of the pedagogy (Rose & Martin, 2012) as already discussed before.

6.5 Visual arts integration

Apart from working with and learning about different types of texts, multimodal literacy development demands the integration of visual and authentic materials the students can equally engage with and feel inspired by during the course. One such way of promoting authenticity and learner engagement is the integration of the visual arts in the course content. In the context

of this thesis, by visual arts I mean a broad term including fine arts, applied arts and decorative arts. More specifically, visual arts are creative art forms perceivable by sight, for example painting, drawing, prints, sculpture, photography, graphic design, book design, video and film.

The integration of the visual arts in classroom tasks is often informed by the principles of the inquiry-based approach and draws inspiration from activities designed by museum educators for L1 and L2 students. As Reinders and Pegrum point out (2017), both inquiry-based and task-based approaches are "based on the notion that individuals construct their understanding of the world by integrating new knowledge and existing knowledge as they engage in learning experiences and learning interactions with others" (p. 223). Blessinger and Carfora's (2014) definition summarizes the basic principles of inquiry-based learning as an approach which aims to "enhance and transform the quality and effectiveness of the learning experience by adopting a learner-centred, and inquiry-oriented approach to learning" (p. 5). The practice of integrating art and inquiry has been described and supported by museum educators in practical guides (Hubard, 2007, 2015; Shuh, 1982), and the extensive and increasingly popular program called Visual Thinking Strategies (VTS) (Housen, 2001; Yenawine 2013).

The VTS program provides a framework for the integration of the discussion of images and objects in various subject areas. During the design of the group discussion tasks it relies on the three main VTS questions:

- What's going on in this picture?
- What can you see that makes you say that?
- What else can you see?

The program also offers detailed information about image selection principles for different stages of viewing experience, which Abigail Housen (2002) termed as stages of aesthetic development informed by her own research in cognitive psychology based on the developmental psychology of Piaget (1926). The image selection principles also guide teachers with selecting images with dialogic affordances which support different types of critical thinking skills. The program recommends starting a lesson with the guided discussion of one to three paintings, sculptures or photographs. These questions invite the students to look for a narrative or an underlying theme, give supporting evidence, look for more details, infer meaning and summarize their ideas. By asking students to look for something that is going on

in the picture, they invite them to go beyond a simple description of the details of the image and look for a narrative. During these discussions, teachers can implement speaking tasks which serve to learn, practice or revise synonyms, antonyms, paraphrase and summary and the formation of opinions at an advanced, academic level of English. These tasks pose questions which ask students to give supporting evidence for their statements. This helps them distinguish between what they see and what they infer. When they look for more details, they reflect on the ideas proposed by other students, and their ideas might have to be reshaped by the observations of others. One criticism of the VTS approach is that its strong focus on inquirybased discussions explicitly prevents teachers from introducing knowledge and context into the image discussion (Blunden & Fitzgerald, 2019). However, museum educators underline the importance of sharing knowledge during such discussions (e.g., Burnham and Kai-Kee, 2005).

The integration of the visual arts in ELT contexts has gained special significance in recent years, which is well-reflected in the creation of the Visual Arts Circle (VAC). The VAC is a community of practice with members including language teaching professionals, teachers, teacher trainers, writers, editors, researchers, designers, illustrators, artists, photographers, and filmmakers. Their mission focuses on the benefits of the visual arts in ELT practice. The publication of research studies and reports on pedagogical practices in The Image in English Language Teaching (Donaghy & Xerri, 2017) reflects the growing interest in the integration of visual arts in teaching practice. This book integrates studies on a wide range of visual resources in classroom contexts, and promotes both creative approaches to integrating the visual arts. A more art-focused approach is promoted by the resource book for teachers, English through Art (Grundy, Bociek and Parker, 2011) offering 100 activities based on 50 classical paintings based on the collection of the National Museum and Gallery of Wales. Research studies conducted in ESL contexts (e.g., Seglem & Witte, 2009; Shoemaker, 1998; Spina 2006) support these claimed benefits and effectiveness of the integration of the visual arts in ELT practice. For example, Urso Spina (2006) conducted a study to assess whether authentic artsbased curricula might facilitate the acquisition of ESL without sacrificing proficiency in the first language (Spanish). They found that participation in the arts program is a clearly significant factor (p = .0383) in performance on the Spanish post-test, and there is a strong relation between arts-based instruction and ability in English and Spanish. The English skills of students in the arts program (M=36.32) improved an average of 7.7 percentile points above those in the comparison group. Reading skills of the arts program improved by 12.47 percentile points over the comparison group.

Given these benefits and the enthusiasm the integration of the visual arts inspires, they are valuable resources for any kind of L2 course design. By looking at different visual art forms from a multimodal perspective, they prove to be both authentic and multimodal resources which can contribute to learner engagement and provide a variety of multimodal texts for classroom work. In what follows, I will present a specific site for the integration of the visual arts in courses, namely the museum.

6.6 Learning in museums

Museum and art gallery visits, or in broader terms, field trips have a multitude of benefits for learners' cognitive, affective and social development (Csikszentmihalyi & Hermanson, 1995; DeWitt & Storksdieck, 2008) as well as language development and subject knowledge building. The long-term affective and social benefits are reported to include positive attitude towards implicit learning (Elwick, 2015) and growing motivation and interest in sharing ideas with others when supported by resources which engage visitors (Csikszentmihalyi & Hermanson, 1995). Art galleries and museums can be valuable for even more than the implicit effects they have on visitors: they can also secure grounds for learning new subject knowledge and developing language skills. However, as Blunden and Fitzgerald (2019) have found, "while museum programmes are overwhelmingly seen as worthwhile, enjoyable and memorable experiences by both teachers and students, the experiences themselves remain somewhat of a *black box*, highlighting productive and valuable space for future research" (p. 194).

6.6.1 The benefits of museum visits

Sociocultural theories of learning (Lantolf, 2000, 2011), and more specifically, modelling and mediation (Vygotsky, 1978), can be observed in action during museum visits. Lantolf (2011) claims that a sociocultural approach can be clearly distinguished from other SLA approaches "by the fact that it places mediation, either by other or self, at the core of development and use" (p. 24). Here, the role of the teacher and the learning and viewing strategies taught to language learners come into play, which reflects Vygotsky's notion of "mediation through scientific concepts" (Lantolf, 2011, p. 36). As Blunden (2004) points out, the visitors at an exhibition play an active role in constructing their own knowledge. They manipulate the message mediated by language, and they rely on the context as well as their existing knowledge and attitudes in this process. The message understood and learned by the visitor comprises three

main elements, namely content (ideas and information), the environment (the physical characteristics and the surroundings), and language (spoken, written and the visual mode).

Museums are also places of engagement and discovery. As defined by Foreman-Peck and Travers (2013), "museums are environments of possibility, of insights into the development and formation of ideas and the wonder of human ingenuity"; a place where both learners and educators "engage in a dialogue of discovery" (p. 37). Visits to such rich environments offer an opportunity for the investigation of knowledge practices (for example everyday or disciplinary knowledge). The multitude of themes presented through a rich variety of media provide engaging contexts for the study of how students interact with new materials and use language to mediate new information out of the classroom. In short, "museums are perhaps the ultimate multimodal classroom, where students have the opportunity to engage through multiple modes with authentic and/or original objects, records, artworks and other content related to their studies" (Blunden & Fitzgerald, 2019, p. 194).

6.6.2 Language learning in the museum

Both museum educators and schoolteachers have long agreed that museums are valuable places for formal and informal education; both in terms of subject knowledge and language development (Blunden & Fitzgerald, 2019; Burnham & Kai-Kee, 2011; Fazzi, 2018; Hein, 1998; Hopper-Greenhill, 2000). The role of language has been addressed mostly from the perspective of written resources (Blais, 1995; Blunden, 2006, 2016, 2017; McManus, 1989; O'Toole, 1994), audience interaction (McManus, 1989), guided discussions of artworks (Yenawine, 2013) and creative writing (Karastathi, 2017). Several globally renowned museums such as The British Museum, Tate, The Met and MOMA offer lesson plans and resources for English language teaching, and some of them run English as a Second Language (ESOL) programs. The most recent development in the field of learning languages in museums is the project Language and Literacy Learning through Art (2018) co-funded by the Erasmus+ Programme of the European Union. This project, based on the theoretical foundations of sociocultural learning, cultural mediation, action- and task-based learning, aims at embedding language and literacy learning in cultural education, mostly focusing on less qualified adults and migrants. At the time of this study, this project is still in development and most of its resources have been developed in the German language.

Although museums are exemplary multimodal spaces which combine a rich variety of modes ranging from images, videos, sound, architectural design, written and spoken language, it is still language that acts as the strongest mediator in the meaning-making and communicative processes during the exhibition visits. As Shoemaker (1998) reminds us, museums help students to develop both their perception and language for talking about that perception. Labelling, describing, questioning and reasoning are four important processes which happen during guided discussions. Ritchhart (2007) defines the most important areas which demand the use of language as interpretation, analysis, comparison, theory, conjecture and wondering. All these different engagements happen in a motivating presence of different disciplinary areas ranging from art through science to history.

In order to facilitate such activities in a foreign language, L2 teachers need to be prepared to engage with artefacts in museum spaces, find ways to collaborate with museum educators and use written materials prepared by them. These materials include labels, flyers, and descriptions. Although the presence of the written text supports the preparation for the exhibition visits, their reference points are multimodal in nature and the image-text relations call for an understanding of the intersemiotic meanings in texts (e.g., Liu & O'Halloran, 2009; Royce, 2007). In addition to these reasons, the materials prepared by the museums might not be sufficient for the aims of an exhibition visit, in which case language teachers need to be prepared to work on their own resources. The multimodal nature of exhibitions leads us to the introduction of the social semiotic approach to multimodality (Kress & van Leeuwen, 1996; Kress, 2000) and its practical use in the language classroom. In order to provide the right amount of scaffolding (Bruner, 1986; Gibbons, 2002) for various language development tasks, teachers need to understand the affordances of multimodal resources.

Multimodality is a key approach for both language teachers and museum educators. It reminds both groups that communication in and out of the classroom includes a wide range of semiotic resources. The enactment of the multimodal approach in pedagogy means "striving for a fuller meaning" (Lilliedahl, 2018, p.138). As Kress (2010) and van Leeuwen (2015) remind us, teachers need to consider the meaning potential of different semiotic resources and decide which one will carry the most information for the given teaching aim. Finally, an important contribution is made by Lilliedahl (2018), who points out that art integration projects contribute to the practice of making semiotic choices and becoming aware of their meaning potential. The idea of recontextualization can tightly be connected to multimodal pedagogy and museum

education. Lilliedahl (2018) makes the connection between lesson planning and the recontextualizing principle defined by Bernstein (2000, p. 33) as a principle that "selectively appropriates, relocates, refocuses and relates" objects, norms, and values into a pedagogic discourse. This movement between different discourses, contexts and modes comes to life during museum visits.

6.7 Summary

This chapter presented diverse pedagogical approaches to multimodal literacy development. First, the pedagogical research and practices informed by social semiotic multimodality were discussed, followed by the presentation of the necessity of an explicit, theoretically informed multimodal pedagogy in all contexts of education, including tertiary levels and L2 contexts. Second, two informative approaches to pedagogy were introduced through describing the role of tasks in task-based language teaching and genre-based pedagogy. The overview of textbased syllabus design aimed at mapping possibilities for a multimodal syllabus. From a more overarching perspective, the chapter also presented the underlying principles of scaffolding pedagogies and introduced different approaches to writing development. By contrasting process writing and genre-based pedagogies, I argued for the inclusion of SFL-informed genrebased pedagogy in academic writing contexts and described its pedagogical model, the Teaching Learning Cycle, which can inform not only writing pedagogy, but other classroom practices including reading, speaking and viewing development. Finally, the benefits of visual arts integration were discussed along with the overview of the museum of an extramural, informal space for learning both disciplinary knowledge and second languages.

CHAPTER 7: Research methodology and design

This chapter discusses the research methodology that induced the development of this doctoral research. It presents how my studies on multimodal literacy development are understood as research into innovation and change, and what kind of qualitative approaches shaped them. After the overview of the research context and the cyclical nature of a long-term engagement with the same topic over three courses, the participants of each course are described in detail.

7.1 Innovation and change in the higher education classroom

The widely spread idea of change being the only constant discussed in the philosophical writing of Heraclitus, often quoted by my mother, has kept coming to my mind since the early start of this research. How much control do teachers have over this inevitable change? As Hyland and Wong (2013) remark, reflecting on the term, change can be "unplanned and chaotic, a random process that occurs to us" (p. 1). Although change is constant and inevitable, as researchers and teachers we want to have some control over it. This is the reason for introducing the idea of innovation which "implies some deliberation and consciousness", as proposed by Kennedy (1996, p. 4).

The random aspect of change can be observed in line with the characteristics of case study research tradition where emerging themes influence the research process. In connection with this, innovation is teacher-initiated and follows a bottom-up perspective. Innovation happens when "an idea, practice, or object is perceived as new by an individual or other unit of adoption" (Rogers, 2003, p. 12). Innovation and case study research support each other; they both describe the particular in close-up and they give much significance to the context, its thick description and the emic perspective of the participants (Carless & Harfitt, 2013).

Kennedy (2013) describes three categories of social development adapted from Kalantzis and Cope (2008): the Traditional (stage A), Contemporary (stage B), and Emergent types. A classroom research project aiming at some kind of innovation can target the Emergent stage of social development in comparison with the other two models, and it describes a knowledge society in which collaboration, diversity, multiple identities and participation work together to build knowledge about a certain subject (Kennedy, 2013, p. 14). In this model, a transformative educational system relies on task-based approaches, new technologies, collaborative learners,

enquiry, greater variety of media, knowing why, learner differences and teachers as educators and catalyst agents (p.14). As one can see, this type of educational system is the aim most innovations would like to achieve both in the classroom and at institutional levels.

In my research, I have the grand aim of working towards this type of educational microsystem, relying on the individual model of change as described by Kennedy (2013), which is internal (led by teachers) and depends on local control. Most of these changes, similarly to my classroom project, were made possible by a supportive local environment within the school where it was implemented.

7.2 Qualitative approach to the study of multimodal literacy development

"In its anxious pursuit of objectivity, science must not forget that our experience of the world comes from within. Every glance that we cast towards the universe is made from a particular perspective." (Carlo Rovelli, 2017)

Theoretical physicist Carlo Rovelli's (2017) reflection on scientific investigations has given me much insight into conducting research. Although his views seem to be far away from educational research, they have important implications for my studies in multimodal literacy development. They remind me of how, even the purely quantifiable, scientific and objective field of physics needs to appreciate the particularity and context-dependency of the initial steps of any research, even the ones which aim at highly theoretical interpretations of the world. This view has acted as a constant reminder of the need for a qualitative understanding of our experiences, no matter if they focus on the universe or our students' learning development.

Given the longitudinal nature of multimodal literacy development research presented here, the three studies described in detail are in line with specifications of qualitative empirical research by Creswell (2003), Mackey and Gass (2005) and Nunan and Bailey (2009). This qualitative research is not defined against quantitative research studies in its methodology and objectives. Rather, it appreciates and understands the qualities of both aspects. My research approach is also informed by the idea that the qualitative and quantitative opposition is a false dichotomy and they should not be understood as an either-or situation (Maton, 2016, p. 1). The qualitative researcher does not choose this approach against quantitative or mixed methods, but this choice

is based on philosophical factors which indicate the selection of the most suitable research approach clarified by the research context, topics, aims and questions.

A qualitative approach taken in language education research can be characterized by the features listed by Creswell (2007) and Mackey and Gass (2005) in terms of rich description of the context and the data and a natural setting in which the research takes place. Qualitative classroom research studies usually include a few participants, who provide multiple and emic perspectives. Such research is often cyclical with an open-ended approach leading to emerging categories during the research, following an inductive path. Conscious ideological orientations shape this research approach. All of these aspects of qualitative research are addressed in the case studies and described in Table 15. To begin with, the ideological orientations (Mackey & Gass, 2005, p. 163) or in other words, philosophical assumptions are described with the help of Table 15 adapted from Creswell's (2007, pp. 16-17) summary of these assumptions.

Table 7.15

Philosophical Assumptions with Implications for the Research Design (Adapted from Creswell, 2007, p. 17)

Assumption	Question	Characteristics	Implications for the Thesis
Ontological	What is the nature of reality?	Reality is subjective and multiple	Use of quotes from the data in the words of participants to provide evidence of different perspectives.
Epistemological	What is the relationship between the researcher and the subject of research?	Researcher attempts to lessen distance between themselves and that being researched	Researcher is also the teacher of the courses and in close contact with the participants.
Axiological	What is the role of values?	Researcher acknowledges that research is value-laden and that biases are present	Researcher consciously reflects on the values that shape the research. Researcher is aware of the values of the theoretical framework of the studies.
Rhetorical	What is the language of research?	Research writes in literary, informal style.	During the stages of procedures, results and discussion, a narrative, often first-person style to present "insider" perspectives in detail.
Methodological	What is the process of research?	Researcher uses inductive logic, studies the topic within its context and uses an emerging design.	Details of the context and the particulars are given before generalizations.

7.3 Case study approach to classroom research

The research project presented here includes four different aspects of multimodal development over three courses following the qualitative case study approach (Duff, 2008, Yin, 2003; Nunan & Bailey, 2009). In Creswell's (2007) overview, the definition of a case is a bounded system, for example, a process, an activity, an event or a program. This approach also involves the collection of extensive data in the form of documents, records, interviews, observations and physical artifacts. During the different stages of the case study presented here, the process of multimodal literacy development is examined from various emerging perspectives, supported by the collection of extensive data. Emerging and interactive aspects became the fundamental features of the evolving courses, leading to new research questions to be answered in connection with the central topic. As Maxwell (2005) points out, one advantage of case studies is that there is "quite a bit of flexibility in design that would simply be impracticable or unnecessary in larger-scale qualitative studies or quantitative studies" (p. 96).

In case study research, in the context of innovation and change, it is important to provide a thick description of the context and the processes in detail. The thick description and interpretation of the processes and outcomes of the study also provide an emic perspective of the participants and the teacher, emphasizing the importance of the research participants' experiences during the project. Since this project aims to implement innovation, it requires the continuous reflection of the researcher, leading to a situation where the initial course designed in 2017 autumn initiated new ideas and research questions leading to the development of the course content and pedagogical practices.

7.3.1 Cyclical approach to research

As Duff (2012) points out, case study research is not simply the most common form of qualitative inquiry, but it is also powerful and practical (p. 95). Its practicality can be understood by its simplicity, as it allows the researcher to focus on only one or a few classrooms in depth (Stake, 2010, p. 27). A typical feature of qualitative case studies is that they provide opportunities to study unfolding change over time (Duff, 2012, p. 95), and that way emerging themes can be observed. This characteristic of case study research results in the iterative and cyclical nature of such studies because new aspects of language learning can become salient during the research process and new procedures can be designed to address these emerging aspects (Duff, 2012, p. 96). Duff (2019), in line with the Douglas Fir Group (2016), proposes

that L2 research needs to take a transdisciplinary approach, and cases should be understood by multiple, integrated perspectives.

Both emerging and transdisciplinary aspect of this approach had a powerful effect on the development of my own study. Initially, in the autumn term of 2017, I designed a classroom study to gain information about the students' multimodal literacy development and the most effective pedagogical approaches to guide them in this learning process. Although I had gained valuable insights into the various aspects of designing a course on multimodal literacy, there were more questions to be answered due to the emerging themes during Course 1, leading me to address these emerging issues in two consecutive courses, always adding on a different significant set of research questions to the whole investigation. This cyclical aspect made me realize the true strength of the qualitative case study approach as described by Duff (2012) above. The data collected during one course can hardly be sufficient to come to conclusions about the various aspects of pedagogical perspectives and the students' experiences in connection with a disciplinary area that is new to them. For this reason, I took the opportunity to continue my investigations for two more semesters. To provide a concise overview of this process, Table 16 (see next page) presents how the focus and the emerging themes of each phase of the research influenced the next one.

Table 7.16

Stage	Research focus	Emerging themes
Preliminary investigation before the classroom studies	Theoretical and empirical studies on multimodal literacy development Reflection on teaching and editorial experiences	The need for multimodal literacy development
Course 1 2017 autumn	Different aspects of multimodal literacy development	The challenges of theoretical texts The usefulness of the social semiotic multimodal approach The need for continuous feedback The need for classroom discussions The possibilities of exhibition visits
After Course 1	First reading and analysis of the collected data Redesigning the course for a slightly different group Selecting texts, images and tasks for Course 2 Selecting exhibitions for Course 2	
Course 2 2018 spring	Focus on language and multimodal literacy development tasks and classroom discussion of theoretical ideas	The usefulness of the Teaching Learning Cycle The usefulness of exhibition visits The need for explicit writing instruction
After Course 2	Focus on presentations First reading and analysis of collected data Comparison of data collected during Course 1 and Course 2 Redesigning the course for a group similar to the 2017 spring course participants Selecting texts, images and tasks for Course 3 Selecting exhibitions for Course 3 Designing writing tasks for exhibition visits	
Course 3 2018 autumn	Focus on language, writing, multimodal literacy development Focus on presentations (multimodal analysis and second language pedagogy)	The benefits of social semiotic multimodal approach The usefulness of explicit writing instruction The most useful images, texts, multimodal texts, reading assignments The integration of exhibition visits The integration of the various elements in a Teaching Learning Cycle Implications for future course design

Overview of the Research Stages

7.4 Research context

The empirical studies were conducted at the Department of Applied Linguistics (DEAL), School of English and American Studies, Eötvös Loránd University in Budapest. This Institute has one of the largest numbers of students with about 400 students joining the program each year. The student population is diverse, and it comprises students from Budapest and every other region of Hungary as well as international students. There are different programs students can choose from: BA in English (as a major), BA in English (as a minor), MA in English and the 6-year "OTAK" Unified Teacher Training Program (M.Ed. degree). The Institute also offers PhD level programs.

In the autumn term of 2017/2018, I was trusted with the development of a course for BA, MA and OTAK students at the DEAL. The course was elective and offered as a specialization course for the students. The title of the course was Making Meaning with Visual Narratives, as after reflection, I decided to change the original working title Multimodal Discourse Analysis as it could have been too technical and distant for the students. In the spring term of 2017/2018, the course was offered again as a Content-Based Language Development course for BA and OTAK students. This meant redesigning some aspects of the course specifications and modifying the course syllabus based on the experiences during the first course. In the autumn term of 2018/2019, the course was taught again as a specialization course similarly to the autumn term of 2017/2018 with an updated syllabus and course content. The course syllabuses for each course are presented in Appendices B, C and D. The Course 1 plan is fragmented: the general overview was written for the Department's website, and the short plan was a separate document. The task and reading assignments are collected in two tables. By Courses 2 and 3, there was a more structured design for each course syllabus, complete with tasks and reading assignments. This evolving feature of the syllabus reflects how the clarity and objectives of the course content and tasks changed over time.

7.5 Research aims and questions

During the evolving stages of the case study, four different sets of research questions were addressed. Each set of questions focused on a different aspect of multimodal literacy development based on the experiences and outcomes of the preceding courses. The emerging themes informed the research questions, which studied different aspects of multimodal literacy development in English majors. This aspect of the research is in line with Stake's (2010)

observation that "much qualitative research aims at understanding one thing well" (p. 27). The whole project aimed at exploring how the students responded to social semiotic multimodality and different related tasks, and what type of texts and tasks served the purpose of multimodal literacy development. Apart from these areas, the integration of museum visits became a second focus of the research. In relation to museum visits, I became interested in how second language writing development can be linked with them. As a researcher, I was also curious to understand how the changes in students' awareness of multimodal social semiotics influenced their personal and professional interests and what their personal perspectives on the course were.

The main research questions detailed in Table 17 (see next page) are concerned with the enactment of the theoretical considerations such as social semiotic multimodality, the Teaching Learning Cycle and genre-based pedagogy and Legitimation Code Theory at the different stages of the research. Apart from these curricular and pedagogical interests, the research is also concerned with the students' perspectives and experiences during the courses, which inform the final research implications. However, the research does not aim to test any hypothesis or theory or propose correlations, nor does it claim to measure the students' multimodal literacy development in a quantifiable manner. It looks at how the pedagogical approaches described above together with a multimodal social semiotic approach contribute to the students' multimodal literacy development, multimodal awareness and L2 development, and what tasks, texts and shared experiences are the most valuable in this shared learning process.

Table 7.17

Focus	Research questions	Stage of research	Discussion of findings
Knowledge areas, tasks, texts	RQ 1.1 What specialized knowledge areas within social semiotic multimodality contribute to the students' multimodal literacy development?	All three stages	Study 1
	RQ 1.2 What kind of tasks support the students' multimodal literacy development?		
	RQ 1.3 What kind of multimodal texts support the students' multimodal literacy development?		
Exhibition visits	RQ 2.1 How can the students' experiences in museums be characterized before and after the class visits? (What do they value in these visits?)	Stages 2 and 3	Study 2
	RQ 2.2 What kind of tasks and processes contribute to the students' multimodal learning in the museum?		
	RQ 2.3 In what ways do exhibition visits support the students' multimodal literacy development?		
Explicit writing instruction: review	RQ 3.1 How does the review writing task contribute to multimodal knowledge-building during the course?	Stage 3	Study 3
writing	RQ 3.2 What knowledge practices are present in the students' reviews?		
	RQ 3.3 How can genre-based pedagogy contribute to the students' learning?		
Students' perspectives	RQ 4.1 What are the students' expectations of the courses? (What inspired them to choose the course? What do they expect to learn here?)	All three stages	Study 4
	RQ 4.2 What difficulties do the students perceive in relation to the course?		
	RQ 4.3 Which aspects of the course do the students enjoy the most?		
	RQ 4.4 In what ways has the course proved useful for the students?		

The Research Questions

7.5.1 Multimodal literacy development: topics, texts and tasks

This study presents the most effective knowledge areas and topics, multimodal texts, images, reading assignments, in-class tasks and home assignments based on the analysis of the collected data during the three courses described above. Each course provided different perspectives on the most valuable and enjoyable course content. The research questions the first study aimed to answer are as follows:

RQ 1.1 What topics contribute to the students' multimodal literacy development?RQ 1.2 What kind of multimodal texts support the students' multimodal literacy development?RQ 1.3 What kind of tasks support the students' multimodal literacy development? How?

7.5.2 The value of exhibition visits in multimodal literacy development

As I already explained above, the emergent theme of exhibition visits and its positive impact on the students' learning experience demanded growing attention during the research, which made me prepare a study focusing solely on these visits. As the courses developed, I specifically addressed the themes of the students' changing knowledge practices during exhibition visits and the tasks that best support learning in museums.

In terms of the integration of museum visits, the following research questions were answered in the second study, based on data collected during the three courses:

RQ 2.1 How can the students' experiences in museums be characterized before the class visits?RQ 2.2 What changes can be seen in the students' dispositions after the visits?RQ 2.3 What kinds of tasks support learning in the museum and how?

7.5.3 Explicit writing instruction: exhibition review writing

During the second course, the difficulties the students showed in producing responses to the exhibition visits made me focus more on writing development during the third course. Regarding the questions of the implementation of genre-based writing pedagogy and exhibition review writing, I formulated three specific research questions for the third course, and they are addressed in the third case study.

RQ 3.1 How does the review writing task contribute to knowledge-building during the course?RQ 3.2 What knowledge practices are present in the students' reviews?RQ 3.3 How can genre-based pedagogy contribute to the students' learning?

7.5.4 Students' perspectives

This final chapter aims at understanding the students' course experiences, focusing on their expectations and feedback. Apart from gaining information about the students' perspectives, I collected information about their perceived difficulties and the benefits of the course. The study is guided by the following research questions:

RQ 4.1 What are the students' expectations of the course?RQ 4.2 What difficulties do the students perceive in relation to the course?RQ 4.3 Which aspects of the course do the students enjoy the most?RQ 4.4 In what ways has the course proved useful for the students?

7.6 Participants

In the autumn term of 2017/2018, the first course (C1) involved one group of 18 students who enrolled in and completed the Making Meaning with Visual Narratives course offered as a specialization in applied linguistics. There were eleven OTAK students in the 5th year of their studies, which also meant that they were doing their short teaching practice in secondary schools at the time of the course. There were five BA students in the 3rd year of their studies, one Erasmus student from Germany, and one Film Studies student from a different department. There were 16 Hungarian, 1 Chinese and 1 German students in the group. There were 15 female and three male students in the group.

In the spring term of 2017/2018, the second course (C2) had different participants and was offered as a Content-Based Language Development course to OTAK and BA students in the 2nd and 3rd years of their studies, 13 students (11 OTAK and 2 BA) enrolled and completed the course. There were eleven female and two male students, and all of the students were Hungarian.

In the autumn term of 2018/2019, the third course (C3) was also advertised as a specialization course in applied linguistics to MA and OTAK students. There were 17 students in this group, and 16 students were Hungarian and one student was from the Czech Republic.

In each group (see Table 18), the students either had one major, one major and another minor, or they were in the teacher training program with two majors. The students' second field of study included a wide range of disciplines such as Hungarian language and literature, history, geography, math, IT, music, Russian, Spanish and German. The one extra participant in all the courses was the teacher-researcher.

Table 7.18

Time	Course category	Course title	Participants	Specialization	Grade
2017 autumn Course 1	Specialization in Applied Linguistics	Making Meaning with Visual Narratives	17 students + 1 teacher	11 OTAK 5 BA 1 Film Studies 1 Erasmus	3 rd ; 5 th
2018 spring Course 2	Content-Based Language Development	Content-based Language Development through Art and Museum Texts	13 students + 1 teacher	11 OTAK 2 BA	2 nd ; 3 rd
2018 autumn Course 3	Specialization in Applied Linguistics	Making Meaning with Visual Narratives	15 students + 1 teacher	15 OTAK 1 MA 1 Erasmus	5 th

Participants in the Three Courses

7.7 Data collection and analysis

7.7.1 Introduction

"How was he to bring this stark and enigmatic landscape within reach of words, without trivializing and compromising it?" (Macfarlane, 2016, p. 212)

Robert Macfarlane's extensive project of mapping the words of the English natural world reminded me of my attempt to analyze data collected during three courses with 45 students (17+13+15) over three semesters. I was also aware of concerns of trivializing and compromising the data which needed to be addressed at the beginning of the analytical work. Based on such considerations, the research project follows the principles of a qualitative approach in data collection and analysis procedures in second language research informed by Creswell (2007), Dörnyei (2007), and Mackey and Gass (2005). In qualitative approaches the data analysis is usually descriptive and interpretive, and in this regard, I relied on different data analysis techniques in the three studies. The thematic analysis of the collected data is specifically based on Saldana's (2009) coding manual. The case study integrates data analysis procedures based on the Specialization and Semantics dimensions of Legitimation Code Theory (Maton, 2013), informed by previous research carried out enacting the theoretical and analytical principles of the same dimensions. All the data sources collected to answer the research questions and the methods of analysis can be consulted in Table 19 (see next page).

Table 7.19

	Research questions	Data sources	Methods of analysis
Study 1	RQ 1.1 What specialized knowledge areas within social semiotic multimodality contribute to the students' multimodal literacy development?	 Students' picture descriptions and in-class work Teacher's notes End-of-course questionnaires filled in by the students 	Qualitative content analysis See Appendix G for sample coding
	RQ 1.2 What kind of tasks support the students' multimodal literacy development?	 Students' picture descriptions Students' picture research Teacher's notes End-of-course questionnaires filled in by the students 	
	RQ 1.3 What kind of multimodal texts support the students' multimodal literacy development?	 Students' picture descriptions Students' picture research Teacher's notes End-of-course questionnaires filled in by the students 	
Study 2	RQ 2.1 How can the students' experiences in museums be characterized before and after the class visits? In other words, what do they value in	 Students' essays: memorable museum experiences End-of-course questionnaires filled in by the students 	Thematic analysis LCT Specialization analysis
	these visits? RQ 2.2 What kind of tasks and processes contribute to the students' multimodal learning in the museum?	 End-of-course questionnaires filled in by the students Teacher's notes 	See Appendix I for sample coding
	RQ 2.3 In what ways do exhibition visits support the students' multimodal literacy development?	 End-of-course questionnaires filled in by the students Teacher's notes 	
Study 3	RQ 3.1 How does the review writing task contribute to multimodal knowledge- building during the course?	 Teacher's notes Students' exhibitions reviews End-of-course questionnaires filled in by the students 	Thematic analysis
	RQ 3.2 What knowledge practices are present in the students' reviews?	1. Students' exhibitions reviews	LCT Semantics analysis (Appendix L)
	RQ 3.3 How can genre-based pedagogy contribute to the students' learning?	 Teacher's notes End-of-course questionnaires filled in by the students 	SFL genre stage analysis (Appendix K)

Overview of the Research Questions and Data Analysis in the Studies

	Research questions	Data sources	Methods of analysis
Study 4	RQ 4.1 What are the students' expectations of the course?	1. Pre-course questionnaire filled in by the students (Course 1)	Thematic analysis
	(What inspired them to choose the course? What do they expect to learn here?)	2. Teacher's notes (Courses 2 and 3)	See Appendix N for sample coding
	RQ 4.2 What difficulties do the students perceive in relation to the course?	 Teacher's notes Online communication records with students End-of-course questionnaires filled in by the students 	
	RQ 4.3 Which aspects of the course do the students enjoy the most?	 End-of-course questionnaires filled in by the students Students' research plans (Course 1) Teacher's notes 	
	RQ 4.4 In what ways has the course proved useful for the students?	 End-of-course questionnaires filled in by the students Students' research plans (Course 1) Teacher's notes 	

7.7.4 Data analysis methods

7.7.4.1 Qualitative content data analysis

The following data types collected in the three courses needed to be analyzed: (1) course documents, (2) teacher's notes, (3) pre-course questionnaires filled in by the students, (4) end-of-course questionnaire filled in by the students, (5) students' picture descriptions, (6) students' picture research, (7) students' research plans, (8) online communication records with students, (9) students' essays: memorable museum experiences, (10) students' exhibition reviews, all of which were subjected to qualitative content analysis informed by Saldana's (2009) coding manual and Creswell's (2007) overview of qualitative data analysis as summarized in Table 20 (see next page). Some of the data sets were uploaded and coded in the qualitative analysis software, ATLAS.ti for a deep and clear understanding of the data content.

Table 7.20

Data source	Data management	Data analysis procedures
Course syllabi written by the teacher	Data folders created (digital)	Describe the changes made to the syllabi
Lesson plans	Data folders created (manual)	Select model lessons to study multimodal task types
		Describe changes made in the steps of selected lessons based on pedagogical considerations
Multimodal texts	Data folders created (digital)	Describe sets of multimodal texts
	Create list of multimodal texts; Name and number multimodal texts, e.g., Narcissus P1 (Narcissus images, first picture)	Categorize sets of multimodal texts according to analytical/theoretical exemplification
Set texts	Data folders created (digital)	Describe sets of assigned readings
	Create list of reading lists	Categorize sets of reading assignments according to analytical/theoretical exemplification
Teacher's notes and reflections	Data folders created (manual)	Describe the observations to contribute to the description of the case and its context
Online record of communication with students	Data folders created (digital)	Find patterns in the teacher's notes and the students' communication that can be categorized
Open-ended questionnaire pre-course	Paper & pen forms organized in folders.	Students' names were anonymized. e.g., C1_S1 (Course 1, Student 1)
pre course		Describe students' answers and categorize them to establish patterns
Open-ended questionnaire end-of-course	Paper & pen forms transcribed and organized with digital records in folders	Students' names were anonymized, e.g., C1_S1 (Course 1, Student 1)
		Describe students' answers and categorize them to establish patterns
Students' written picture descriptions	Data folders created (manual)	Students' names were anonymized, e.g., C1_S1_P1 (Course 1, Student 1, Picture 1)
ucset ipuotis		Read the students' texts in sequence and note down changes in the applied analytical approaches, references to theoretical considerations
		Establish categories and patterns based on the changes in the texts

Overview of Qualitative Data Analysis Procedures during the Three Courses

Data source	Data management	Data analysis procedures
Students' picture research	Data folders created	Describe the students' research findings based on their use of social semiotic multimodal theory
Students' recounts of museum	Data folders created (digital)	Two cycles of descriptive coding to establish themes in the students' knowledge practices in the museum before the course.
experiences	Data sets uploaded to Atlas.ti for analysis	Students' names were anonymized, e.g., S1_2018a_MME (Student 1, 2018 autumn course, memorable museum experience)
		LCT Specialization translation device prepared and created based on the established themes
Students' research plans	Data folders created (digital)	Students' names were anonymized, e.g., C1_S1_RP (Course 1, Student 1, Research plan)
		Read the research plan and note down reference to of theoretical concepts and analytical approaches
Students' museum reviews	Digital folders created (digital)	Students' names were anonymized, e.g., S1_2018a_R1 (Student 1, 2018 autumn course, Review 1)
		Read the review to establish levels of analysis in the LCT Semantic profiler
		LCT Semantics translation device prepared and created
		LCT Semantic profiler analysis and preparation of semantic gravity profiles in the SG-Plotter Heroku App <u>http://sg-</u> <u>plotter.herokuapp.com/form</u>
		Genre stage analysis
Students' presentation	Data folders created (digital)	Interpretation and presentation of the data Describe the content of the presentations and note down the use of theoretical concepts and
topics	Prepare list of presentations without students' names	analytical approaches used in them. Notes were taken during the presentations.

Each analytical procedure started with the management of the data. In most cases, the students' original handwritten texts were organized in folders. The open-ended questionnaires (precourse in C1 and post-course in C1, C2, C3) were transcribed and organized digitally. The students' museum experiences collected during C3 were not only transcribed, but they were also uploaded to the qualitative analysis software ATLAS.ti for coding and analysis. The

students' exhibition reviews collected during C3 were organized in folders, and then analyzed using the semantic profiler called SG Plotter Heroku (http://sg-App plotter.herokuapp.com/form). Screenshots of the semantic profiles were taken and saved on Google Drive. Lists of the multimodal texts used during the course were created and named, and then annotated based on the analysis informed by the students' feedback and my own observations. The students' personal information was anonymized and renamed in the folders and during the analysis.

After the preparation of the data sets, each analytical procedure happened in several cycles as suggested by Saldana (2009). The very first cycle of the analysis started during the courses as I read the students' assignments from lesson to lesson to obtain a general sense of the data. Following these readings during the courses, some time had to pass to establish some analytical distance needed to read the texts with fresh eyes and from a less involved perspective. The notes I took during these readings informed the coding and categorizing of the data. The first descriptive coding stage was followed by the creation of either organizational categories and themes or patterns. The need for a meticulous record of the data analytical procedures became evident during the conferences (Language Education across Borders, University of Graz, 2017; European Systemic Functional Linguistics Conference, Pavia, Italy, 2018; University of Pécs Roundtable Conference, 2019; European Systemic Functional Linguistics Conference, Leiria, Portugal, 2019) where I presented different stages of the research after each semester. The feedback I received from my audiences revealed the need for a rich presentation of the data and the steps taken during the analysis.

7.7.4.2 Legitimation Code Theory in data analysis

Although the LCT concepts of knowledge practices, knowledge codes and semantic gravity were enacted all through the research design, data collection and analysis, it was important to ensure the richness of the data is not "smothered by concepts" (Maton & Chen, 2016. p 39). It would have been a mistake to enforce analytical codes onto the data from the beginning, skipping the essential steps of descriptive and organizational coding described above. Each data analysis in each stage of the case study began with qualitative content analysis, which was expanded with LCT analysis in studies 2 and 3.

In order to make not only theoretical background knowledge, but also the steps of the research visible within studies 2 and 3, an important step in the process was building a viable bridge

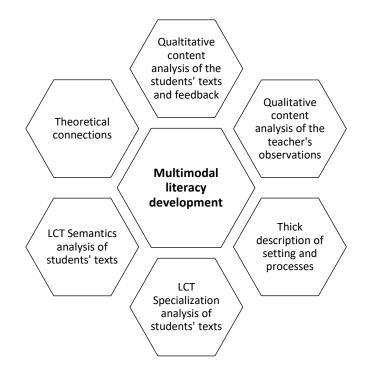
between theory and data, an issue described by Bernstein (2000) as "a discursive gap" (p. 209). When writing questions for the data collection instruments, and when handling the data, I found it important to have a double mindset: one to remember the theoretical frameworks, and another one to remember that the collected data and its analysis need to be made visible to the readers. As Maton (2016) reminds the qualitative researcher, a "cookie-cutter" model can easily ignore the particularities of the objects of a study. A solution to this issue is presented through the introduction of a *translation device* (e.g., Maton & Chen, 2016) informed respectively by LCT specialization codes (study 2) and LCT semantic codes (study 3) to interpret the data. Such a translation device shows how the analysis is rooted in the data sets and how the analytical codes are informed by previous research enacting LCT theory. The detailed descriptions of the steps of the analyses, complete with the visual representation of the analytical codes are presented in studies 2 and 3 in Chapters 9 and 10.

7.7.2 Multiple perspectives and thick description

Multiple perspectives add to the creation of a more detailed picture of the object of study. The qualitative researcher's work is similar to that of the photographer who composes a multitude of angles to create a three-dimensional representation of a scene. Of course, this scene is an interpreted reality, similarly to a documentary. The perceptive and analytical depth can be achieved by providing multiple perspectives and detailed descriptions of pedagogical processes and decisions, and comparing students' voices, finding patterns in them and contrasting them with the researcher's observations, and finally, an objective and transparent analysis in the tradition of other data analytical approaches. Figure 13 (see next page) represents how these multiple perspectives were integrated in the research.

Figure 7.13

Multiple Perspectives in the Research Project



To be able to provide multiple perspectives and a thick description of the context and the data, it is necessary to work with a small sample of participants which can be seen in the small number of participants in each group (N<20). These data sets comprised a wide range of sources to capture different aspects of multimodal literacy development at different stages of the research. Exploring the emic perspectives of the participants (both the students and the teacher) was an important objective during the project. The fact that the studies took place in the students' natural settings, i.e., the university classroom is also a defining characteristic of qualitative research (Mackey & Gass, 2005; Nunan & Bailey, 2009). It shows what is possible within such contexts and also encourages the researcher to observe their own limitations.

The students' feedback was collected anonymously at the end of the course in the form of openended questionnaires (Courses 2 and 3). I also collected the students' written assignments to observe shifts in the students' language use and knowledge concerning multimodal resources. These texts were not collected anonymously to be able to track changes in the students' development. Apart from qualitative content analysis, I developed a translation device or in other words, an external language of description (LoD) (e.g., Maton & Chen, 2016). Finally, my own reflections and observations were collected in my teacher's notes and lesson summaries and feedback shared with students on the online platforms used during the courses.

7.7.3 Data collection instruments

Emergent themes informed not only the qualitative research process, but also its data sources. The following sources of information were collected during the three courses informed by the indications of Creswell (2007, p. 129) and Nunan and Bailey (2009), as presented in Table 21.

Table 7.21

Data collection techniques	Date source	Data collected	Course of collection
Documents	Course syllabi	Digital Notebooks, online platforms (Google Drive, Google Classroom, Edmodo, Neptun)	C1, C2, C3
	Lesson plans	Manual, digital Notebooks, online platforms (Google Drive, Google Classroom, Edmodo, Neptun)	_
	Multimodal texts Set texts	Digital, online (personal laptop, Google Drive, Google Classroom, Edmodo)	
Observations	Teacher's notes and reflections	Handwritten, digital Notebooks, personal laptop	C1, C2, C3
	Online record of communication with students	Digital Google Classroom, Edmodo, Neptun, e-mail	C1, C2, C3
Questionnaire and tasks	Open-ended questionnaire pre-course	Handwritten	C1
	Open-ended, end-of- course questionnaire	Handwritten	C1, C2, C3
	Students' written picture descriptions	Handwritten	C1, C2, C3
	Students' picture research	Digital	C1, C2
	Students' recounts of museum experiences	Handwritten, digital	C1, C2, C3
	Students' research plans	Digital	C1
	Students' museum reviews	Digital	C2, C3
	Students' presentations	Digital	C2, C3

Description of the Collected Data

The modifications made to the course syllabi were organized and saved all through the semesters and shared with the students on the free educational s such as Google Classroom,

Edmodo and the official university platform called Neptun. My own notes reflect the continuous small modifications of the syllabus based on classroom interactions and unexpected events. The syllabi of the courses were modified in small details during each semester, and in more significant ways after Course 1. These changes reflect the process of negotiation and communication that influenced the development of the course content and tasks. The multimodal texts are a collection of photographs, paintings, illustrations, illustrated book pages, newspaper pages, book covers, course book pages and website screenshots that were used during the courses.

Based on Nunan and Bailey's (2009) categories of elicitation procedures, the pre-course questionnaire collected information about the students' background and expectations at the beginning of Course 1, and notes were taken at the beginning of Courses 2 and 3. The students were asked to complete an open-ended questionnaire with questions about their learning experiences at the end of C1. This was modified into anonymous feedback questionnaires at the end of C2 and C3. The production tasks, italicized under elicitation procedures (Nunan & Bailey, 2009) were collected in the form of written assignments during the courses. These tasks are detailed in the respective studies.

7.8 Quality control

"I am abnormally aware of circumstances." (Woolf, 1931/2000, p. 42)

Just like Bernard in *The Waves*, researchers need to possess a kind of abnormal alertness and awareness during the different steps of a research project. Moreover, quality control measures need to be taken in order to guarantee transparency and a high level of research quality. These issues are inevitable aspects of any research. In my view, steps taken to ensure the validity and reliability of the research process contribute to its clarity and depths by providing scaffolding to the researcher's work. Such safety measures ease the work of the researcher and help the readers. However, in qualitative case study research, reliability has to be approached carefully. In the context of classroom-based case study research, the expectation of finding the same results upon the repetition of the courses is less often an expectation as such research investigates the ways a certain pedagogical issue can be addressed, and it does so often in a revelatory way leading to emerging issues and solutions. These issues of validity and reliability are discussed, and then the construct of credibility is introduced below.

Among qualitative researchers, the issues of validity and reliability have been addressed in a series of taxonomies offering practical strategies to deal with potential weaknesses. The three basic quality concerns described by Dörnyei (2007) are insipid data, the quality of the researcher and anecdotalism (p. 56). Although the different dimensions addressing these and other concerns vary among researchers, reaching up to 20 different approaches (Cohen, Manion & Morrison, 2013, p. 179), the basic idea that quality measures need to be addressed is similarly approached. From the perspective of case study research in classroom contexts, the same measures can be taken as in qualitative research in general (Nunan & Bailey, 2009). In broad terms, the measures of validity and reliability need to be addressed in qualitative research.

7.8.1 Validity in qualitative research

Validity, the measure that characterizes whether the findings are accurate from the standpoints of the researcher, participants and the readers of the account (Creswell, 2007, p. 195) have been conceptualized as trustworthiness by Lincoln and Guba (1985) with four components to make up trustworthiness: credibility, transferability, dependability, and confirmability. With the right strategies taken within the research process, validity is described as the strength of qualitative research. In Maxwell's (1992), taxonomy of validity, five components have been proposed to ensure validity: descriptive validity, interpretative validity, theoretical validity, generalizability, and evaluative validity. In case study research, two aspects of validity have gained particular attention, namely external and internal validity (Nunan & Bailey, 2009). Out of the many approaches to validity and reliability, Yin's (1984) four critical tests of validity and reliability are often adapted by qualitative researchers as summarized by Nunan and Bailey (2009, p. 170), an approach I found informative to follow, but with the reminder that reliability and internal validity need to be approached carefully or they cannot be applied at all:

- reliability (demonstrating that the study can be replicated with similar results),
- construct validity (establishing correct operational measures for the concepts being studied),
- internal validity (establishing a causal relationship, whereby certain conditions are shown to lead to other conditions, as distinguished from spurious relationships),
- external validity (establishing the domain or population to which a study's findings can be generalized).

7.8.2 Reliability, generalizability and particularity in qualitative research

Reliability, the measure of repeatability refers to the degree of consistency with which instances are assigned to the same category by different observers or by the same observer on different occasions (Silverman, 2016). The demonstration of the operations of the study such as data collection procedures contribute to this replicability. In qualitative case study research, the task of checking the reliability is widely considered to be requested from the reader (Yin, 2003). In what follows, I reflect on the aspects of qualitative research that can be observed in terms of reliability measures.

First of all, reliability in qualitative research which focuses on the participants' perspectives and experiences has to be approached with careful consideration. Although students' experiences might differ in repeated courses, the procedures of the pedagogical approaches can be replicable with similar results based on the step-by-step procedures applied in the courses (in this research, see the Teaching-Learning Cycle and the systemic approach of genre-based pedagogy) and the content (detailed in the discussion chapters).

One major concern in qualitative classroom research might be the unique qualities and knowledge the teacher brings to the classroom experience and the students' similar background knowledge. Given the detailed, systemic choices made in the course design, the pedagogical procedures, course materials, the research in terms of course design, they can be adapted by other researchers. Previous research carried out in educational contexts based on the Teaching-Learning Cycle and genre-based pedagogy have informed each other and this particular research (Rothery, 1994; Martin & Rose, 2008; Rose & Martin, 2012). It is important to note that the question of adaptability should not be confused with reliability. In this sense, the reader of the study, as noted by Yin (2003) in connection with reliability, has to take steps in terms of the adaptation and recontextualization of the course content.

Both the pedagogical aspects of the course design and the data analysis were directed by SFLinformed genre-based approach and Legitimation Code Theory (Maton & Chen, 2016) also offer systemic, transparent data analysis procedures based on a systemic set of criteria and informed by previous research studies. With minor roles attributed to reliability and generalizability in qualitative research, the question of particularity is often raised (Stake, 1988; van Lier, 2005), leading researchers value the complexity and insider perspectives of this type of research. Duff (2008) even question the relevance of generalizability in case study research, and they point out that it is reminiscent of a different era and quantitative research expectations. On the other hand, Cohen and Manion (1985) underline the need for generalizability in qualitative research.

I agree with Nunan & Bailey (2009), who point out that the particularity (Nunan & Bailey, 2009) of the research can also become its strength as through the close-up view and thick description of this "bounded instance" (p. 161) helps the reader to gain a deeper understanding of the theoretical issues, the social context, the difficulties encountered, the solutions found and changes made during the research. As I mentioned above, recontextualization and adaptation are within the reader's purview.

7.8.3 Quality control strategies

Within all aspects of qualitative research, a collection of strategies assists the research to ensure validity. Dörnyei (2007) advises building up an image of researcher integrity by leaving an audit trail (a detailed account), providing a thick description of the contexts and the participants, identifying potential research bias and examining extreme negative cases. In terms of validity and reliability checks, he recommends respondent feedback and peer checking. To maximize the quality of the research, prolonged engagement and persistent observation are advised. Most importantly, different types of data triangulation are used in every approach within qualitative research, such as Yin's (2003), who notes four key types of triangulation:

- of data sources (data triangulation)
- among different evaluators (investigator triangulation)
- of perspectives to the same data set (theory triangulation)
- of methods (methodological triangulation).

An additional way of triangulation is participant triangulation, which was a significant one in this research. The comparison of the teacher's and the students' experiences during the courses informed the teaching process just as well as the evaluation of the data.

In this research project, specific measures have been used to address potential quality issues. First of all, as a participant researcher-teacher, I had to be reminded of my dual role and maintain a reflective attitude all through the process. Using a teaching journal helped this process during the courses. Apart from this journal, preparing lesson summaries for the students following the lessons on an online educational platform contributed to the persistent observation of goals, achievements and difficulties both for the students and me. A third component, the discussion of my teaching experiences with fellow researchers also became a weekly routine during this reflective practice. These measures helped me address potential researcher biases.

Within the particularity of the research, not only the fact that this project is a series of bounded cases needs to be taken into consideration, but the personal knowledge and background of the researcher. In my short reflection about becoming a teacher-researcher at the beginning of this thesis, I explained the influences that guided me in this process. All through the project, I reminded myself of the specialized knowledge that I bring to the courses.

The *thick description* of the context and the participants of the cases contributed to the internal validity or the research as well as its reliability. There is a sense of uncanny awareness which needs to be shared with the readers of case studies so that they can gain insights into an honest presentation of the research process. When the thick description of the context and processes is available, readers of the studies are better informed to adapt various aspects of the research to their own contexts and research objectives.

Prolonged engagement and the repetition of the same investigation in three different courses provide measures to ensure a higher level of reliability of the insights and findings. Not only was the research repeated with different participants, but it was also carried out over three consecutive semesters with enough time in between them for reflection and planning.

From the perspective of *peer checking*, I made conscious efforts to present samples of the different stages of the data analysis after different stages of the research process at various conferences all through the research project, and discussed them with fellow researchers who are familiar with SFL and LCT concepts. The presentation of the different stages of the research at conferences prompted fellow researchers to ask questions which revealed unaddressed issues and led to new perspectives on the data sets and their analysis. In terms of LCT analysis, I shared the translation devices with data samples with fellow LCT researchers, who gave me feedback on it, and I compared the translation device with other similar research studies in higher education. Three of the research studies, in a simplified format have also been published and in the publication process they have all undergone double-blind reviews.

Data, theory and methodological triangulation were also used all through the research project. In this process, the enactment of the research strategies and conventions of the Specialization and Semantics dimensions of Legitimation Code Theory have major contributions to the process. The creation of the translation devices to study the abstract concepts of knowledge practices, knowledge-building and semantic gravity ensures the quality and transparency of data collection and analysis.

In summary, the rich data collected and the thick descriptions give multiple perspectives on the development of the course content and tasks, the interaction between the teacher-researcher and the students, who became fellow researchers in the process. In terms of trustworthiness, this provides a degree of data triangulation, which addresses potential issues of construct validity and confirmability "because multiple sources of evidence essentially provide multiple measures of the same phenomenon" (Yin, 2003, p. 99). The strategies taken to address the potential issues of the research project are summarized in Table 22.

Table 7.22

Potential issue	Strategy used	Construct addressed
Quality and replicability of	Three case studies – multiple sources of evidence	Reliability in terms of pedagogical processes
analysis	For LCT Specialization and Semantics, develop translation device / external language of description	Reliability in terms of data analysis
	Researcher triangulation (e.g., discussion and presentation of findings at conferences, peer- reviewed and published samples from the data sets)	Reliability in terms of data analysis
	Thick description	Reliability, internal validity in terms of pedagogical processes
Credibility	Repeated cases (3 courses)	Construct validity and reliability
	Data triangulation (mixed data sets)	Internal validity
	Choice of theories and theory triangulation	Internal, external and construct validity
	Knowledge of the field	Internal validity
	Choice of theories and theory triangulation	Choice of theories and theory
Researcher bias or	Researcher journal to encourage reflexivity	Internal validity
influence	Use of translation device / external language of description in LCT Specialization and Semantics	Internal validity
	Discussion of findings with academic colleagues within the field of SFL and LCT at conferences and in private consultation	Internal validity

Strategies Addressing Research Quality Issues (Adapted from Blunden, 2016, p. 117)

7.9 Ethical considerations

A number of factors need to be addressed in educational research which involves information coming from the participants. This information is personal, professional and reflects the participants' emotional, social and educational status. For this reason, a number of ethical considerations need to be dealt with, as Dörnyei (2007) also points out. The following actions have been taken to ensure ethical practice. All of the participating students were briefed on the purpose of the research project and signed a written consent form (see Appendix A). All transcripts are de-identified, with names replaced by randomly generated initials. In addition, to minimize any possible risk, writing samples will be included only as small fragments in the chapter text, or in terms of themes in the appendices.

7.10 Summary

This chapter presented the research methodology of the case study and its various perspectives on multimodal literacy development in English majors. The research is approached as a kind of innovation that aims at initiating change in the classroom, the micro-level of educational contexts. The research was created in the tradition of qualitative case study research, and it examined multimodal literacy development with similar participants over three consecutive semesters in the autumn and spring terms of 2017 and autumn term of 2018. The research took place at the Department of English Applied Linguistics at the School of English and American Studies at Eötvös Loránd University in Budapest. The participants were either English teacher trainees or English Studies BA students between the third and final years of their studies. The data analysis was informed by qualitative content analysis, SFL-informed genre stage analysis, and the Specialization and Semantics dimensions of LCT. A wide range of data collection instruments were used to ensure depth of insights and credibility as well as the adaptability of the research. To provide assistance and transparency in terms of data analysis based on LCT constructs, I created translation devices which present the relationship between data samples and theoretical constructs.

This longitudinal observation of multimodal literacy led to the cyclical transformation of the research, and each research stage initiated new research questions which needed to be addressed in the following stage. This is how four different aspects of multimodal literacy are discussed in the following sections. Chapter 8 focuses on the topics, tasks, texts and pedagogical processes that contributed to multimodal literacy development. It also presents the enactment of the Teaching-Learning Cycle (Rothery, 1994) during the course. Chapter 9 discusses how exhibition visits became an essential part of the course on multimodal literacy development, and how they contributed to the shifts in the students' knowledge practices. In order to evaluate the students' changing knowledge practices, I relied on the Specialization dimension of LCT. Chapter 10 presents how the exhibition visit experiences were connected with L2 writing development, and it discusses the pedagogical procedures of review writing informed by SFL-informed genre-based pedagogy. This chapter also relies on an LCT construct, namely semantic gravity, which helped me observe changes in the students' writing attitudes. Finally, Chapter 11 focuses on the students' experiences in the three courses.

CHAPTER 8: Multimodal literacy development: Building a multimodal syllabus through topics, tasks, texts

8.1 Introduction

In this chapter I present the findings of the first study which aimed at gaining information about English majors' multimodal literacy development in the context of the three courses. Based on my previous teaching experiences and reading the literature of visuality and multimodality in second language learning contexts, I had already established the objectives for this course by 2017 September. During the first course these comprised the students' introduction to social semiotic multimodal theory, social semiotic understanding of language and learning, approaches to visual analysis of picture books, course books, comics and graphic novels, posters and other multimodal texts. Apart from these areas, this first course also included adaptation theory. I consider the first course as a pilot course which aims at paving the path to a better-informed course syllabus developed during the two following semesters. The experiences and observations during the three consecutive courses together informed the gradual development of the topics, tasks and texts, and the emerging themes of museum exhibition visits and the focus on the role of writing in multimodal literacy development. This chapter presents the topics, tasks and texts which proved to be the most beneficial during the three semesters, and it also discusses how the Teaching-Learning Cycle (Rothery, 1994) was used to design and integrate the different components of the course.

8.2 Research questions

The main research interest of this study was to gain information about the students' perspectives and experiences during the three courses to understand how different approaches to multimodal literacy and advanced language development can be integrated in course design. The following three questions are answered in this chapter.

RQ 1.1 What topics contribute to the students' multimodal literacy development?RQ 1.2 What kind of tasks support the students' multimodal literacy development?RQ 1.3 What kind of multimodal texts support the students' multimodal literacy development?

The research context, participants and data collection instruments were introduced in Chapter 6. Table 18 here is a reminder of the participants of the three courses, while Table 23 shows the data collection instruments and procedures.

Table 7.18 (repeated)

Time	Course category	Course title	Participants	Specialization	Grade
2017	Specialization in	Making	17	11 OTAK	5 th
autumn	Applied Linguistics	Meaning with		5 BA	3 rd
Course 1		Visual		1 Film Studies	
		Narratives		1 Erasmus	
2018 spring	Content-Based	Content-based	13	11 OTAK	2 nd and 3rd
Course 2	Language	Language		2 BA	
	Development	Development			
		through Art			
		and Museum			
		Texts			
2018	Specialization in	Making	17	15 OTAK	5 th
autumn	Applied Linguistics	Meaning with		1 MA	
Course 3	-	Visual		1 Erasmus	
		Narratives			

Participants of the Three Courses

Table 8.23

Structure of the Case Study 1

	Research questions	Data sources	Methods of analysis
Case study 1	RQ 1.1 What topics contribute to the students' multimodal literacy development?	 Students' written assignments and in-class work Teacher's notes Questionnaire filled in by the students 	Qualitative content analysis
	RQ 1.2 What kind of tasks support the students' multimodal literacy development?	 Students' written assignments Teacher's notes Questionnaire filled in by the students 	-
	RQ 1.3 What kind of multimodal texts support the students' multimodal literacy development?	 Students' written assignments Teacher's notes Questionnaire filled in by the students. 	-

8.3 Research methods

8.3.1 Research context

The research context of this study is discussed in Chapter 7.4.

8.3.2 Participants

The participants of this study are discussed in Chapter 7.4.

8.3.3 Data collection procedures and instruments

8.3.1.1 Multimodal texts

The text and image selection processes were informed by research in multimodal discourse studies (Jewitt, 2009; Kress & van Leeuwen, 1996; Page, 2010; Painter, Martin & Unsworth, 2012; Unsworth, 2006), arts and museum education (Housen, 2001), genre studies (Bateman, 2008; Martin & Rose, 2008), ELT materials development (Tomlinson, 2008) and children's literature in ELT (Mourão, 2016). Studies in curriculum (Mills & Unsworth, 2015) and syllabus design (Feez, 1998) were consulted, and I also relied on my own teaching and editorial experiences.

The title of the courses, *Making Meaning with Visual Narratives* and *Content-based Language Development: Visual Arts and Museum Texts* determined that most of the resources were artistic, narrative and museum-related in nature. This decision was informed by Kress and van Leeuwen's (1996) categorization of narrative and conceptual images. Mostly narrative images were selected, which construct representations of participants in actional, reactional verbal or mental events. They included children's picture books and illustrated books, online and offline museum resources, online and printed newspapers as well as other artistic posters and scenes from performances and films. Although the title of the course contained the term *visual narratives*, the selected resources were not only visual. As I have explained in connection with the course title, the choice of *visual* instead of *multimodal* was informed by the novelty of the theme in the educational context.

Most of the multimodal discourse studies analyze at least two semiotic modes in interaction (bimodal texts), and they avoid "purely visual graphical presentations such as paintings" (Bateman, 2008, p. 9). However, during this course, to build up awareness of intertextuality,

some narrative, literary and mythological paintings were included. Each lesson started with the discussion of a newspaper photograph (without the surrounding text first to inspire discussion), a famous painting or a poster (film or advertisement).

The units of analysis were single images (photographs and paintings), covers, single pages, double pages and whole books. In multimodal research, the basic unit of analysis is either the page (Bateman, 2008) or the double page (Painter, Martin & Unsworth, 2012). ELT picture book research (Mourão, 2016) includes both the peritext and the interior pages in analysis. From the perspective of the multimodal reading path within a book (Walsh, 2006), it was necessary to select whole books to illustrate their pedagogical affordances. The images and multimodal text types were selected based on their medium, audience, size and subject. The selected images and multimodal texts used during the courses can be seen in Appendix E. A sample selection of the images and multimodal texts are described below.

Paintings

- *Apple Picking at Eragny-sur-Epte* by Camille Pissarro (1888) was among the first picture description tasks because it represents a familiar autumn theme, and it is painted in the popular pointillist style.
- *Mirror of Venus* by Edward Burne-Jones (1877). This painting was chosen because of the mythological references that could lead to discussions of intertextual, literary and cultural references. During the lesson, this painting was discussed alongside two other Narcissus representations, namely *Narcisuss* by Caravaggio (1579-99) and a Deep Purple album cover called *Rapture of the Deep* (2005). See Appendix E for the three images.
- *Whaam!* by Roy Lichtenstein (1963). This image plays with different aspects of visual images and texts by imitating the style of a comic book strip. When the students first observe this image projected onto the wall, they are not aware of its original size and often assume that it is a comic book strip. Only when they are shown the proportional representation of the image with a viewer in front of it in Tate Britain do they realize that this is a large oil painting (1.7m x 4m).

Children's literature

- *Where the Wild Things Are* by Maurice Sendak (1963) is a children's classic, although it must be added that Sendak (Popova, n-d.) reinforced the idea that children's books are not only for children. This book, apart from the engaging narrative, exemplifies how page design and image-text relations affect the meaning-making process.
- Illustrations of the famous scene when Little Red Riding Hood meets the wolf in an illustrated children's book adaptation designed by various artists such as Sam Weber (n.d.), Catty Flores (2015), Joanna Concejo (2015) and Andrea Dezső (2012) for different audiences. These illustrations and double-page spreads contained different layers of written text over the full-color illustration. These illustrations helped students observe how the visual choices of an artist can alter the meaning of the same textual reference. See Appendix E for sample images.
- The children's book *Rosie's Walk* by Pat Hutchins (1968) is an often-used example (Painter, Martin & Unsworth, 2012) to explain diverging image-text relations (Painter et al., 2013). In this book, the verbal and the visual modes narrate different things, which causes excitement when reading the story. See Appendix E for sample images.
- The children's book *Where is My Hat* by Jon Klassen (2012) is an exemplary book on how colors, typography and vectors contribute to the development of a narrative. The surprising twists in the narrative amaze its readers, especially when they realize how visual clues and colors contribute to the narrative.
- The illustrated book *Jackson Pollock* by Fausto Gilberti (2015) presents the painter Jackson Pollock in a black and white series of scenes attempting to give answers to the secret of his painting style. This book illustrates how simple, bicolor design can be used to create a narrative.

Graded readers

- The graded reader edition of *Heart of Darkness* by Joseph Conrad (2013). This book helped students contemplate the visual stylistic choices made by editors and how these contribute to the story's atmosphere and the readers' text comprehension.
- The graded reader edition of *The Pickwick Papers* by Charles Dickens (2011) is also an example of a literary classic edited for language learners. The primary goal of using this book in class is to introduce the students to the process of writing illustration briefs. Based on illustrations in this reader, the students are requested to write their own briefs.

Museum exhibitions

• Museum exhibitions are approached as large multimodal texts in this thesis. See Appendix E for photographs taken at various exhibition visits during the courses.

Other types of multimodal resources

- Newspaper and magazine covers, front pages and pages: *The New Yorker, The New York Times, The Guardian, The Daily Mail, Elle, Frankfurter Allgemeine Zeitung.* These sources are used to illustrate different typographic traditions, page design, the reading path, image-text relations and page density.
- Road signs are used to introduce students to the semiotic work carried out during reading signs.
- Film posters and advertisements are used to illustrate image-text relations, graphic design and visual grammar.
- Cartoons exemplify image-text relations and the manipulation of the reading path.
- Memes are popular text types students are familiar with, and they can be used to illustrate diverging image-text relations, the cultural context and intertextual references.
- Websites (news and museum) introduce students to the semiotic modes of video and audio materials and the role of movement and sound in the meaning-making process.

A full list of all the multimodal texts and images used during the three courses can be consulted in Appendix E, where the multimodal texts and images used in all three courses are highlighted in bold. The ones discussed above are relevant for the discussion of the findings in this chapter.

8.3.1.2 Reading tasks

As discussed in Chapter 6, tasks are pedagogical activities which have a goal, are focused on meaning and have a clear outcome (Long, 2016). The set texts comprised introductory articles to multimodality, social semiotics, SFL, visual and multimodal analysis, adaptation theory, comics and graphic novels. Mapping the independent reading practices of the students was part of the objectives of the course. My assumption was that they were used to reading theoretical texts independently. The full list of reading tasks for each lesson can be consulted in Appendix B (Course 1), Appendix C (Course 2) and Appendix D (Course 3). In preparation for each topic, the students read a set of texts (either printed or online). The scaffolding the students received to guide them in the reading of these texts significantly changed during the three

courses due to my observations and the students' feedback on the difficulty of them. During Course 1, based on the assumption that the new theoretical concepts would be demanding for the students, I decided to ask the students to read the texts after the main ideas were discussed in class. The students' reported that they still found the texts difficult to understand and interpret on their own. During Course 2, given that the students were in lower years than the students in Course 1, I reduced the amount of reading tasks and concentrated on the introduction and discussion of theoretical concepts during the lessons. The students received two sets of glossaries which they consulted if any of the new terms were difficult to grasp. During Course 3, in order to help students with the understanding of the terminology, the students kept a concept glossary. Each week they were asked to consult two online glossaries, namely MODE (2012). Glossary of multimodal terms (https://multimodalityglossary.wordpress.com/, Retrieved 29.11.2020) and Key Terms in Multimodality: Definitions, Issues. Discussions, edited by Nina Nørgaard (www.sdu.dk/multimodalkeyterms, Retrieved 29.11.2020). The terms they had to define were related to the themes of the lessons and the reading tasks. Apart from this, providing the students with comprehension questions turned the reading tasks into practical tasks with a clear goal.

8.3.1.3 Observations

Two types of observations were conducted during the three courses, namely my own teacher's journal (See Appendix F for sample notes) and the online communication records with the students (See Appendix F for sample records). I kept my teacher's journal with notes and plans written down before, during and after the lessons (see. I also wrote reflections in digital documents, and I found that sharing my post-lesson observations with fellow teachers at the department and other multimodal researchers helped the reflection process. I also decided to write lesson summaries for the students after the lessons and share these with them on the virtual class platform. These summaries helped me organize my observations and made it easier for the students to follow the minor changes that were inevitable during the course due to its novelty. It was an important step to establish the difficult concepts, reflect on them, assign supplementary reading materials and offer explanations after the lesson.

Communication records with the students were collected on the online educational platform used during the course. That is where I shared lesson summaries and instructions with the students, and they could comment on these messages by asking questions (see Appendix F for a lesson summary written for the students). Such platforms are ideal for quick communication and feedback purposes. For example, the students were asked these questions:

- Please look at the syllabus and write down the name of the topic that you would like to revise next time. (Either you have a specific question or you find it generally difficult.) Do ask questions if you can. Otherwise just write down the topic.
- 2. The theme of the next session is "Graphic design: cover, double spread, layout, typography". Do you have any specific questions that you would like to ask regarding the topic? Any special interest? Please do write a question or two.

8.3.1.5 Elicitation procedures: pre- and end-of-course questionnaires

During Course 1, the students filled in an open-ended questionnaire at the beginning of the course in English, which consisted of four questions about themselves and one picture description task with three scaffolding questions based on the VTS image discussion questions (Yenawine, 2013) introduced in Chapter 6 (see Appendix F for the questionnaire). In developing this instrument, I consulted two other researchers. The questionnaire contained the following questions:

Box 8.1

Pre-course Questionnaire Questions: Course 1

- 1. Who are you? Please write a short introduction.
- 2. What are your strengths in English?
- 3. What would you like to improve?
- 4. What are your expectations of this course?
- 5. Please write about the picture answering the three questions below.
 - a. What's going on in this picture?
 - b. What do you see that makes you say that?
 - c. What more can we find?

During Courses 2 and 3, these questions were discussed in class during the first lesson as I noticed that the students can benefit from listening to each other and this discussion also worked as an ice-breaker. I kept notes of each of the students' introductions and expectations in my teaching journal.

Another data collection instrument was the end-of-course open-ended questionnaire. At the end of Course 1, this questionnaire consisted of two parts which served as an instrument to receive

feedback about the students' reception of the course and their application of the course content in another research context (see Appendix F for the questionnaire). The questions about the students' opinions can be seen below, and the part that asks about the research plan can be seen in the Production tasks section below.

Box 8.2

Please write a paragraph about your experiences at this course answering the following
questions in a coherent text.
a) What did you learn during this course?
b) What did you like most about it?
c) What would you change about it?

At the end of Courses 2 and 3, these questions were modified in a questionnaire the students filled out anonymously after the last lesson (see Appendix F for the questionnaires). The questions of this questionnaire can be seen in the box below. In this case study, the answers given to Questions 2, 3, 4 and 6 (in bold) informed the research focus. Questions 1, 5 and 7 informed other case studies discussed in Chapters 9 and 11.

Box 8.3

Post-Course Questionnaire Questions: Course 3

- 1. What were your expectations before the course?
- 2. Which tasks did you enjoy the most? Why?
- 3. Which tasks did you enjoy the least? Why?
- 4. In what ways do you think the course has helped you to learn something new? Specify at least three new things you have learned during the course.
- 5. In what ways have the exhibition visits contributed to your learning?
- 6. What did you like about the course?
- 7. 7. What would you change about the course?

8.3.1.6 Receptive tasks

Each lesson started with a viewing task during which the students were guided in description of an image or a multimodal text. These viewing tasks were first aided with the questions used in Visual Thinking Strategies (VTS) lessons (Yenawine, 2013):

- What's going on in this picture?
- What can you see that makes you say that?
- What more can you find?

These descriptions were gradually supported with different types of visual and multimodal analysis through reading tasks. Most importantly, Jewitt and Oyama's (2001) exemplary poster analysis enacting social semiotic theory, Kress's (2000) short analysis of student text production and van Leeuwen's (2017) course book illustration analysis helped the students become familiar with social semiotic multimodal analysis. The analysis of a novel, a book cover, a website by Walsh (2005) introduced the students to multimodal reading. Apart from these analytical articles, the students also read reviews of graphic novels (Wolk, 2012) and exhibitions. The study of museum websites aimed at learning about the linguistic features of captions and labels.

In order to help the students' understanding of new theoretical and analytical approaches, after Course 1 I introduced video materials such as the video analysis (Harris & Zucker, 2012) of the painting *Mariana* by Millais (1851) and an example of formal analysis (Harris & Zucker, 2017). By Course 3, I also relied on an introductory video interview to multimodality with Günther Kress (Bezemer, 2012). Although it is not common to give audio materials about the topic, in preparation for the first exhibition visit about comic books, the students listened to a podcast about speech bubbles (99%pi, 2018).

8.3.1.7 Production tasks

Apart from the receptive tasks, all through the three courses students completed a series of speaking, writing and picture research tasks. The written assignments during the course were repetitions of image descriptions using the same VTS scaffolding questions as introduced in the open-ended questionnaire. The picture research task focused on the notion of salience and image-text relations; two terms introduced in Chapter 3.

Description tasks

During the lessons a wide range of images was discussed, but not all of them were used in written image description tasks. The full list of images used during the courses is available in the Multimodal texts section of this chapter.

Research tasks

These tasks were inspired by my editorial and teaching experiences. Having worked closely with image researchers, and having had to find images and texts for lessons, I noticed the

necessity of a "mirror" exercise, and instead of simply describing the multimodal and intermodal aspects of texts, the students need practice in noticing them. The first image research tasks engaged students in searching images that illustrate the concept of *salience* based on the instructions in Box 4. In Courses 2 and 3, only the part that focuses on salience was kept as a home assignment, and the circumstances and setting were discussed only in class.

Box 8.4

Course 1 Research Task 1 guidelines

Please collect images which illustrate salience and upload them to Edmodo. Write a few sentences about each image to explain how they illustrate salience.

Salience through

- size,
- place in the composition,
- contrast against background,
- color saturation,
- conspicuousness,
- sharpness of focus,
- psychological (human face, figure)

Circumstances and setting

- participants overlap in foreground
- setting is less shown in less details
- setting is muted/desaturated

The second image research task in Box 5 asked students to find examples of interesting imagetext relations discussed in class based on any chosen taxonomy presented in their readings, for example McCloud's (1993) categories. Students could take photos in their own environments, find film posters, advertisements, book and newspaper illustrations, etc.

Box 8.5

Course 1 Research Task 2 guidelines

PICTURE RESEARCH TASK 2: IMAGE-TEXT relations

Collect at least three examples of image-text relations listed in the articles discussed in class (Martinec & Salway, 2005; McCloud, 1993; Painter, Martin & Unsworth, 2012). Please add some sentences about the image-text relations and why you find them interesting. Use terminology from one of the discussed taxonomies, for example the ones below from McCloud (1993):

Image-text relations

- word-specific
- picture-specific
- duo-specific
- additive
- parallel
- montage
- interdependent

Illustration briefs

During Course 2, I introduced the task of writing illustration briefs based on famous literary scenes in class. Although the students did not explicitly mention these tasks in their responses, they became awareness-raising tasks which help students think like an editor and understand the decisions that might go into a book illustration. My assumption is that since there was only one occasion for this task, the students might not have remembered it as well as the other tasks. This task demands complex literacy skills, including knowledge of the cultural, geographical and historical context, the relationship between image and text, and the selection of crucial scenes in a literary work. This type of task activates new knowledge based on a familiar text chosen by the students. After discussing model illustration briefs, and jointly constructing one in class, the students were asked to write their own brief without sharing information about the title or the scene and asking their peers to guess those.

Guided book discussions

In each course, a full lesson was dedicated to the discussion of various picture books and illustrated books which included children's books, illustrated fiction, graded readers for language learners, comic books and graphic novels. These sessions provided ample opportunities for the students to become familiar with a wider range of book types and for the teacher to observe the students as they engage with these books. In this sense, they were also meant to scaffold students' content and linguistic knowledge.

First, a selection of about 30 books was presented to the students, and one book is used to model a book review. After viewing the peritext and introducing the author and the significance of the book, the images and image-text relations are described. The target audience of the book and the potential use of the resource in language learning and literacy development are also discussed. Following this model presentation, each student is asked to choose a book for reading in class. The students present and review the book in pairs, and it gives the teacher the chance to monitor their interactions. At the end of the session, a few exemplary book presentations are shared with the whole group.

Research plans and presentations

At the end of Course 1, as a final assignment, students wrote a short reflection essay about their learning experiences and prepared a research proposal which concerned the analysis of a multimodal text of their own choice. This final task was better organized in Courses 2 and 3,

and the students were requested to prepare two presentations (Course 2) and one presentation (Course 3) by the end of the course, using the concepts and analytical approaches studied during the course.

Box 8.6

Course 1 Research plan instructions

Please write a short text about your proposed research topic based on your course experiences and reading. Answer the following questions.

- a) Which texts and/or images would you like to analyze?
- b) What would your two research questions be?
- c) What analytical tools and theoretical frameworks would you use?
- d) What literature would you use?

One quality control issue with this last question that needs to be taken into consideration is that due to the changes made to the final task, it could not be administered anonymously. However, the honest reflection the students' shared with strong opinions made me notice that they appreciated the fact that they were treated as fellow researchers in this exploratory study. This aspect of the course was taken seriously by all participants, and since the course some students have contacted me with further feedback and reflections.

During Course 2, students were asked to choose an artist and an exhibition (not only art) or museum and prepare presentations of each of these topics. This meant that there were 26 student presentations of 5-10 minutes during this course. These tasks were considered necessary because an important aspect of the course was the development of presentation and speaking skills. At the end of the course, the students were requested to hand in an edited version of all the writing and research tasks they had worked on during the term. This portfolio was requested in a booklet format with a cover, contents and edited pages.

During Course 3, because of the time constraint, the changed focus of the course (theoretical aspects and pedagogical uses of social semiotic multimodality), the students prepared only one presentation but this time they were asked to choose, analyze and reflect on the pedagogical potential of a multimodal resource.

Writing tasks

Apart from these tasks, a series of longer writing assignments such as recounts and reviews were essential components of the production tasks These are discussed in detail in Chapter 10.

8.3.2 Data analysis methods and procedures

The data sets presented in Table 24 were analyzed during and after each course. Several cycles of reading the communication records and my teacher's journal kept me informed about the difficulties the students faced during the course and the challenges I had to solve as a teacher. Appendix G contains sample coding and analysis of the students' answers given in the questionnaires during the three courses.

Table 8.24

Data collection techniques	Date source	Data management	Data analysis procedures
1 Documents	Multimodal texts and reading assignments	Data folders created (digital) Create list of multimodal texts; Create a list of set texts Name and number multimodal texts, e.g., Narcissus P1 (Narcissus images, first picture)	Describe sets of multimodal texts Categorize sets of multimodal texts according to analytical/theoretical exemplification
2 Observations	Teacher's notes and reflections Online record of communication with students	Data folders created (manual) Data folders created (digital)	Describe the observations to contribute to the description of the case and its context Find patterns in the teacher's notes and the students' communication that can be categorized
3 Elicitation tasks	Open-ended questionnaire end-of-course	Handwritten records transcribed and organized with digital records in folders Students' names were anonymized, e.g., C1_S1 (Course 1, Student 1)	Describe students' answers and categorize them to establish patterns
	Description tasks	Handwritten records collected and organized	Describe students' visual analysis, note down references to analytical approaches
4 Production tasks	Illustration brief task	Teacher's notes	Notes taken during the lesson
	Students' research plans	Data folders created (digital) Students' names were anonymized, e.g., C1_S1_RP (Course 1, Student 1, Research plan)	Read the research plan and note reference to theoretical concepts and analytical approaches
	Students' presentation topics	Data folders created (digital) Students' names were anonymized, e.g., C2_S1_P1 (Course 2, Student 1,	Notes taken during the in-class presentations Find references to of theoretical concepts and analytical approaches

Data Collect	ion and Analysi.	Procedures	in Case	Study 1
				~~~~

As I was reading the students' answers at the beginning and at the end of the course, I was looking for patterns in their likes and dislikes during the lessons. As I had mentioned above, the fact that the students were informed about their role in the research process guaranteed a certain level of responsibility on their part, which they voiced during the lessons and in their final feedback.

When I was reading their picture descriptions, presentations and research plans, I looked for patterns in their use of social semiotic multimodal theory, for example, references to a type of image-text relations, a concept to analyze visual grammar such as *gaze*, *distance* or *salience*. I was interested in seeing if the students can recontextualize these analytical terms in new contexts in their research plans carried out independently. Then I compared these notes with the students' final feedback to understand if my observations about changes in multimodal literacy and their own experiences overlapped.

My notes and the communication records kept online alone with the students' feedback helped me analyze and revise the set texts for the reading list as well as the selected multimodal texts for future courses. This process was invaluable as it helped me see the most effective support materials. These first readings happened during the courses, and after some weeks, I returned to the texts to read them again from a distance. In the section below, I present and discuss my findings in response to the three research questions.

#### 8.4 Findings and Discussion

#### 8.4.1 RQ 1: What topics contribute to the students' multimodal literacy development?

From the beginning of the courses, based on the students' written and spoken expectations, I can establish that mostly their personal interest in the visual arts (including films, comics, photography, contemporary art, design and fashion) motivated them. There was no indication of their knowledge of social semiotic theory, multimodality, adaptation theory or a wide-ranging art history training. However, the students had studied cultural and literary theory, linguistics, and some of them had a relationship with some sort of art (illustrations, dance, poetry). Based on such preliminary investigations and mapping the students' interests and experiences, the necessity of a theoretical framework and guidance in multimodal analysis became evident. Tapping into the students' interests and past and everyday experiences was an important aspect of choosing and presenting the topics.

The overarching theoretical framework for each of these topics was social semiotic multimodality and its connection with language with special attention paid to the role of context and analysis guided by the metafunctions in multimodal analysis (Kress & van Leeuwen, 1996). At the end of Course 1, the students' feedback and my own observations informed me regarding the topics that needed to be included in future courses. The students reflected on their own experiences at the end of the course, giving insights into their favored topics. The complete texts can be consulted in Appendix G, and Table 25 presents the number of students who mentioned each topic in their end-of-course questionnaire answers. In their answers, the students showed explicit appreciation of the relevance of social semiotic multimodal analysis, often by writing about the role of visual grammar in their new perspectives on multimodal texts, for example:

"I learnt a lot about how we can approach a picture or a text. I found it really interesting how much we can find out about a simple picture with the help of visual grammar." (C1_S11)

"During this course we also discussed multimodality and multimodal reading, which is very important nowadays because multimodal texts need to be read in a different..." (C1_S14)

"Now I know (at least) that there are several ways to analyze a picture and what I really liked was that through this course pictures are very similar to literature for me." (C1_S15)

As I introduced in Chapter 2, an advantage of the social semiotic approach to language and other semiotic resources is that its roots can be found in the functional perspective on language, which makes it easier to grasp for students who had not studied multimodality before.

## **Table 8.25**

Course topics / Course 1	Frequency (number of students / 17)
Social semiotic multimodal	14
analysis (including visual	
grammar)	
Comics	5
Pedagogy	4
Image-text relations	4
Picture books	3
Multimodal reading	2
Adaptation	2

Students' Favored Topics during Course 1

Although the students in Courses 2 and 3 were not asked explicitly to reflect on their most favored topics, their end-of-course questionnaire answers reveal reflections on similar topics.

It is important to note that the students' enjoyment of different topics is closely connected to their usefulness and the new discoveries they made using them. In Table 11, the most favored topics are listed for each course with their frequency numbers. First, I coded the students' answers with descriptive codes, and then categorized and compared to the topics which were related to the course topics. When making these connections with favored course content and course topics, I also relied on my observations. The detailed students' answers and their analyses can be consulted in Appendix G. The most useful and favored topics can be categorized in four groups: (1) multimodal perspectives, (2) visual grammar/image-text relations, (3) teaching-related questions, (4) adaptations, comics and picture books as presented in Table 26 with examples from all three courses.

# **Table 8.26**

Most Favored Topics During the Three Courses with Quotes from the Data

Торіс	Interpretation of findings
multimodal perspectives	The need for theoretical background for analysis
visual grammar / image-text ralations	The benefits of visual and multimodal metalanguage
	multimodal perspectives visual grammar /

Quote from data	Торіс	Interpretation of findings
"I prefer to talk about teaching-related questions in general, so I liked these discussions the most."	teaching- related	The enactment of theoretical frameworks needs to be
(C1_S5)	questions	made visible
"It helped me to organize and analyze visual elements		
to be used for teaching." (C3_S4)		Changes in the students' meaning potential
"It gave me a new perspective that I can use in my life,		
for example to put together the puzzle's pieces when I		The students' awareness of
plan a lesson, and use it in communications, as well.		recontextualisation
When I think about my future lessons, I plan to build		
in some of these aspects." (C3_S7)		
"When we talked about comics and adaptations were more interesting for me." (C1_S3)	adaptations, comics and picture books	These texts contribute to making intertextual links
"My favourite exercises were the ones where we	picture books	They link multimodal
looked at picture books, comics." (C1_S6)		analysis and cultural studies
looked at picture books, connes. (C1_50)		unarysis and culturar studies
"Discussing picture books and comic books is an		The enactment of theoretical
interesting topic." (C1_S7)		frameworks needs to be
		made visible
"What I liked most about the course is when we		
discussed adaptations." (C1_S14)		
"Comic books can and will be used as a learning tool." (C3_S9)		

## **Multimodal perspectives**

The topics listed by the students in Table 26 indicate the impact of multimodal social semiotic theory and how such an explicit analytical approach helped transfer their awareness of multimodal resources and make connections between various semiotic systems. The initial, introductory lessons which focused on linguistics – something the students were familiar with – made it easier to introduce them to a new, comprehensive framework. In this learning process, the topics of visual grammar and image-text relations informed by Kress and van Leeuwen (1996) and in Course 2 and 3 by Jewitt and Oyama (2001) guided students into this whole new field. They gained new perspectives on familiar texts and became more aware of how these multimodal texts influence them.

## Visual grammar and image-text relations

As the students duly noted, they are surrounded by images and multimodal resources both at school and in their everyday environments. However, without the right words, they cannot articulate their observations, and meanings are lost or hardly revealed in their engagement with multimodal texts. These right words can be obtained by building knowledge of descriptions

and analytical processes. I found that vocabulary building equals knowledge building, and the explicit language of multimodal analysis helps students notice the intertextual and interdisciplinary nature of their own experiences, learning and future teaching. Apart from the overview and practice of visual grammar, an important area of development was the study of *image-text relations* and the *reading path* of multimodal texts. The discussion of the importance of labels and texts in a museum based on linguistic research (Blunden, 2017) and the study of reading paths (Walsh, 2005) emphasized the importance of written language in the interpretation of multimodal texts.

#### **Teaching-related topics**

Teaching-related topics also emerged from the students' answers and the list of favored topics by many students, especially in Courses 1 and 3 as in these groups the students were already doing their teaching practice in various secondary schools. This illustrates that the recontextualization of theoretical ideas and analytical knowledge in their pedagogical field is an important step that needs to be addressed during these courses.

#### Adaptations, comics, and picture books

The diverse choice of picture books, adaptations of well-known stories, comics and graphic novels contributed to their learning experience and engagement during and after the lessons. Reading about adaptations in the texts of Hutcheon (2006) and Séllei (2017) brought the idea of intertextual thinking closer to the students based on my own observations and their own research proposals and presentations at the end of the course. During Courses 1 and 2, the topics of comics and graphic novels gained special attention because of a whole lesson (Course 1) and an exhibition (Course 2) dedicated to comics.

#### 8.4.2 RQ 2: What kind of tasks support the students' multimodal literacy development?

This section presents the most successful tasks based on my own observations and the students' feedback. The detailed discussion of these tasks follows Tables 27 and 28 below. The emerging theme of the exhibition visits and their surrounding tasks have grown into a significant aspect of the course development, and they are addressed in Chapter 10 in detail. Table 27 summarizes the trends in the students' answers in terms of the mentions of favored tasks in their end-of-course questionnaire feedback. For the sample coding of the students' answers to open-ended end-of-course questionnaires in the three courses, consult Appendix G.

# **Table 8.27**

	Course tasks	Frequency (Number of students / all students)
Course 1		`,,
Course 2	exhibition visit	4/7
	review writing	2/7
	research tasks	2/7
Course 3	description tasks	7/12
	exhibition visit	6/12
	writing	3/12
	research tasks	2/12

Most Favored Tasks During the Three Courses: Number of Mentions

In Table 28, quotes from the students' answers give insights into their thoughts about the different types of tasks, and my interpretation of these findings focus on the pedagogical aspects of these tasks.

# **Table 8.28**

Most Favored Tasks During the Courses

Quote from data	Task	Interpretation of findings
"I especially liked the lessons when we talked	Description	The significance of collaborative
about pictures and had to describe them."	tasks both oral	dialogues (group discussions)
(C1_S7)	and written	
"I mailer liked that we triad to analyze mistures		The need for modelling analytical
"I really liked that we tried to analyze pictures and paintings during the seminars, although		processes and showing students how theory works in action
they were challenging in the beginning (at least		theory works in action
for me)." (C1_S15)		Aspects of sociocultural theory: the
		importance of meditation and
"The picture and painting analysis as that is		scaffolding in teaching
something that is based on logic and makes my		
mind work like a puzzle." (C3_S8)		The Deconstruction phase of the
	<u> </u>	Teaching Learning Cycle is essential
"What was really useful about this was the	Group	Doing informed shout poors' animions
discussion after. We listened to each other's	discussions	Being informed about peers' opinions contributes to learning
ideas and a process emerged and that is when I learned a lot." (C1_S7)		contributes to rearining
		Aspects of sociocultural theory: the
"Because I really enjoyed listening to all those		importance of meditation and
ideas, impressions, and questions that came up,		scaffolding in teaching
and it was great to see how differently we		
started to look at the pictures once we already		
learnt some parts of visual grammar."		
(C1_S11)		

Quote from data	Task	Interpretation of findings
"I really enjoyed that we could search for our own images when looking at these aspects." (C1_S10)	Research tasks	Independent task – theory in action
"Presentations and research tasks (salience, intertextuality) enabled to do guided individual research, present it. Made the class more bonded." (C2_S3)		
"I really enjoyed the picture research tasks. I spent hours with the selection of the pictures because I started to analyze what I found mentally. So, the things that we learned made me watch and think in an absolutely different way." (C3_S11)		
"My favourite exercises were the ones where we looked at picture books, comics, etc." (C1_S6)	Book discussions	
"I especially liked the lessons when we talked about pictures and had to describe them. Discussing picture books and comic books is an interesting topic and I think it can be easily brought into the classroom as well." (C1_S7)		

## **Description tasks**

Each lesson began with image and multimodal text descriptions in speaking or writing led by the teacher. The description tasks became essential parts of the whole course with various focus points during each lesson. The development of descriptive skills is of utmost significance in the development of multimodal literacy skills. Instead of giving personal responses and talks about subjective preferences or allusions in connection with the texts, students were trained and guided in different approaches to describe them in speaking or writing. The development of descriptive skills contributes to writing reviews and critical interpretations.

Initially, the students were asked to first write about the images individually or join in a group discussion of the texts. However, as Quote 2 in Table 28 shows, the students sometimes found these tasks challenging. In order to deal with the difficulty of responding to images in speaking individually, I gave more time to reflect on the images either individually or in pairs before discussing them in class. By Course 3, in the case of complex images, students were first asked to take notes about a projected text, which was then either modelled by the teacher or discussed in class. The introduction of this small step resulted in differences in terms of the success in

this task during the three courses. The students' immediate performance became more confident and interactive by Course 3.

The initial guiding questions were based on the inquiry-based art education approach Visual Thinking Strategies (e.g., Yenawine, 2013), and they provided scaffolding for inexperienced viewers to engage with the images. These three questions are "What's going on in the picture?", "What makes you say that?" and "What else can you find?" (p. 25). These questions allowed students to rely on their own perceptions and experiences during the descriptions and encouraged students to look for a story, use visual clues to justify their statements, and look for more details. However, for conceptual knowledge building, the students needed a more complex framework to access visual and intermodal meanings as also pointed out by Blunden and Fitzgerald (2018), who comment on the VTS approach as the "three standard questions to draw ideas and perceptions from the visitors but which explicitly prevents educators from introducing knowledge and context into the discussion" (p. 201).

An important step in preparation for the description tasks was the teacher scaffolding of description and analysis. The students reported that this helped them with learning more about the analytical approaches. Modelling was present not only through the teacher's monologic and dialogic description of the texts, but also through reading and viewing assignments, which presented different descriptive methods such as formal analysis, iconography, and visual anthropology, students read analyses enacting the social-semiotic approach (Jewitt & Oyama, 2001; Blunden, 2017).

After the introductory lessons to social semiotic multimodal analysis, instead of talking about their own observations, the students were prompted to rely more on looking at the multimodal texts first through their contexts and purpose, and then reflect on representational, interactive and compositional meanings (Kress & van Leeuwen, 1996) so that they could engage directly with the multimodal texts, using the shared visual and multimodal metalanguage studied in class. To help them with this, description tasks focused on key concepts from multimodal analysis (Kress & van Leeuwen, 1996/2006; Jewitt & Oyama, 2001) such as narrative structures, the positioning of the viewer, social distance, vectors and gazes, salience and information value in multimodal texts.

To summarize the pedagogical background work as already indicated in column three of Table 29, I found that when students feel insecure or less prepared to describe images and multimodal texts, the most effective ways to ease them into interaction were:

- modelling descriptions,
- providing prompts,
- asking them to first discuss the texts in pairs,
- and asking them to take notes first.

To illustrate the changes in the students' written descriptive skills, texts by four students (two sets of examples from two students in Course 1 and Course 3) have been selected and presented in Appendix G. The analysis of these student texts shows shifts in their reliance on narrative description and the use of multimodal metalanguage and reference to course topics in the progression of the descriptions. There are signs of development in each of the students' descriptions. The two short texts in Table 29 were written by a student in Course 3. Column 1 presents the students' descriptions, and Column 2 shows my comments on the data in terms of explicit use of multimodal knowledge.

# **Table 8.29**

Course 3 Student 2 Description 1	Comments
Honestly, I don't know. It is a perfect example of an absurd work, it might not have something exact behind it, it is only showing some kind of emotion through colours and lines. I believe it is about a moment, when everything is a little chaotic, and crowded, and tiring, but it is still beautiful together, and somehow, as a complex picture, also calming. I chose it because I like Kandinsky and his work of absurd, I like the idea of absurd, and I get always really nervous when I have to choose something I really like, and since nothing came to my mind, I went through my notes and found this work. (The name of it.) Since I found a note about this painting, there must be a story as well. On my first days of Erasmus (in France), the first exhibition I went to was Kandinsky's. And I took notes of all the works I truly enjoyed. And therefore, all his works remind me of my time in France and all the great mixture of emotions come back.	Reflections and personal response. Flow of ideas.

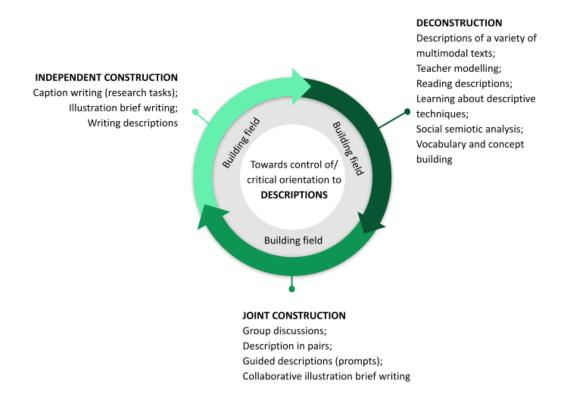
# Student Texts at the Beginning and End of the Course

Course 3 Student 2 Description 2	Comments
The "Csellózó nő" is an oil painting by Róbert Berényi, a Hungarian painter, who captured his wife while playing the cello. There is the woman in front of a dark background looking at her own movements, offering the viewer a possibility to follow her look's direction as well. Her bright skin's salience attracts the attention making her and her feelings - while experiencing the moment - the most important element on this painting. The contrast of the red and white colors create the image of this woman being the living example of beauty - could refer to snow white - and her beauty lies in her playing the instrument. All her emotions are reflected on music and what music makes her experience. Her posture and beauty also display the painter's emotions towards the girl, love, music and beauty are the main themes of this painting.	Well-structured description with use of semiotic concepts: look's direction (gaze), salience, colours.

The use of semiotic multimodal concepts for example, in Table 29, the reflection on the gaze, salience, color contrast, posture and size helped students describe and evaluate the texts in a more structured, concise and meaningful way. They also make intertextual references and deductive assumptions about the meaning of the text, always giving proof of the multimodal content. These description tasks are integrated through the stages of the Teaching Learning Cycle for the development of knowledge about a text type or genre. Descriptions are typical stages of reports and text responses (such as review, interpretation or critical response), and in addition to providing a practical skill to the students, they also prepare them to write such genres. Figure 14 (see next page) presents how different steps in description tasks correspond to the stages of the TLC (Rothery, 1994) and how the stages of the TLC were adapted for description tasks.

# Figure 8.14

Descriptions Within the Teaching Learning Cycle



#### **Group dialogues**

As I have argued in line with sociocultural approaches in Chapter 2, collaborative dialogues (Wells, 1999, 2007) and discussions contribute to knowledge-building and skills development. The students' positive feedback on various discussions reflects these benefits. They found them both enjoyable and useful for several reasons. First, mediated learning takes place during these sessions through the teacher's guidance, the peers' interactions, and the analytical processes provided by readings on multimodality. Second, through an unfolding dialogue, students receive feedback on their analysis and interpretation both in terms of language and concept use. Indeed, the main feature of the TLC, "guidance through interaction in the context of shared experience" (Martin, 1999, p. 26) can be observed in these discussion tasks. They contribute to building knowledge about the topics of the course, and they also function as Joint Construction tasks during which descriptions of texts are co-constructed. Based on the development of the collaborative dialogues over three courses, in Table 30 I present a set of scaffolding questions which help the viewing, analytical and descriptive process of various

texts. The first step, "Activating prior knowledge" integrates the VTS approach, while the steps of setting context and the focus on ideational, interactive and compositional (multimodal/intermodal) features contribute to the Deconstruction stage of the TLC in preparation for the descriptions.

# **Table 8.30**

Step 1	Step 2	Step 3	Step 4	Step 5
Activating prior knowledge	Setting context	Focus on ideational meanings	Focus on interactive meanings	Focus on compositional meanings
What's going on in this image/text?	Where might you see this image/text?	What is this image/text about?	Who might view/read it?	What is the role of language in the text?
What can you see that makes you say that?	What is the story of this image/text?	What's the purpose of this image/text?	What is the relationship between the image/text and the audience?	What is the role of images in the text?
				What is the relationship between visual and verbal elements?
				How does the written text/image contribute to the meaning?

C (C 11)	$\mathbf{O}$ $\mathbf{C}$		1 4 1 .	
Scattolaing	Questions to Sur	port viewing	ana Anaivsis c	of Multimodal Texts
2000,000000	guesnons to sup			<i>j</i> ====================================

## **Book discussions**

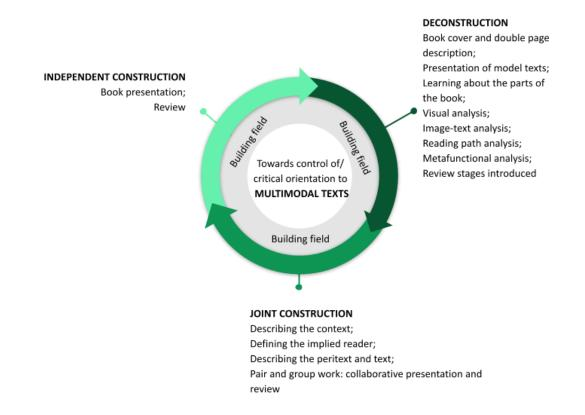
The book discussion session was a special type of group discussion in this course. After the overview of typographic meaning, page layout and reading path, a lesson was dedicated to the shared reading and analysis of picture books and illustrated books, in a workshop-like manner. Students could share their own books and read the ones selected by the teacher. The comparison of various book covers and illustrations of the same narrative exemplified how the design of multimodal texts are "staged, goal-oriented social processes" (Martin & Rose, 2003, p. 6), just like any other genre. As a final step, the students were asked to present and review a book either orally in pairs or in writing, thus arriving at the individual enactment of the discussed theories. This session became one of the most popular, practical and beneficial lessons based on the

students' feedback (all students mentioned their positive attitude towards book discussions) and my own observations with the students.

In conclusion, these experiences indicate that book discussions build on previously gained knowledge during the course, tap into the students' childhood reading experiences, and allow students to see how theory and analysis work together in a published book. A motivating factor is the variety of books used during this session as it makes choices appealing and engaging. This session also contributes to the Building field about multimodal texts in general with a specific focus on the Deconstruction of visual and image-text relations in illustrated books. By providing a framework to present and review these books in class, this task also prepares students for the subsequent lessons about text responses focusing on review writing. In its entirety, the session functions as a full TLC with the different stages presented in Figure 15.

# Figure 8.15

Book Discussions Within the Teaching Learning Cycle



#### **Research tasks**

One introductory lesson to visual grammar focused on *salience*, an important element of compositional meaning. After the first lesson on visual grammar, the students completed a research task looking for images with different instances of salient features (Kress & van Leeuwen, 1996, p. 201). The development of these analytical skills demanded the learning of new vocabulary both in conceptual and pragmatic senses. The simple memorization of new terminology such as *compositional meaning, information value, salience, saturation, center* and *margin* did not suffice in this task. By doing research on various platforms, the students had to operationalize these terms, recognize how they were realized in various publications, and then choose the most suitable images to complete the task. The task also included a writing element as students had to write captions for the images. During this process, they also reflected on the usability of the images for teaching purposes. Both the metalanguage provided by SFL, specifically the terms of the *metafunctions* and the language of description studied in social semiotic visual analysis were used during the discussions.

The introduction of concepts such as salience or framing transformed the way students observed texts around them, and this change was observable both in their written descriptions and online discussions in subsequent lessons. The relationship between themselves as viewers and the inner qualities of an image was a difficult pedagogical challenge in this respect. Some of the students' difficulties were reminders that although the students were advanced language learners, there was a need to become familiar with different word forms in context. For example, students often assumed that *salience* is an inherent quality of an image, and they needed to be reminded of the role of the interpretative process, and discuss that salience is both something the reader/viewer perceives and the creator of the images aims to influence. This task contributed to the students' language and conceptual development simultaneously. For example, it was important to illustrate the different uses of the word through example sentences such as "In my view, Little Red Riding Hood's red cape is the most salient detail in this double page, indicating the significance of the character and the symbolism of the color red" (example from group discussion). After the introductory lessons, students were more confident to use the term, and they described images using the new concepts, for example "The lady in the blue dress is the most salient figure because of the colour of her dress and her body position" (reference to *The Mirror of Venus* by Edward Burne-Jones, 1877).

The second research task focused on image-text relations, and students were asked to find interesting examples of intermodal relations either in comics, film posters, advertisements, picture books and so on based on the image-text taxonomies discussed in class (Martinec & Salway, 2008; McCloud. 1993; Painter, Unsworth & Martin, 2013). To complete these tasks successfully, the students also needed to write short captions for their selections, explaining which aspect of multimodal analysis they illustrate. The image research tasks and their discussions were useful exercises in training students in visual analysis and showing them that they can do similar research tasks in preparation for their own assignments or teaching during teaching practice.

These tasks tap into students' own everyday experiences of images both online and offline, and encourage them to activate an analytical gaze in these interactions. The students then shared these images with the whole group using the online learning platform. Not only did students enjoy searching for images as they shared it in their feedback, but they also gained a short training in visual research and copyright principles. Although the students were already familiar with referencing conventions such as APA and MLA in text-based assignments, they needed to be reminded that visual images and multimodal texts also belong to intellectual property, and both referencing and copyright issues need to be considered when using them. Within the TLC developed during the course, these tasks contribute to the Building field aspect by helping students learn about different aspects of multimodal texts.

## **Illustration briefs**

Similarly to the description tasks, the illustration brief writing practice, completed a full cycle in a lesson with the three different pedagogical stages addressed during the lesson procedures. The deconstruction of the model illustration brief based on a real artwork in a graded reader introduced the idea of writing for someone who might not be familiar with a literary work and whose background knowledge is unknown. This consideration of ideational meaning was expanded with the discussion of the target audience of the whole book (who were second language learners in this writing task) and the kind of meanings needed to be visualized in a story illustration which aims at second language development (specific vocabulary items needed to be present in the illustration, and these had to appear in the brief). The writing practice in class helped students further understand how they can write to a visual artist. The independent construction of a short brief allowed students to further consider interesting aspects of literary works, completing a TLC.

# Student research presentations, posters, portfolios

At the end of Course 1, the final independent production task had yet to be defined for subsequent courses. Due to administrative changes, this task was modified at the end of Course 1, and the students wrote research proposals instead of creating their own presentation. However, the students' research plans revealed the usefulness of these tasks, and the students enjoyed writing them as they were able to enact theoretical knowledge and analyze texts of their own interest. The topics addressed in these small projects reflect the wide-ranging use of social semiotic theory as presented in Table 31.

# **Table 8.31**

	I I I I I I I I I I I I I I I I I I I	
Student	Student's final research topic	Connection to course
S1	How I choose books for my kindergarten classroom	Visual analysis, pedagogy
S2	No data	N/A
S3	The film adaptation of the The Last Airbender	Adaptation, Intermodal analysis
S4	Personality traits in Instagram images	Visual analysis
S5	Image-text relations in different translations and editions of Alice's Adventures in Wonderland	Intermodal analysis, pedagogy
S6	Meaning-making strategies in clickbait articles	Visual analysis, Media literacy
S7	The comparison of Harry Potter book covers: children and adult audiences	Visual analysis, book design
S8	Film Adaptations and Animations in Literature Courses	Visual analysis, multimedia, adaptations
S9	The role of visual design in stories	Intermodal analysis, visual narratives
S10	Visuals in history textbooks	Intermodal analysis, teaching
S11	The comparison of a scene in a Japanese manga with its adaptation	Intermodal analysis, adaptation
S12	The relationship between words and images in comic books	Intermodal analysis
S13	The effects of adapting a manga into an anime	Adaptation
S14	A reflective journal of illustrating a Chinese short story	Visual thinking
S15	The comparison of the movie adaptation and the novel of <i>Memoirs of a Geisha</i> by Arthur Golden	Adaptation, visual analysis
S16	No data	N/A
S17	How Japanese manga creates meaning and multimodality	Intermodal analysis
S18	The analysis of the moustache motif	Visual analysis, cultural analysis
S19	No data	N/A
S20	No data	N/A
S21	No data	N/A

During Course 2, the students were asked to prepare two presentations: one about an artist, and one about a multimodal text, an exhibition (artistic and non-artistic) or social media platform (e.g., Instagram). They also had to create their own end-of-course portfolio, which was an edited version of all their works during the course. The preparation for these presentations and the final portfolio actively engaged students in constructing multimodal texts on their own. In both types of texts, they creatively used various semiotic resources (visual, verbal, audio, moving video, their own bodies, gestures and voices during presentations).

To reduce the amount of work the students needed to produce, I decided to limit the final production task to one presentation with the students in Course 3 as they were also doing their teaching practice at the time of the course, which kept them busy. This list can be consulted in Table 32. They started planning this final research and presentation task after the theoretical and analytical introduction to the field. They were asked to write a small research plan enacting social semiotic theories and consider the pedagogical potential of multimodal texts. They were asked to organize their findings in a slideshow or poster format and present it to the group. According to course feedback, not only individual students, but their peers also benefited from their research and every participant was invited to give feedback on the performances and the prepared texts. Based on my notes, the students were actively engaged during these sessions, and we could practice giving feedback to each other. I had to mediate these discussions as students needed to learn to express their appreciation first, then ask a question or recommend an area of development for their fellow students. For example, they were asked to first thank and compliment their peer's presentation and highlight one thing they particularly liked about it. Some of the answers included reflections on the choice of the topic, the presentation style. Then, the students had to ask a question about the presentation, for example the artists' other works, the peer's steps of analysis, and the peer's opinion about the topic. Based on my own observations, the students took this presentation task seriously, and the variety of topics made these sessions colorful and interactive. In Course 3, one student invited a foreign television channel to film her presentation as she was part of a special project in which they filmed a day as a university student.

#### **Table 8.32**

Student	Student's final research topic	Connection to course
<b>S</b> 1	Using Children's Picture Books in ESL Teaching: a	Intermodal analysis, teaching
	lesson plan based on Matilda by Roald Dahl and Wer	
	hustet da im Weihnachtsbaum? by Sabine Ludwig	
S2	The comparison of books covers: <i>Possession</i> by A.S.	Intermodal analysis, text
	Byatt	analysis
<b>S</b> 3	The representation of national identity in films the	Visual analysis, cultural analysis
	British Ideas	
S4	The representation of the Pacific War in the HBO series	Visual analysis, multimedia
	Pacific	
S5	Sign in a cemetery: the Jewish cemetery in Budapest	Visual analysis, cultural analysis
S6	The analysis of a video game: the presentation of Nordic	Visual analysis, cultural analysis
	mythology	
S7	The comparison of Game of Thrones film posters	Visual analysis
<b>S</b> 8	Teaching with comics	Intermodal analysis, teaching
S9	Using website materials in history teaching: the British	Intermodal analysis, teaching
	Museum website	
S10	The semiotics of Hungarian folk tales	Visual analysis, cultural analysis

Course 3 Presentation Topics

This presentation task completed the larger Teaching Learning Cycle of the course. The presentations were considered the final Independent Construction task of a multimodal text creation (i.e., a presentation or a poster) at the end of the course. The various aspects of multimodal texts studied during the course were integrated in this final task: knowledge of multimodal analysis and its pedagogical potential, multimodal design and typography, multimodal teaching with the help of a slideshow or poster in front of an audience. Apart from these analytical aspects, the students also had to show that they were able to choose a topic of their own interest or a topic that would contribute to their own studies or teaching practice. Not only did they practice research, analysis and multimodal text creation, but they also made the significant link between the theoretical base of the course and its enactment in different contexts.

## Exhibition visits and review writing

The students' immediate feedback and engagement during the exhibition visit at the end of Course 1 made me realize the potential that lay in these extramural events, and they inspired further research ideas. Furthermore, all students commented on how they enjoyed these visits. Based on my previous research into the pedagogical potential of museum field trips presented in Chapter 9, this positive outcome was not unexpected. However, the language and

multimodal learning potential of exhibition visits had to be further studied, which realization led me to design the new courses with two integrated museum visits.

Apart from mapping potential tasks for multimodal literacy development in museum contexts such as analyzing museum websites and materials in terms of their linguistic and multimodal choices and exhibition review writing, this research stage had another important contribution to the study regarding the use of the Teaching Learning Cycle in multimodal contexts. Having repeated the similar tasks and assignments over three semesters, after Course 1, an overarching pedagogical framework became necessary for transparent, well-defined course objectives and for more structured scaffolding provided during the learning process. The different types of tasks, starting with descriptions and discussions in class through museum visits, writing tasks (recount of a memorable museum experience and exhibition review), research and presentations directed me towards stronger reliance on the stages of the Teaching Learning Cycle (Rothery, 1996; Rose & Martin, 2012) after Course 1. The tested structure and adaptability of the TLC outlined pathways with the possibility of modifications for both the course and the lessons with a growing impact during the three courses. This adapted and extended TLC is described after the three case studies in Chapter 12.

As mentioned above, writing had a central role in the preparatory and follow-up tasks after museum visits, namely the memorable museum experience and the exhibition review writing tasks. The fact that the students' personal experiences were elicited, and they were encouraged to carry out research in their own environments motivated me to incorporate a theoretical framework which made these links between different knowledge practices (e.g., everyday knowledge and specialized knowledge) accessible and visible. The integration of the Specialization and Semantics dimensions of Legitimation Code Theory were informed by these initial findings, and they are presented and discussed in Chapters 9 and 10.

# 8.4.3 RQ 3: What kind of multimodal texts support the students' multimodal literacy development?

The aptness and suitability of the multimodal texts selected for the course were continuously monitored during the lessons. The students' reactions and comments informed my decision whether a text would be included in a future lesson and kept for a future course. Not only popular and well-known texts were selected because one aim of multimodal literacy development can be defined as the preparation for being able to describe, analyze and critically interpret any kind of multimodal text, not only the ones the students are familiar with. In this sense, guiding the students out of their familiar zones in terms of multimodal texts was a guiding principle during the text selection process, informed by the Vygotskian concept of ZPD. Based on my observations, before the intervention and guidance of the teacher or the peers, the students were able to critically interact only with familiar multimodal texts meaningfully at the beginning of the courses. The students' first picture descriptions and classroom discussions showed that they were able to make general comments about the subject matter of the multimodal texts we observed.

Although language had a central role in the speaking and writing tasks, the intermodal focus of each dialogue guaranteed that new meanings were indeed created on the "friction points" (Halliday, 1996, p. 341) of modalities and focused mostly on visual meanings, but elements of sounds and music were also discussed. Apart from the intermodal qualities of texts, the students were reminded of the meaning-making potential of their non-verbal communication. For example, facial and hand gestures had expressive power during discussion we observed. The text selection process aimed at giving insights into the three kinds of meanings (ideational, interpersonal and textual) that are made not only through language, but also through visual resources. In this section, I overview different sets of multimodal texts in detail to demonstrate how they contributed to the course.

#### Representations of fairy tales, folk tales, myths

The fact that students are familiar with stories such as Little Red Riding Hood or Narcissus makes them suitable for the study of interactive and compositional meanings. Activating their prior knowledge of the tales takes little time within a lesson, and the Field Building/Context Setting aspects of the Deconstruction stage can concentrate on different retellings of the same tale. The discussion of different retellings of the same tales lead to learning more about how different semiotic modes contribute to and shape meanings through interactive and compositional aspects. These stories are represented and adapted in a wide range of medium, making it possible to compare them.

One group of texts focused on how the target audience of a text influences visual and verbal choices. Different illustrations of the same scene in *Little Red Riding Hood* were selected and

discussed in sequence. The selected scene was the illustration of the little girl meeting the wolf, and the media were picture book illustrations aimed at young readers both as first and second language speakers of English (e.g., Northcott & Flores, 2015), illustrations for teenage and adult readers (e.g., Zoboli & Concejo, 2015), and more abstract illustrations for mostly adult readers (e.g., Koertge & Dezső, 2012). Each illustration, through its use of colors, lines, dimensions, framing and the presence or absence of written text presented different layers of meaning within the same story. These examples are presented in Appendix E. The students were asked to compare and contrast the different illustrations by first describing them, and then deciding about the potential target audience and implied meanings of the retelling of the tale.

Another set included three different representations of the myth of Narcissus. Starting with the discussion of The Mirror of Venus by Edward Burne-Jones (1877), the students collaborated to deconstruct compositional meaning through the analysis of color, positions, gazes, framing and information value in the painting. After reading the title of the painting, the students identified the central figure as an allusion to Narcissus, and the standing figure in blue as Venus, and the pond as the symbolic mirror. Following this analysis, they viewed the second painting, Narcissus by Caravaggio (1579-99). The comparative analysis of the two paintings led to the discussion of contextual knowledge and the power of visual interpretation of the same literary text. Students also had the chance to retell the story and then read a passage in Ovid's Metamorphoses (2004). In order to introduce a recontextualized and modern example of the Narcissus myth, the record cover *Rapture of the Deep* by Deep Purple (2005) illustrated how such visual themes prevail in contemporary cultural works. Intertextual meanings were explored through different representations of the myth of story. Compositional analysis functioned as the key to the understanding of the field of the two paintings based on the myth. An important question during the image discussions was the need of contextual and content knowledge to understand the meaning of the representations. Since most of the students lacked knowledge of art history or classical literature, scaffolded discussions helped in the coconstruction of the meaning of the paintings.

#### Magazines and newspapers: print and digital editions

During the course, I relied on both old and contemporary magazines and newspapers in classroom discussions. The issues ranged from tabloid through cultural to political publications such as the Daily Mail, Time, The Times Literary Supplement, The New Yorker, The New

York Times, The Guardian, and Frankfurter Allgemeine Zeitung (which illustrated the meaning-making potential of fonts, typesetting and layout without concentrating on the language).

These resources provided opportunities to study elements of page design, typographic meaning, interactive meaning, the reading path, the use of color and image-text relations. The amount of text and images, as well as the quality of the images in these editions also lead to discussions about the subject matter and the target audience favored by the different magazines and newspapers. The in-class discussions that focused on the comparison of print and digital editions of magazines and newspapers contributed to the study of how different media and modes modify meanings and what meaning potential lies in them.

#### **Covers and posters: Typographic meaning**

One set of multimodal texts focused on the phenomenon of editorial influence on the readers' expectations of a narrative through the in-class analysis and discussion of book covers. By presenting students with eight different book covers designed for *Persuasion* by Jane Austen (1818), they could reflect on how interpretations targeted at different cultural and age groups are represented and reached through the visual features of the cover. Typographic meaning, layout and choice of images were in the center of discussions. These resources were particularly beneficial, and they inspired students to analyze and compare other book covers, for example different editions of the Harry Potter series by J.K. Rowling (1997, 1998, 1999, 2000, 2003, 2005, 2007).

Another fascinating resource was the collection of posters designed for the Comic Sans for Cancer project organized by Chris Flack (2015) in order to raise money and awareness for Cancer Research UK. The organizer was interested in whether this controversial font which designers love to hate can have a positive effect on society. These posters all address a serious and important topic through the integration of a font which is intended to convey funny meanings. The pedagogical potential of such posters encouraged me to include advertisements and film posters in classroom discussions. They also motivated students to carry out analysis of poster design in their final presentations.

#### Picture books, graphic novels, illustrated books

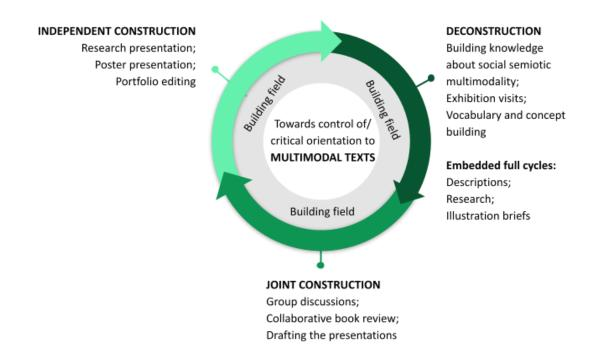
Being able to navigate among the different types of multimodal (bimodal) books such as picture books, graphic novels, comics and illustrated fiction requires knowledge of book design, genre typology and publishing conventions. They also provide opportunities to talk about multimodal reading, visual grammar, intermodal relations, typographic meaning, and the pedagogical potential of these books.

#### 8.5 Summary

This chapter presented the different topics, tasks and texts that were developed and integrated during three courses on multimodal literacy development. Despite the small scale of this study, it has given insights into how these elements could be integrated into a Teaching Learning Cycle both on the level of lessons and the whole course as represented in Figure 16. The explicit pedagogical approach of the course was informed by social semiotic theory, sociocultural theories and genre-based pedagogy. Social semiotic theory formed the basis of the conceptual framework and analytical toolset presented to and practiced with the students during the course. The students developed their analytical and reflective skills with the help of genre metafunctional analysis informed by the theory and its enactment in multimodal text discussions and descriptions. The major aspects of sociocultural theory that informed the pedagogical practice were the concept of Zone of Proximal Development and the necessary scaffolding provided to students during text and exhibition analysis in the form of guiding questions. Moreover, the role of dialogues in second language development (and learning in general) informed the encouragement of dialogues in the classroom, online and in the exhibition spaces visited by the groups. Moreover, SFL-based genre analysis informed students about the structure, logical development and goal of genres studied during the course. Finally, genre-based pedagogy and its pedagogical framework, the TLC, provided the overall structure which guided classroom discussions, research and writing tasks towards control of the studied text types, for example picture books, illustrated books, illustration briefs and reviews.

# Figure 8.16

The Course Tasks Within the Teaching Learning Cycle



Activating students' existing experiences and knowledge to engage them in learning new theoretical knowledge and analytical skills were key steps in this process. As presented in the results and discussion section of RQ2 in this chapter, the students' improvement in text descriptions and their presentation choices indicate both areas of development in their written and spoken production. The adoption of a social semiotic multimodal framework, and the combination with language development tasks such as guided descriptions and dialogues, image research and review writing formed the conceptual and pedagogical basis of the course. Most importantly, we could observe, for example through the example of the term *salience* that conceptual and language development are closely connected in multimodal literacy development. Apart from the classroom and take-home tasks, guided exhibition visits with pre-and post-visit discussions and writing tasks also became essential elements of the course. Not only did these visits create a memorable and enjoyable classroom experience, they also offered opportunities for recontextualized practice and inquiry-based discussions.

The argument proposed by Wells (2007) concerning children's understanding of their world can also be adapted in the context of higher education: such development "needs to be understood in terms of a co-construction of knowledge through jointly conducted activities that are mediated by artifacts of various kinds, of which dialogue is the most powerful" (p. 245). The course itself acted as an unfolding dialogue in the contexts of the classroom, the museum and the online learning platform. Each lesson started with a picture or multimodal text discussion, which built on two knowledge sources: the students' own experiences and their reading experiences for that course (sometimes the teacher's introduction to a new concept stepped in when students had difficulty understanding new concepts). By asking questions, and asking the students to observe and ask questions, the lessons developed as whole group discussions. Meanings were never fixed, but the analytical toolkits and concepts informed emerging meanings co-constructed by the students. This characteristic of the course is in line with the features of alternative approaches described by Ortega (2011). In this view, "alternative perspectives capitalize on actions and processes that imply being in action and emergent being" (p. 168). More precisely, "the quality of intersubjectivity itself emerges contingently in the unfolding turns of interactants and is thus sequentially and temporally coproduced" (p. 169). Among the visual resources mediating these activities, dialogue gained special significance, and special attention was paid to metasemiotic mediation to facilitate abstract and critical thinking about multimodal texts. Without such metalanguage, some layers of meaning might have remained undiscovered, but with their guidance, the students were able to reveal and talk about new meanings. As a final outcome, the understanding and practice of metalanguage (social semiotic metalanguage) helped students with multimodal literacy development.

# CHAPTER 9: Multimodal literacy development in the context of museum visits

"Museums are perhaps the ultimate multimodal classroom, where students have the opportunity to engage through multiple modes with authentic and/ or original objects, records, artworks and other content related to their studies." (Blunden & Fitzgerald, 2019, p. 194)

#### 9.1 Introduction

This chapter presents the study that addresses the learning potential of museum visits, one of the emergent themes of Course 1. At the end of the course, the group visited the exhibition *It's Always Tea-Time* at the Deák 17 Gallery on the penultimate lesson. Although this visit had not been originally included in the course plan, I chose the exhibition because it displayed illustrations of the children's classic *Alice's Adventures in Wonderland* by Lewis Carroll (1865). Based on the students' feedback, this exhibition visit was one of the most popular lessons during the course, and from a pedagogical perspective it revealed possibilities that could not be left unaddressed. Inspired by this experience, I reorganized the structure of the course and included two exhibition visits in each subsequent course. This case study is informed by the educational potential of museum visits that have been described in the context of university/museum collaborations, pre-service teacher education and language development in Chapter 5.

The museums (and art galleries) visited during the courses proved to be the ultimate multimodal classroom spaces where students had to change their learning strategies and attitudes to engage through multiple modes in an informal setting. However, to fully grasp the true potential of these multimodal spaces, I realized that the students' knowledge practices, in other words, their ways of knowing in the context of museums had to be examined, and meaningful tasks had to be created so that these exhibition visits are experienced as both entertaining social experiences and fruitful (and interdisciplinary) learning events. This chapter focuses on multimodal literacy from the perspective of the Specialization dimension of Legitimation Code Theory (e.g., Maton, 2013) to understand what changes these visits affect in the students' approach to museum experiences and their language use in this context. Having a clear view of how students experience these informal learning situations and how their knowledge practices in this context relate to the course objectives and multimodal literacy development were essential at this stage. The overview of the essential LCT Specialization

concepts and their relevance to this study introduced in Chapter 5 informed the theoretical and analytical bases of this stage of my research. The chapter also draws on studies in museum education, and the integration of pedagogical tasks and museum visits in a Teaching Learning Cycle, which contributed to the pedagogical realization and implications of the research.

#### 9.2 Research questions

During the three courses, a series of questions were raised in connection with the exhibition visits in terms of the students' experiences, the tasks that are used to integrate these visits in the course, and the ways multimodal literacy development is supported through these visits. This chapter answers the following three research questions based on data collected during Course 3:

**RQ 1** How can the students' experiences in museums be characterized before and after the class visits? What did the students value in these visits?

**RQ 2** What kind of tasks and processes contribute to the students' multimodal learning in the museum?

RQ 3 In what ways do exhibition visits support the students' multimodal literacy development?

## 9.3 Research methods

## 9.3.1 Research context

#### 9.3.1.1 The museums exhibition in Courses 1 and 2

The first exhibition visit took place in Deák 17 Gallery near the university in the 2017 autumn term with Group 1. There were several factors that made this gallery suitable for the visit. I had previously worked with this university as a language teacher in a workshop, and the director and staff of the gallery were interested, supportive and open for school visits. This small gallery is maintained by the local government, and although it is located in a popular and busy street in the middle of the city center, only a few students were aware of its existence. The chosen exhibition was *It's Always Tea-Time* (2017), an exhibition in which 72 international artists responded to Lewis Carroll's *Alice's Adventures in Wonderland* (1865) with their illustrations. This topic is closely connected to several aspects of the course: visual narratives, adaptations, book illustrations, book design, image-text relations, and learning in the museum. The choice

of this gallery also aimed at illustrating that small, local galleries can offer surprising and engaging exhibitions.

Inspired by the success of the first course, I scheduled two visits in Course 2, without a clear understanding of when and how these visits need to take place or the kind of preparation and reflection that needs to surround them. Already during Course 1, I had started exploring possible preparatory tasks such as the recount of a memorable museum experience, the discussion of museum learning, and the role of language in museums (Blunden, 2006). These elements of Course 1 were completed with pre- and post-visit discussions and writing tasks in the form of a report and a reflection during Course 2. My experiences during this course formed the new course structure in the autumn course of 2018 (Course 3).

The first exhibition during Course 2 in the 2017 spring term was *Common Affairs* – *Collaborative Projects* in Museum Ludwig in Budapest. This exhibition spread out in a large exhibition space and the visit lasted for over two hours, and it was guided by Andrea Simon, the project manager of the exhibition in English, whose insights and knowledge provided ample contextual and background knowledge for the students to explore the different layers of meanings in the exhibition spaces.

The second exhibition visit took place in Deák 17 Gallery just as during Course 1. The group visited the exhibition titled *Tales of Ata – Ata Kandó's Portraits*. This exhibition concentrated on the works of the photographer Ata Kandó, whose photographs are acknowledged for their compositions and cultural-historical contexts.

#### 9.3.1.2 The museum exhibitions during Course 3

This case study focuses on the exhibition visits that took place during Course 3 in the autumn term of 2018. By this course I had decided to organize one visit always to Deák 17 Gallery, and another one in a larger museum in Budapest.

Each exhibition visit started long before the day of the visit. They were guided visits in the sense that the students received guidance from me through a series of focus points. My decision not to include the guided tours offered by museum educators was a conscious one, aiming at encouraging the pre-service teachers to rely on the skills they acquired during the course.

The title of the first exhibition was *Kids'N'Comics* (2018) in Deák 17 Gallery, and the exhibits were artworks of contemporary Hungarian graphic artists. The exhibition was organized to guide the visitor through stories of growing up. The timeline of the exhibited comics followed a classic timeline starting with fairy tales, moving onto the difficulties of being a teenager, and then to becoming a young adult and adult. This small exhibition space created opportunities for collaborative group dialogues before, during and after the exhibition.

The second exhibition visit was to the *Bacon, Freud and the Painting of the School of London* exhibition (2018), a contemporary art exhibition at the Hungarian National Gallery in Budapest. This famous and popular exhibition displayed almost ninety paintings on two floors in several rooms. Photographs taken at the exhibition can be seen in Appendix G.

As summarized in Table 33, these exhibitions are approached as large multimodal texts in which multiple modes interact in the meaning-making process. In this sense, they require complex multimodal literacy skills, and they are introduced during the second third of the course. In addition, an important aspect of museum spaces which is often neglected was also addressed during each visit: the role of language in museums. This is particularly important for pre-service language teachers, who can uncover the different ways language is used in these spaces. As described by Blunden (2016) "as museums embrace the full cacophony of multimodality, language has remained a central arena for bridging, or reinforcing, the boundaries between specialist knowledge and public understanding" (p. 232). Such a powerful aspect of language needs to be made accessible and visible for language teachers. Informed by educational and linguistic research in museum contexts (e.g., Blunden, 2016; Blunden & Fitzgerald, 2018; Hein, 1998; Hooper-Greenhill, 2007; McManus, 2000, 2011; Ravelli. 1996, 2006), I drew the students' attention to spoken and written texts in each museum space, also encouraging students to explore, describe and critique the English language materials offered by these museums.

# **Table 9.33**

Weeks	1-4	5-6	7-9	10-13
Lesson focus	Theories and practice	Pre-visit lesson + Exhibition visit 1	Practice + Exhibition visit 2	Presentations, evaluation and feedback
Lesson content	Metafunctions Social semiotics Multimodality Visual grammar Image-text relations	Multimodal reading Texts in the museum Learning in the museum Speech bubbles Understanding comics <i>Kids 'N'Comics</i> at Deák 17 Gallery with discussion	Book analysis Image-text relations Texts in the museum <i>Freud, Bacon</i> <i>and the Painting</i> <i>of the London</i> <i>School</i> at Hungarian National Gallery	Students' presentations of their own research projects

Overview of the Exhibition Visits in Course 3

# 9.3.2 Participants

The exploratory stage of the museum component of the course started with Course 1, and it was further explored during Course 2. This case study is informed by the students' feedback from all three courses, but it directly relies on data collected during Course 3. There were 17 students in this group with 15 OTAK, 1 MA and 1 Erasmus student; 16 students were Hungarian and 1 student was from the Czech Republic. The complete overview of the participants is presented in Table 18 below, also featured in Chapter 7.

# Table 7.18 (repeated detail)

Participants of Course 3

Time	<b>Course category</b>	<b>Course title</b>	Participants	Specialization	Grade
2018	Specialization in	Making	15	15 OTAK	5 th
autumn	Applied Linguistics	Meaning with		1 MA	
Course 3		Visual		1 Erasmus	
		Narratives			

#### 9.3.3 Data collection methods and procedures

#### 9.3.3.1 Student essays: memorable museum experiences

The data collection method detailed here, together with the data analysis methods can be consulted in Table 34, in relation to the course plan. The first set of data included 15 short narrative essays written by the students before the first exhibition visit at the beginning of the course. The task was to write a short narrative text about a memorable museum experience they had in their lives before this course in about 300 words. The data set was collected based on the assumption that writing about a memorable museum experience in the form of a narrative would help the students reflect on different aspects of visits, giving insights into what they enjoyed, valued, noticed and learned during these occasions. All 15 students completed this task.

#### 9.3.3.2 Open-ended questionnaires

I included a question which explicitly focused on the students' museum learning experiences during the semester in the end-of-course open-ended questionnaire that the students filled out anonymously after the course (see Appendix H). Apart from the question "In what ways have the exhibition visits contributed to your learning?" I also relied on the students' answers to the other question in the same questionnaire. Twelve out of the 15 students completed these feedback sheets.

#### 9.3.3.3 Preparatory texts and tasks

In my teaching journal, I kept records of the preparatory texts and tasks. One week before the first visit to the *Kids'N'Comics* exhibition, the group discussed their expectations in terms of the exhibition, and they were asked to prepare for the exhibition by reading the exhibition webpage and listening to a podcast with Scott McCloud (99pi, 2018-present), an expert in the comics and graphic novels. In the podcast he discussed the potential of speech bubbles. During the pre-visit lesson, the student also talked about learning opportunities in museums and read a paper about the role of language in museums (Blunden, 2006). On the day of the visit, the group gathered in a corner of the exhibition space, where the students received guiding questions. After the visit, the group gathered again to answer the questions and talk about their experiences. The students were requested to pay attention to some of these topics:

- the themes,
- the use of typography,

- the reading path of comics based on their layout,
- framing and the use of speech bubbles,
- the role of colors,
- the role of writing,
- intertextual references,
- and the educational potential of comics.

The week before the visit to the *Freud, Bacon and the Painting of the London School* exhibition, students also visited the webpage of the National Gallery. The assignment was to research and share an interesting piece of information about the exhibition theme and its painters. Given that the second exhibition took place in a large gallery and the size of the exhibition was respectable, it spread out on two floors, I prepared a printed list of guiding questions which were categorized around the four themes of narrative, multimodality, learning and looking. The complete exhibition visit sheet can be consulted in Appendix H. Some of the questions included in this sheet were:

- How does the whole exhibition construe a narrative?
- Which painting represents the most memorable narrative for you?
- What makes the exhibition a multimodal experience?
- How does the exhibition facilitate learning in the museum?
- What use of language is made in the exhibition?
- How could you make the written texts more effective in the exhibition?

Some questions were added to help students look more slowly at single images:

- 1. Where do you look initially?
- 2. What is represented?
- 3. How realistic is the image?
- 4. How does this image engage you?
- 5. How do all the elements combine together to make a coherent visual text?

#### 9.3.3.4 Post-visit writing tasks

After both visits, the students were asked to write exhibition reviews with the help of preparatory writing tasks during the course and a review writing scaffolding sheet for each exhibition. Research study 3 in Chapter 10 presents the findings of this component of the research.

# **Table 9.34**

Weeks	1-4	5-6	7-9	10-13
Lesson focus	Theories and	Pre-visit lesson +	Practice + Exhibition visit 2	Presentations, evaluation and
	practice	Exhibition visit 1	Exhibition visit 2	feedback
Lesson content	Metafunctions	Multimodal	Book analysis	Students'
	Social semiotics	reading	Image-text	presentations of
	Multimodality Visual grammar	Texts in the museum	relations Texts in the	their own research projects
	Image-text	Speech bubbles	museum	
	relations	Understanding		
		comics	Freud, Bacon and the Painting	
		Kids 'N'Comics at	of the London	
		Deák 17 Gallery	<i>School</i> at	
		with discussion	Hungarian National Gallery	
Data collected			rtational ounory	
	DATA SET 3	DATA SET 1		DATA SET 2
	Teacher's notes on	Memorable		Student feedback
	preparatory texts	museum		
	and tasks	experience essay		
Data analysis		Qualitative content		Qualitative content
		analysis:		analysis:
		Descriptive and		Descriptive and
		Pattern Coding -		Pattern Coding –
		Analysis: LCT		Analysis: LCT
		Specialization		Specialization

The Structure of Course 3

## 9.3.4 Data analysis methods and procedures

The understanding of knowledge claims informed by the Specialization dimension of LCT (discussed in Chapter 5) was addressed in preparation for the exhibition visits through collecting student experiences. When pre-service teachers reflected on visits, they were not expected to have extensive knowledge about art history, aesthetics, museum education and curation practices. However, they had their own personal experiences in museums, and had engaged with art and other pedagogical practices before. They were asked to share an

experience which shows what they value in a museum exhibition, which revealed information about themselves in these settings. Seeing how an English major, a course instructor or a museum educator characterizes exhibitions and their educational potential reveals insights about different knowledge practices within this interdisciplinary context. I had no expectations of the pre-service teachers in this study to demonstrate a deep understanding of art history, exhibition design or visual analysis, rather, I expected them to emphasize their feelings and social experiences during the visits. This aspect appreciated their being as knowers in this context, and made them think about and then discuss the basis of their evaluation of museum experiences. Samples from the coding of the various sets of data can be consulted in Appendix I.

#### 9.3.4.1 Creating a Translation Device for LCT Specialization

The data analysis happened in several cycles, two of which followed the cycles suggested by Saldana (2009). Although LCT concepts were enacted all through the research design, data collection and analysis, it was important to ensure that the richness of the data had not been "smothered by concepts" (Maton & Chen, 2016, p. 39) before the data analysis began. As I was reading the 15 collected texts about the memorable museum experiences during the course, I concentrated on the emerging themes in the students' recounts of these events. The first cycle of data analysis began with Descriptive Coding, which resulted in 36 initial codes were established, which were merged into more precise codes during the second cycle of thematic analysis. My analytical interest focused on the emerging themes in the 15 students' texts together and not separately in the discussion of the data as I was looking for trends in the students' experiences. A sample text analysis featuring descriptive coding can be consulted in Table 35. The detailed coding of the data can be consulted in Appendix I.

# **Table 9.35**

Descriptive Coding Sample Student Text: A Memorable Museum Visit (S6_2018
---------------------------------------------------------------------------

Student text (S6_2018a)	Descriptive codes
This year I had the opportunity to visit the Museum of Military History in Budapest. (1)	(1) location
I saw the Armoury exhibition, also called the Visible Storage of Weaponry. (2)	(2) exhibition theme
The whole exhibition was designed (3) to be very immersive and entertaining	(3) organization, layout
the guests had the chance to watch closely and finger almost every weapon. (4)	(4) museum learning
The guide of the exhibition was really well-prepared, there was no	(5) museum guide, museum
weapon he would not have been able to talk about for minutes. (5)	learning
Each room of the armoury dealt with a different age of military history, (6)	(6) exhibition theme, exhibits
which in my opinion made the exhibition more comprehensible and collected. (7)	(7) organization, layout
The armoury's collection of firearms was also enormous, (8)	(8) exhibits, size
I was amazed by (9)	(9) personal experiences
the section which leads the visitor through the history of small	(10) art history, exhibition
arms with the help of around thirty pistols. (10)	theme, exhibits
In every section there was at least one wax sculpture in period dress, (11)	(11) exhibits, museum learning
I think this made the exhibition more appealing for the younger audiences. (12)	(12) museum audiences
Although I found the admiration of killing tools oddly	(13) peculiarity, personal
entertaining, (13)	experiences, personal
	preferences
the real reason I chose this museum visit is that this was the first	(14) community, personal
time I visited a museum with a group of learners as a pedagogue. (14)	experiences
The event of the museum visit was part of my community practice. (15)	(15) community
It was interesting to see how the students react to the new	(16) peers' experiences,
impulses, and the fact that I had to observe them at the same time	personal experiences
made the experience more memorable. (16)	_
I concluded that you do not have to be extremely interested in the topic of the given museum, but a well-designed exhibition will catch your attention. (17)	(17) personal preferences, organization, layout

After the first reading, the first set of 35 codes were reduced to 24 codes as I looked for the common themes in the codes themselves, arriving at the main organizational categories for the data sets. After this stage this stage, seven themes, namely DISCIPLINARY KNOWLEDGE, SOCIAL SEMIOTIC ANALYSIS, INFORMAL LEARNING, MUSEUM VALUE, PERSONAL DEVELOPMENT, PERSONAL PERSPECTIVES, and SOCIAL RELATIONSHIPS were introduced by finding logical links between the 24 codes. For

example, authenticity, location, prestige and size all signified values attributed to the museums, thus they were categorized as MUSEUM VALUE. Table 36 below shows the final themes with their corresponding codes and examples from the students' texts.

# Table 9.36

Themes	Codes (Occurrences)	Examples from texts		
DISCIPLINARY KNOWLEDGE	art history (10)	"there were a lot of artwork which we had learnt about in high school at art history course" (S7_2018a)		
	culture (3)	"It also focused on presenting the art of Spain, like artists from Sevilla and Barcelona." (S10_2018a)		
	exhibits (11)	"the figures "so real and carefully designed, what's more nearly all of them carried" (S3_2018a)		
	exhibition theme (22)	"The exhibition showed the public every kinds of visual art, but mainly paintings and statues usually with a message of criticism of the present society and applying different techniques and materials." (S10_2018a)		
	language (4)	"It was a great example of the power of our mother tongue and its contributing factor to attach meaning and feeling for a particular thing or a person." (S14_2018a)		
INFORMAL LEARNING	museum guide (7)	"The guide of the exhibition was really well-prepared, there was no weapon he would not have been able to talk about for minutes." (S6_2018a)		
	museum learning (5)	"even though Haring used a lot of compromising, pornographic images they organized a museum pedagogy session for very young kids." (S5 2018a)		
MUSEUM VALUE	authenticity (3)	"so walking through there really felt like walking through a genuine panel house apartment" (S13_2018a)		
	location (12)	"The exhibition is held in the National Gallery, where have never been before." (S9 2018a)		
	prestige (8)	"The most famous gallery or sale in it is the Sistine Chapel where you can find the ceiling painting of Michelangelo with its most famous piece The Creation of Adam. The whole museum contains about 70 000 works." (S2 2018a)		
	size (8)	"The armoury's collection of firearms was also enormous" (S6 2018a)		
SOCIAL SEMIOTIC APPROACH	color (3)	"The colour was usually a determining part of the posters, as often one background colour was applied which highlighted and drove the focus to the main theme." (S1_2018a)		
	image-text relations (11)	"That was a great example of how image and text relate to each other and how the meaning can change if the image stands alone without an explanation." (S14_2018a)		

Coding of 15 Students' Memorable Museum Experience Texts

	organization/layout (12)	"They were illuminated as well, so the exhibition was perfectly organized and it was free." (S3 2018a)
	visual grammar (1)	"The salience was perfectly stated in those pieces of art; the conspicuous backgrounds, the radiant colours, the size and vectors of the pictures made the adaptation of art unforgettable." (S14_2018a)
PERSONAL DEVELOPMENT	personal development (22)	"I could gain an extended view on certain ages through a new lens, looking at these posters." (S1 2018a)
PERSONAL PERSEPCTIVES	peculiarity (4)	"Although I found the admiration of killing tools oddly entertaining" (S6_2018a)
	personal experiences (31)	"I spent hours and hours walking around, taking notes of the artists I liked the most, and falling in love over and over again with the impressionists." (S4_2018a)
	personal preferences (38)	"I like visiting unusual exhibitions and this is the perfect event for my purpose, once in a year." (S1_2018a)
SOCIAL RELATIONSHIPS	community (10)	"I was curious about it because it has a great reputation among my acquaintances" (S9_2018a)
	family (3)	"I ask my Mom every year to join me for this event" (S1_2018a)
	museum audiences (2)	"the real reason I chose this museum visit is that this was the first time I visited a museum with a group of learners as a pedagogue" (S6_2018a)
	peers' experiences (10)	"I was really excited because some of my friends had seen it before and they talked about Frida's extraordinary life." (S7_2018a)

Having arrived at this stage, the next essential step was to make sense of this collected data from a theoretical perspective to be able to draw pedagogical implications for future courses. As Maton (2016) reminds us, qualitative researchers often find themselves stuck when linking data with theory at the final stages of their analysis, and it is essential to present to other researchers how explicit theoretical concepts such as LCT specialization codes were enacted in a unique research context. In order to make this analytical process visible and accessible to both readers and other researchers, an interface called an external language of description (LoD) was created, as suggested by Bernstein (2000) and Maton and Chen (2016). In LCT, this LoD is defined as a "translation device" (Maton, 2016), which allows the reader to see the theoretical concepts, the analytical process and their link with the data in one table. This translation device also makes the dialogue between data, data analysis and theoretical enactment explicit and more reliable, as explained by Bernstein (2000).

During the creation of the translation device, I relied on translation devices created by LCT researchers: Maton and Chen (2016), Blunden (2016), Kirk (2018), all of which enacted the Specialization dimension of LCT, and they provide a transparent, step-by-step demonstration

of the qualitative data analysis they followed. Informed by these previous studies, I relied on similar steps in creating my own translation device, whose analytical steps can be repeated and adapted to different research situations. When carrying out LCT data analysis, one crucial aspect, as mentioned in Chapter 5, is that it examines the linguistic properties of texts within their own context and situation. This type of analysis reveals the values, dispositions and norms that shape different practices under the visible surface. However, LCT does not see these codes in binary oppositions or as absolute qualities. Rather, it takes a relational perspective on the sets of practices in different fields.

Relying on the principles of creating a translation device, the next stage of analysis introduced LCT specialization codes. The seven themes were understood either in terms of epistemic relations (ER) and social relations (SR), as explained in Chapter 5. Themes which emphasized the importance of disciplinary knowledge, specialized skill, learning content knowledge and explicit use of semiotic resources were approached as epistemic relations. Themes which emphasized personal experiences, opinions, the learners' preferences, and the importance of social relationships in these museum contexts were approached as social relations. More precisely, the categories of DISCIPLINARY KNOWLEDGE, SOCIAL SEMIOTIC ANALYSIS, MUSEUM VALUE and INFORMAL LEARNING showed either stronger or weaker epistemic relations to museum experiences. The categories of PERSONAL DEVELOPMENT, PERSONAL PERSPECTIVES and SOCIAL RELATIONSHIPS showed either stronger or weaker social relations to museum experiences. The data analysis software Atlas.ti was used for the coding of the data. This translation device is presented in Table 37. The aim of the translation device is to provide a step-by-step description of how such an analysis can take place. This sort of transparency aims at guarantees that the analytical process is explicit and replicable. In the creation of the translation device, I relied on the work of LCT researchers who worked with similar concepts and research topics.

# **Table 9.37**

A Translation Device fo	[.] Specialization	Codes in the 15	Student Essays
-------------------------	-----------------------------	-----------------	----------------

Themes in data	LCT cor	ncept	Indicators	Examples from data
sets	manifested	as		
	emphasis on:			
DISCIPLINARY	Content	ER	Content knowledge is	"The guide of the exhibition was really well-prepared, there was
KNOWLEDGE	knowledge, specialized	+	emphasized. Specialized skills and procedures during the visit	no weapon he would not have been able to talk about for minutes. Each room of the armory dealt with a different age of military
INFORMAL	skills,		are valued. Emphasis is placed on	history, which in my opinion made the exhibition more
LEARNING	semiotic resources		the museum as a place of learning. The multimodal features	comprehensible and collected."
MUSEUM			of the exhibition are valued and	"The other reason was the information and knowledge I have
VALUE			seen as a benefit for learning.	acquired about this topic. Even though I knew some things, this exhibition told me a lot about how the houses were actually
SOCIAL				constructed, how long it took, and what was required."
SEMIOTIC		ER	Content and specialized	"I believe the visit brought me closer to art in general and
APPROACH		-	knowledge is downplayed.	fortunately destroyed the image of the writer living in the ivory
			Emphasis is placed on	tower, I was so familiar with."
			exchanging ideas in the museum.	"I gain an extended view on certain ages through a new lens."
PERSONAL	Personal	SR	Personal experience and interests	"I like visiting unusual exhibitions."
DEVELOPMEN	knowledge,	+	are valued during the event. Own	"Maybe it took such a great impact on me because my dream is
Т	personal		experiences and feelings are	to become a mother in the future."
PERSONAL	dimension of		emphasized. The importance of	
PERSPECTIVES	learning,		relationships is highlighted.	
SOCIAL RELATIONSHI PS	personal experiences and preferences,	SR-	Personal experience and interests are less important during the event. The visitor's interests are downplayed.	"Even though I am not an architectonic enthusiast in any way, this visit spoke to me, and I really felt like it was not for nothing." "I concluded that you do not have to be extremely interested in the topic of the given museum, but a well-designed exhibition
	social relationships			will catch your attention."

This translation device informed the LCT specialization coding of the students' texts, giving insights into the kind of specialization code that dominated their museum experiences. The sample coding of the text used to illustrate the descriptive coding is shown in Table 38. As the Findings and discussion section of this chapter will discuss, this is not the most typical text in the group.

# **Table 9.38**

Descriptive Coding Sample Student Text: A Memorable Museum Visit (S6_2018a)	)
-----------------------------------------------------------------------------	---

Student text (S6_2018a)	Descriptive codes	LCT codes
This year I had the opportunity to visit the Museum of Military History in Budapest. (1)	(1) location	(ER+, SR-)
I saw the Armoury exhibition, also called the Visible Storage of Weaponry. (2)	(2) exhibition theme	(ER+, SR-)
The whole exhibition was designed (3) to be very immersive and entertaining,	(3) organization, layout	(ER+, SR-)
the guests had the chance to watch closely and finger almost every weapon. (4)	(4) museum learning	(ER+, SR-)
The guide of the exhibition was really well-prepared, there was no weapon he would not have been able to talk about for minutes. (5)	(5) museum guide, museum learning	(ER+, SR-)
Each room of the armoury dealt with a different age of military history, (6)	(6) exhibition theme, exhibits	(ER+, SR-)
which in my opinion made the exhibition more comprehensible and collected. (7)	(7) organization, layout	(ER+, SR-)
The armoury's collection of firearms was also enormous, (8)	(8) exhibits, size	(ER+, SR-)
I was amazed by (9)	(9) personal experiences	(ER-, SR+)
the section which leads the visitor through the history of small arms with the help of around thirty pistols. (10)	(10) art history, exhibition theme, exhibits	(ER+, SR-)
In every section there was at least one wax sculpture in period dress, (11)	(11) exhibits, museum learning	(ER+, SR-)
I think this made the exhibition more appealing for the younger audiences. (12)	(12) museum audiences	(ER-, SR+)
Although I found the admiration of killing tools oddly entertaining, (13)	<ul><li>(13) peculiarity,</li><li>personal</li><li>experiences,</li><li>personal</li><li>preferences</li></ul>	(ER-, SR+)
the real reason I chose this museum visit is that this was the first time I visited a museum with a group of learners as a pedagogue. (14)	(14) community, personal experiences	(ER-, SR+)
The event of the museum visit was part of my community practice. (15)	(15) community	(ER-, SR+)
It was interesting to see how the students react to the new impulses, and the fact that I had to observe them at the same time made the experience more memorable. (16)	(16) peers' experiences, personal experiences	(ER-, SR+)
I concluded that you do not have to be extremely interested in the topic of the given museum, but a well-designed exhibition will catch your attention. (17)	(17) personal preferences, organization, layout	(ER+, SR-)

During the analysis of the students' responses to the end-of-course questionnaire, I paid special attention to the answers which refer to the exhibition visits (mostly question 2, 3 and 4). First, I took notes in connection with my own lesson notes and the students' feedback and highlighted the key words in the answers (see Tables in RQ 2 and 3 sections). After re-reading these notes and highlighted answers several times, I created categories based on the topics they cover. These topics were closely analyzed in relation with the preparatory texts and tasks and my own lesson plans to reveal pedagogical implications for their use.

The data analysis of the students' answers in the course evaluation questionnaire followed the same analytical process as in the case of the texts about the memorable museum experiences, with the only difference that in this case the research question directed my attention to the responses regarding the exhibition visits. Table 39 shows sample coding and thematic analysis based on the students' answers. The theme WRITING is added in brackets as the writing dimension of the course is discussed in Chapter 11.

# **Table 9.39**

Student	Student feedback	Codes	Themes
S1	I didn't really enjoy writing the museum	review writing	WRITING
	reviews because it was much more		
	difficult for me to reflect on my	usefulness	PERSONAL
	experiences than I expected. However, I		DEVELOPMENT
	felt it was useful for me.		
S1	I learned many new things: visual	multimodal	MULTIMODAL
	grammar for example was useful, the	perspective	ANALYSIS
	importance and relevance of picture books		
	and how to behave in a museum – what to	museum behavior	PERSONAL
	focus on and now I think of life as		DEVELOPMENT
	different modes are playing part in each of		
	my interactions.		NEW PERSPECTIVE
S2	I enjoyed the exhibition visits and the	review writing	WRITING
	review writing tasks the most because I	-	
	could use my fresh knowledge in this	new knowledge	ENACTMENT OF
	topic, and I got feedback on it.		THEORIES
		feedback	
			PERSONAL
			DEVELOPMENT
			PEDAGOGY
S2	I've already mentioned it, but they were	usefulness	PERSONAL
	useful because I could apply what we'd		DEVELOPMENT
	learnt in class. It was an amazing		
	experience. I might have not gone to the		ENACTMENT OF
	Freud, Bacon exhibition on my own.		THEORIES

Sample Coding of Students' Answers in the End-of-Course Questionnaire

The following themes were established based on the previously decided codes: MULTIMODAL ANALYSIS, ENACTMENT OF THEORIES, MUSEUM VALUE, PERSONAL DEVELOPMENT, NEW PERSPECTIVE, PERSONAL INTERESTS. The themes of MULTIMODAL ANALYSIS, ENACTMENT OF THEORIES and MUSEUM VALUE were coded under epistemic relations. The new theme of ENACTMENT OF THEORIES was introduced as students reflected on how they were able to link their newly gained knowledge with the museum experiences during the course. The themes of PERSONAL DEVELOPMENT, NEW PERSPECTIVE and PERSONAL PERSPECTIVES were grouped under social relations during the analysis. The new theme of NEW PERSPECTIVE appeared in the students' feedback questionnaire answers as they expressed their awareness of the new perspective they gained during the course and how it contributed to their development. The complete collection of data and its analysis can be consulted in Appendix I. The detailed translation device for this data is presented in Table 40.

# **Table 9.40**

A Translation Device for Specialization	Codes in the Student's Answers to the	End-of-Course Ouestionnaire

Themes in data sets	LCT concept manifested as emphasis on:		Indicators	Examples from the data
MULTIMODAL ANALYSIS	Content knowledge, specialized skills, semiotic resources	ER+	Content and specialized knowledge is emphasized. Specialized skills and	"I know what to pay attention to, what to focus on, I can be much more conscious about exhibitions and evaluate them."
			procedures during the visit are valued.	"I enjoyed the exhibition visits and the review writing tasks the most because I could use my fresh knowledge in this
ENACTMENT OF THEORIES			Emphasis is placed on the museum as a place of	topic, and I got feedback on it."
monub			learning. The multimodal features of the exhibition are valued and seen as a benefit	"I've already mentioned it, but they were useful because I could apply what we'd learnt in class."
			for learning.	"I could analyze the picture in a more in-depth way."
		ER-	Content and specialized knowledge is downplayed. Emphasis is placed on exchanging ideas in the museum.	"The two exhibition visits, we had the opportunity to use the acquired knowledge in practice."
PERSONAL DEVELOPMENT	Personal knowledge, personal dimension of learning, personal experiences and preferences, social	SR+	Personal experience and interests are valued during the event. Own experiences and feelings are emphasized. The importance of	"It was an amazing experience. I might have not gone to the Freud, Bacon exhibition on my own." "The one with the comics opened the world of comics before me because I have never really read comics before." "I enjoyed the museum visits and reviews, during my
NEW PERSPECTIVE	relationships		relationships is highlighted.	university studies before I didn't have any kind of tasks like this." "That's why I didn't really like the museum visit about
				cartoons. I don't like them."
PERSONAL PERSPECTIVES		SR-	Personal experience and interests are less important during the event. The visitor's interests are downplayed.	"I didn't really enjoy writing the museum reviews because i was much more difficult for me to reflect on my experience than I expected. However, I felt it was useful for me."

#### 9.4 Findings and discussion

9.4.1 RQ 1: How can the students' experiences in museums be characterized before and after the class visits? In other words, what do they value in these visits?

Using student essays instead of questionnaires at this initial phase of data collection revealed a depth of opinions, feelings and attitudes, something that would have been difficult to see in questionnaire data. These essays were not only data collection instruments, but they also acted as important pedagogical tools. By asking the students to verbalize and reflect on these experiences, they could become more aware of their own relationship with the museum as a place of both entertainment and learning. The coding of the content of the essays into themes helped me to get a bird's-eye view of the group's experiences. My overall question was to understand what knowledge practices were dominant in the students' exhibition visits and where they could be placed in the specialization plane (see Figure 5.7).

As Table 39 has already indicated, the most recurrent themes in the students' essays are personal preferences (38), personal experiences (31) and personal development (22). The numbers after each code mark their occurrences in the 15 essays altogether. These codes were categorized under the theme PERSONAL PERSPECTIVES. The codes peers' experiences (10), the idea of belonging to a community (10), the importance of visiting the exhibitions with a member of the family (3) and museum audiences (2) were categorized under the broader theme of SOCIAL RELATIONSHIPS. Both themes manifest the significance of stronger social relations (SR+) in the students' experiences during exhibition visits. Apart from placing their own preferences in the center of appreciation, the students also highlighted the importance of a shared experience with family, friends, classmates and the role of teachers in organizing these visits. These results give directions to how museum experiences create spaces of engagement and informal learning, and how they can become motivating contexts for learning. These students appreciated the possibility of dialogue and learning from their peers, and they reacted with strong opinions and feelings towards the exhibited artworks. They used words such as "shocking" and some of them expressed their confusion and sense of being lost during the exhibition.

The students also reflected on the DISCIPLINARY KNOWLEDGE areas of the exhibition: they described the exhibition theme (22) and the exhibits (11) in detail, and they discussed the

new information presented in terms of art historical knowledge (9), the use of linguistic resources (4), and cultural knowledge or relevance (3). Since their text was written after the initial theoretical sessions about multimodality and social semiotics, some students already showed signs of valuing the organization/layout (12), image-text relations (11) and color (3) and visual grammar (1) of exhibitions, which were categorized under the theme of SOCIAL SEMIOTIC APPROACH, and indicated that they relied on these freshly learnt analytical knowledge of multimodal analysis. Although these themes appear in fewer instances in the essays, they indicated that learning about visual analysis and engaging in discussions about subject areas motivated students to appreciate the exhibitions from a different perspective. This data related to these themes revealed stronger epistemic relations (ER+) to valuable museum experiences.

Museums as places of knowledge building also appeared in the essays. Under the theme INFORMAL LEARNING, I established two important themes: museum learning (12) and museum guide (8). Six students explicitly reflected on learning something new during the exhibition and four of them emphasized the significance of a museum guide and guidance in general. For example. students mentioned "They were useful because I could apply what we'd learnt in class." (C3_S2) and "Practically, they helped us to see theory in art." (C3_S7) As I discussed in the section above. the sample analysis featured a text with a stronger focus on disciplinary knowledge in the context of the visit. It focused on disciplinary knowledge and specialized skills development in the context of museum visits, and it represents relatively stronger epistemic relations (ER+, SR-), and thus it is coded in LCT terms as an example of the *knowledge code*. However, the majority of the texts, as already indicated by the number of occurrences of codes in the thematic analysis, represented stronger social relations (SR+) and signaled the presence of the *knower code*, the code which emphasizes the personal dimension of learning, the students' personal preferences the social experiences through interactions with the community, the family members and peers. An overview of the students' knowledge practices text by text is presented in Table 41.

#### **Table 9.41**

Student	Occurrences of	Occurrences of	LCT specialization code
	(ER+, SR-)	(ER-, SR+)	
1	5	8	knower code
2	13	4	knowledge code
3	11	7	knowledge code
4	2	11	knower code
5	7	15	knower code
6	11	6	knowledge code
7	9	10	knower code
8	7	8	knower code
9	7	12	knower code
10	8	13	knower code
11	5	7	knower code
12	5	3	knowledge code
13	5	6	knower code
14	19	1	knowledge code
15	4	2	knower code

Students' Knowledge Practices in the Context of their Memorable Museum Experiences

Museums visits were also presented as prestigious places of authentic knowledge. Based on the overall view of the frequency and quality of the students' reflections, the students demonstrated weaker epistemic relations and stronger social relations to the memorable museum experiences. From the perspective of LCT specialization codes, the students' museum experiences can be characterized mostly by a knower code (ER-, SR+). Out of the 15 student texts, 10 students demonstrated stronger social relations, with a few instances of stronger epistemic relations in five essays. This finding shows that students appreciated the social experiences, the social relationships and their own personal interests in terms of these museum visits. Knowing this, a good starting point for engaging museum visits can be a stronger initial focus on the students' feelings, dispositions and social experiences in museums, shifting towards learning opportunities offered by exhibitions during guided visits. In terms of this move towards explicit learning in museum contexts, a social semiotic multimodal view can give guidance in terms of the organization, layout and use of semiotic resources such as signs, color and size which construe meaning. Apart from these non-verbal semiotic qualities, learning about the use of language and the organization of texts in exhibition can also give guidance in building knowledge in these contexts.

#### 9.4.1.2 Students' knowledge practices in connection with museum visits after the course

In the analysis of the students' responses in the end-of-course questionnaire, the themes have shifted towards stronger epistemic relations (ER+, SR-). The full data set containing the students' answers and the coding of the data can be consulted in Appendix I. Out of the 12 students who have completed the feedback questionnaire, one student expressed the importance of personal interest, reflecting on the lack of enjoyment in one exhibition because of the topic. The most frequently mentioned aspects of exhibition visits were categorized under SOCIAL SEMIOTIC ANALYSIS (18), DISCIPLINARY KNOWLEDGE (12), and ENACTMENT OF THEORIES (6). The numbers after each category indicate the number ideas related to them occurred in the 12 student feedback questionnaires. Students reflected on the possibility of seeing theoretical knowledge in practice, trying out new skills in a different context, and they appreciated the multimodal features of the exhibitions. The root of their enthusiasm and interest can be found in specialized procedures such as social semiotic visual analysis or the analysis of texts in a museum from a linguistic perspective (e.g., O'Toole, 1994; Blunden, 2017; Ravelli, 2006).

Students also highlighted the importance of personal development (9), reflecting on gaining new perspectives (9) and gaining more authenticity. Two students also mentioned feeling more knowledgeable to take their own students to exhibitions in the future. One student mentioned that some tasks were less enjoyable because of their lack of interest in comics. Although these themes represent stronger social relations, the theme of PERSONAL DEVELOPMENT indicates a growing awareness of the personal dimension of learning, which is often a shift towards the appreciation of the role of knowledge and language use in the contexts of the course and the museum visits.

These results indicate that through the series of discussion, writing and research tasks, there are shifts in the students' knowledge practices. Generally, students reported gaining more confidence and a more objective view of the pedagogical opportunities that lie in the interaction with artefacts. These shifts which were observed both in their self-assessment at the end of the course and their assessment by me at the end of the course indicate that during a one-semester course, explicit training initiates the strengthening of epistemic access to new ways of engagement. This process can lead to the formation of a new, *cultivated gaze* (Maton, 2014) through prolonged exposure to more multimodal texts and exhibitions in shared experiences

and discussions. The short training the students received also contributed to these shifts showing the signs of the appearance of a *trained gaze* (Maton, 2014), which, in LCT terms, represents the presence of stronger epistemic relations, or in other words, reliance of disciplinary knowledge and specialized skills in museum interactions. Such interactions can be observed by the students' appreciation of the organization, the semiotic resources, the language use and the pedagogical potential in these visits. These findings also indicate the wide-ranging benefits of a short yet intensive program in multimodal literacy development with embedded museum visits. Based on these initial findings, the study and analysis of the deeper structure of these gazes needs to be carried out in future studies. In what follows, I will describe some of the tasks which contributed to the students' training in multimodal social semiotic knowledge practices.

# 9.4.1 RQ 2: What kind of tasks and processes contribute to the students' multimodal learning in the museum?

The changes in the students' knowledge practices in museum learning contexts happened as a result of a series of pedagogical tasks and reading assignments supported by group discussions and guiding questions. Although the students were not asked to specify the tasks and processes that contributed to their learning in the museums, their answers reveal these aspects of their experiences with a strong focus on how developing their language skills and learning about disciplinary areas contributed to a more complete and engaging learning experience. This highlights the interconnectedness of the often-segregated content- and language-based learning experiences and leads to a functional view of language. Apart from the students' feedback, my own observations also informed me in the development of museum visit tasks. Self-assessment was not the aim here given the new disciplinary areas the students had not been familiar with. However, I was interested in their overall course and learning experience, which will be discussed in Chapter 11.

Both exhibition visits can be described as challenging and inspiring at the same time. The *Kids'N'Comics* (2018) exhibition presented an excellent opportunity to practise the recently studied visual analysis and intersemiotic analytical approaches. Based on our pre-visit discussions, students had been familiar with these painters of *Freud*, *Bacon and the Painting of the London School* (2018) exhibition through the advertisement posters featured all across the city. They also found their visual style and thematic choices demanding to engage with.

This exhibition seemed the perfect opportunity to transform their immediate personal responses to paintings into analytical considerations of artworks. Such exhibitions need preparation in terms of their content and interaction with the images. However, the close reading of the students' answers and their analysis in terms of links with the course topic and set reading tasks indicate that not only the pre-visit tasks contribute to this preparation process. Table 42 presents the students' answers in the end-of course questionnaire with the coded themes next to the quotes. Under Course topic and Set Reading, Connected task and TLC stage, I added my own observations based on the lessons plans and my own notes. For example, S8 mentioned "multimodal meanings" in connection with the paintings at the exhibition, indicating the enactment of social semiotic theory and analysis in their interaction with the paintings. Another informative example can be read in the answer given by S9:

Comic books can and will be used as a learning tool.

The Freud family was even bigger and more successful than I thought.

Museum informational descriptions are more difficult to create than I thought.

I don't think I'll ever forget the word "salience."

In my analysis, these reflections are connected with the following tasks:

- classroom discussion of the teaching potential of comics
- research task before the visit to be shared with the group on the online educational platform
- reading and discussion about the role of written texts in the museum
- social semiotic compositional analysis

Based on the analysis of the students' answers, the most relevant tasks are listed in Table 44 below, and they are grouped according to their appearance in the Teaching Learning Cycle. The review writing task is not discussed in this chapter as Chapter 10 focuses on it entirely.

# **Table 9.42**

Students' Answers in the End-of-Course Questionnaires on the Topics and Tasks During Course 3

Student	Student answers in end-of-course questionnaire	Theme	Course topic Set reading	Connected task	TLC stage
S1	"I didn't really enjoy writing the museum reviews because it was much more difficult for me to reflect on my experiences than I expected. However, I felt it was	review writing	Review writing	Review writing	Independent Construction
S1	useful for me." "I learned many new things: visual grammar for example was useful,	useful multimodal perspective	Social semiotic multimodal theory	Multimodal reading practice	Field Building
	the importance and relevance of picture books and how to behave in a museum – what to focus on and now I think of life as different modes are playing part in each of my interactions."			Guided discussions about the area of study	Deconstruction
				Description tasks	
				Exhibition visit guiding questions	
S2	"I enjoyed the exhibition visits and the review writing tasks the most because I could use my fresh	review writing	Review writing	Review writing	Independent Construction
	knowledge in this topic, and I got feedback on it."	multimodal perspective	Social semiotic multimodal theory		
S2	"I've already mentioned it, but they	visual grammar	Social semiotic	Multimodal reading	Field Building
	were useful because I could apply what we'd learnt in class. It was an amazing experience. I might have not gone to the Freud, Bacon	image-text relations	multimodal theory	practice	Deconstruction
				Guided discussions about the area of study	
	exhibition on my own."			Description tasks	
				Exhibition visit guiding questions	

Student	Student answers in end-of-course questionnaire	Theme	Course topic Set reading	Connected task	TLC stage
<u>S4</u>	"I enjoyed the museum visits and reviews, during my university studies before I didn't have any kind of tasks like this and it was refreshing."	review writing novelty	Review writing	Review writing	Independent Construction
85	"I could analyse the picture in a visual grammar, Soc		Social semiotic multimodal theory	Guided discussions about the area of study Description tasks Research tasks	Field Building Deconstruction
S7	"Practically, it helped us to see theory in art. We could experience it and think more about the theory, even develop new thoughts in relation."	enactment of theories	Social semiotic multimodal theory	Guided discussions about the area of study Exhibition visit guiding questions	Field Building Deconstruction
S8	"I liked the second exhibition better; I really think that those paintings contained multimodal meanings. We could really see what we have learnt about. I did not as much like the first one, somehow comics are not very close to me."	multimodal perspectives language and learning in museums	Social semiotic multimodal theory Language and learning in museums	Guided discussions about the area of study Exhibition visit guiding questions	Field Building Deconstruction
S9	"Comic books can and will be used as a learning tool. The Freud family was even bigger and more successful that I thought." "Museum informational descriptions are more difficult to create than I thought. I don't think I'll ever forget the word 'salience.""	visual grammar, image-text relations language in museums	Social semiotic multimodal theory Language and learning in museums	Guided discussions about the area of study Description tasks Research tasks Exhibition visit guiding questions	Field Building Deconstruction

Student	Student answers in end-of-course questionnaire	Theme	Course topic Set reading	Connected task	TLC stage
S10	"I learnt new things e.g., about comics and also I saw two examples of using museums visits for educational purposes."	language and learning in museums	Language and learning in museums	Guided discussions about the area of study	Field Building Guided Practice (in the museum)
S11	"They broadened my knowledge (both personal and cultural knowledge). It was really useful to put the different theories and terms into context."	enactment of theories	Social semiotic multimodal theory	Guided discussions about the area of study Exhibition visit guiding questions	Field Building Guided Practice (in the museum)
S12	"The two exhibition visits, we had the opportunity to use the acquired knowledge in practice."	enactment of theories	Social semiotic multimodal theory	Guided discussions about the area of study Exhibition visit guiding questions	Field Building Guided Practice (in the museum)
	"Museum visits are cool and I am going to bring my students to exhibitions as well."	learning in the museum	Language and learning in museums	Guided discussions about the area of study Exhibition visit guiding questions	Field Building Guided Practice (in the museum)

*Note.* The highlighted parts indicate the themes.

Apart from the tasks described in Chapter 7 (Case study 1, Research question 2), additional discussions during and after the visits as well as the review writing task contributed to the learning experience in the context of the museum visit. The tasks are discussed below based on their role within the Teaching Learning Cycle adapted for the course. This TLC focused directed students towards control of/critical orientation to the exhibition as a large multimodal text (see Figure 6.12).

# 9.4.1.1 Implications for Pedagogy: Setting Context and Building Field – Deconstruction and Guided Practice

This well-structured pedagogical process is informed by context setting and field building in each step of the Teaching Learning Cycle (Dreyfus, Humphrey, Mahbob & Martin, 2015). As discussed in Chapter 2, conceptual and language development are seen as inseparable constructs in the sociocultural approach to language learning. This view is embraced in the CLIL approach to second language teaching, that is the integration of content and language development in the context of English language lessons. In the immediate context of this course and the museum visits presented here, directing students towards control of multimodal texts (no matter if it is a course book, an illustrated book, a website or an exhibition), also meant building and activating their multimodal literacy skills. In doing so, each step of the pedagogical process relied on advancing their second language skills, knowledge of multimodal resources, multimodal analytical skills and, as an overall approach, changing their attitudes along the way. Creating the tasks within the different stages of the TLC connected the students' advanced second language development with knowledge of multimodality.

In preparation for the exhibition visits, students needed to build and share knowledge of the themes of the exhibition, and this Building Field stage. From the perspective of language development, this encouraged students to engage with a variety of texts through reading and listening, finding information in a variety of texts, and summarizing their new knowledge in spoken (in the classroom) or written (on an education platform) form. Based on the described themes and tasks above highlighted by the students, the knowledge, skills and attitudes which need to be addressed can be established as:

- building vocabulary related to the exhibition theme;
- reading multimodal texts such as museum leaflets, museum websites;
- finding information on these websites;

- researching new information about the theme online and offline;
- sharing information with peers in class;
- sharing information in a short, written text on an educational platform or in an e-mail,
- building knowledge about the semiotic resources of museums: space, objects and linguistic resources (labels, leaflets, audio recordings, albums, activity books) – all of which can be defined as metasemiotic knowledge.

#### **Building background knowledge**

Students need to become familiar with the field of the exhibitions before they start analyzing them. In academic contexts, Building Field essentially includes reading preparatory texts often with the help of scaffolding questions and the group discussion of these reading experiences (Dreyfus et al., 2015). In addition to reading, image research tasks can also contribute to building knowledge of the curricular area.

A week before the visit, the students read the article "Dumbing down for museum audiences: necessity or myth?" (Blunden, 2006), and we brainstormed a series of texts which are present in the museum. As both Blunden (e.g., 2006) and Hooper-Greenhill (1999) observe, museum learning and museum communication extend the exhibition event and space, and leaflets, catalogues, books, mobile apps and websites are also part of the whole exhibition experience. Before the second visit, the students were asked to read two more texts about learning in the museum (Hubard, 2007; Blunden, 2017), which served to further expand the students' knowledge of the topic.

As part of the home assignment, students were sent a link to the exhibition website and were asked to find out about the themes of the exhibitions. In the case of the first one, they listened to a podcast about speech bubbles in comics by the comics artist and theoretician Scott McCloud (99pi, 2018, <u>https://99percentinvisible.org/episode/speech-bubbles-understanding-comics-scott-mccloud</u>) on the website 99% Invisible. Before the second visit, the students were asked to explore the museum exhibition webpage and find an interesting piece of information on the Internet about the exhibition or the artists and share them in a comment below my note on the educational platform we used for class communication. Both Google Classroom and Edmodo platforms offer a user-friendly and safe environment for sharing materials, assigning tasks and posting questions and ideas. This encouraged students to rely on more resources in

the preparation process and also share the pieces of information they find with others. During Course 3, the group used Edmodo for online communication.

These preparatory tasks contributed to learning about the curriculum topic, establishing prior knowledge, and helped students reflect on discipline-specific features of the exhibitions. Taking students to exhibitions is beneficial in terms of implicit and explicit learning, and these visits can become beneficial through knowledge building about the field of multimodality and language development focusing on conceptual vocabulary development, guided speaking and scaffolded writing tasks.

#### Deconstructing the large multimodal text of an exhibition

Within the Teaching Learning Cycle (Rothery, 1994), the Deconstruction stage focuses on the features of a particular text type or genre through teacher-led modelling and student-led activities, which typically include finding examples of the modelled language features, reassembling segments of the text, and discussion of the linguistic patterns (Humphrey & Macnaught, 2011). Based on this approach, tasks before the exhibition sessions contributed to the students' museum experiences through the discussion of the theme (Building field) of the exhibition, the website of the exhibition and language use in exhibitions in general. Informed by my experiences and the students' feedback, the most successful tasks can be categorized in four main areas: learning to look, completing the exhibition visit worksheets, guided discussions and writing tasks after the visits.

In preparation for the visits, the picture and multimodal text description and discussion tasks (focusing on visual grammar, image-text relations and reading path) provided background knowledge and a certain level of confidence and authenticity for the students to engage with museum exhibitions. More directly, before the visits, the discussion of the students' expectations, reading about the themes of the exhibitions and giving scaffolding questions to answer during the visits helped students with an increased awareness of the semiotic features and the pedagogical potential of these exhibitions. The questions featured in Box 7 helped students organize their ideas during the exhibition visits and explore the most typical features of the exhibition as a multimodal text. The guided discussions focusing on these questions and the students' experiences were conducted to co-construct knowledge in the group, activating their descriptive, summary and interpretation skills in English. In terms of explicit and specific

language development, this helped students improve their advanced English proficiency on several levels. In terms of speaking, they practised presenting and commenting on descriptions. They followed modelled examples of image and multimodal text summary and interpretation. They also gained insights into how they can ask questions from their fellow students to clarify or challenge a statement.

The students were also reminded to share their opinions and memories of this exhibition with examples. An important pedagogical exercise was to remind students to downplay their strong personal preferences and apply analytical and disciplinary knowledge to reflect on the exhibits. Some students mostly focused on their likes and dislikes, at which stage they were reminded to rely more on the guiding questions seen in Box 7.

# Box 9.7

Guiding Questions for the Freud, Bacon and the London School Exhibition

Bacon, Freund and the Painting of the London School Hungarian National Gallery November 2018 Making Meaning with Visual Narratives

# Narrative

How does the whole exhibition construct a narrative? Which painting represents the most memorable narrative for you?

• How does it achieve this effect?

# Multimodality

What makes the exhibition a multimodal experience?

How does the multimodal aspect of the exhibition influence the meaning potential of the artworks?

What effect did the interplay of various semiotic resources have on the viewers? How does a visit like this encourage the understanding of a multimodal approach to narratives?

# Learning

How does the exhibition facilitate learning and knowledge-building in the museum? What resources are available?

What use of language is made in the exhibition?

How could you make the written texts more effective in the exhibition?

# Looking

Remember to focus on the visual aspects of the paintings. First, enjoy them. And then, observe them.

Think about some aspects of visual grammar

- Narrative structure: gazes, vectors
- Contact, Distance, Point of view
  - demand, offer, close up, angles, involvement, position of the viewer
- Information value: placement of elements
- Framing, layout, composition
- Salience: size, color

## Some questions to help you look

1. Where do you look initially?

- 2. What is represented?
- 3. How realistic is the image?
- 4. How does this image engage you?
- 5. How do all the elements combine together to make a coherent visual text?

Apart from the discussion of the students' expectations, the themes and the semiotics of the exhibition space, the students read about the use of language in museums texts such as labels, leaflets, activity books and other exhibition information materials (Blunden, 2007) before the

visits. Informed by this text, the group discussed a wide range of linguistic features of exhibition texts and labels in terms of the importance of context/environment, text density, syntax, word choices (everyday vs. academic items) and interpersonal meanings (addressing the museum audience in various ways) and the typography of the texts used. The differences between spoken and written English were also reviewed with implications for museum labels. This reading experience and discussions gave students some insights into how linguists can think about texts in different contexts for specific audiences. As pre-service teachers, future translators and language specialists, the students thought about how they can use this knowledge in text production for their students or in translation in the future. The deconstruction of museum texts prepared students to interact with the various texts in the exhibitions visited during the course. Apart from the linguistic outcome, they also gained knowledge is essential for classroom teaching practice.

#### Text production during and after the Visits: Joint and Independent Construction

Within the Teaching Learning Cycle model, the Joint Construction stage is realized in an interactive, collaborative form and guides students to produce a text in the genre they have focused on in the previous Deconstruction step. Here the students can experience and practice text production with the help of the teacher and their peers. Most of the scaffolding is then taken away in the Independent Construction stage to grow autonomy and text control. Joint Construction is the bridge between text analysis and independent text production. As Humhprey and Macnaught (2011) point out, a benefit of this stage is that it focuses on the dynamic process of text creation, while Deconstruction focuses on the text as a product. Both perspectives on texts are essential for academic writing and language development. The authors also explain that even if a short text is generated together in class, the students can benefit from it significantly as they experience the process of making lexical and grammatical choices, editing sentences and paragraphs, and generating new ideas together. This shared experience simply reveals what goes on behind the scenes during a writing process, and it gives the enjoyable task of thinking and creating together as a group.

Museum exhibitions offer plenty of opportunities to explore different types of texts from labels through information leaflets to activity books. These resources are especially valuable and instrumental in the hands of language teachers, who would like to use engaging experiences to generate language development. However, the richness of museum exhibitions can also be their limitations at first sight. They are large multimodal texts, which could be compared to operas in their complexity. Several levels of meaning-making devices come into action in an exhibition: image, objects, sound, video, written and spoken language, and space. During the course, apart from these multimodal aspects, it was essential to focus on written language. Ravelli (2006) explains that the most common genres found in museum texts are Reports and Explanations. Both are essential in the repertoire of language teachers, and they should contribute to language lessons. During the course, the students became familiar with features of museum texts, and realized that learning about such text creation is beneficial for text creation for L2 learning purposes. Both contexts need to define the content, the audience and the form of the text precisely for the most successful outcome. For this reason, creating labels and interactive activities became important tasks during the course. During the preparatory lessons for the museum visits, the class analyzed some labels and museum texts (offline and online) together, and we discussed the exhibition website.

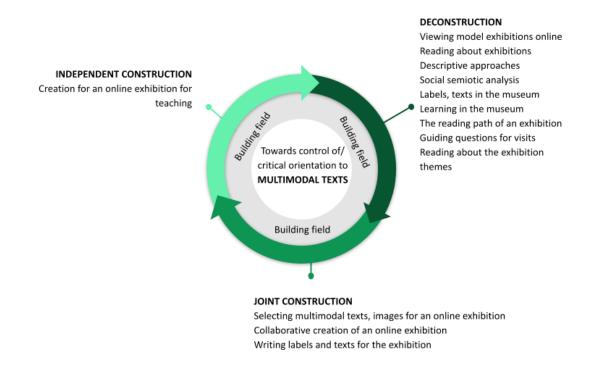
Based on my experiences, this Joint Construction stage of the TLC proved to be a challenging task for the language classroom in terms of focusing on a large multimodal text of an exhibition. This was not seen as a surprise as curators and museum specialists work on exhibitions for extended time periods, and it would be unrealistic to expect students to construct something similar to what they plan to visit. Although the Joint Construction stage cannot concentrate on constructing a whole exhibition, various texts can be constructed and recontextualized. This is how my objective was to create only a small text, as suggested by Humphrey and Macnaught (2011) in class, and we worked on a short label and description together in class. As an extended task, I see the pedagogical potential in the creation of a small online or classroom exhibition, and its basic principles can be practiced during Joint Construction.

The students' interest in the topic inspired the creation of a new task idea. One way of completing the TLC based on the exhibition visits is creating online exhibitions of the students' own works or research results based on a theme. First, the collaborative design of such a gallery can be informed by suggestions given by Caple and Knox (2012) regarding authoring picture galleries. Writing captions and texts for the students' galleries is a collaborative writing task which can focus on pedagogical objectives selected by the students. Then, in the final Independent Construction stage, students can create their own galleries or encourage their own students to create classroom galleries based on projects. This task solution only emerged during

classroom discussions and inspired some students to create a small gallery in their final presentation plans. Unfortunately, the time constraints of the course did not allow us to complete this task in class. The proposition of such a TLC is informed by my experiences and student discussions during the course and is presented in Figure 17.

## Figure 9.17

Exhibition Visits Within the Teaching Learning Cycle



During the courses, as an outcome of the Independent Construction stage, some students decided to analyze the pedagogical potential of online exhibition, and one student was inspired by the exhibition visits to propose a classroom exhibition design task based on the Roaring 20s. Moreover, the purpose of the exhibition visit was not the immediate outcome of creating an exhibition, the group focused on making meaning in these new environments. However, the exhibition visits served as one of the main fields of the review writing task, which is discussed in the next Chapter.

# 9.4.3 RQ 3: In what ways do exhibition visits support the students' multimodal literacy development?

In answering this question, I rely on the twelve end-of-course questionnaires completed by the students and analyzed above in the RQ2 discussion section, my own notes and the students' presentations at the end of the course. In general, the exhibitions have proven to be successful both in attendance rates and interaction. All 15 students during Course 3 participated in the visits, and one student who could not join the group on the date of the visit decided to go on her own. The main themes already introduced earlier in this chapter are summarized here as a reminder:

- multimodal awareness
- enactment of theories
- social semiotic approach
- personal development
- new perspectives
- review writing (not analyzed here)
- language in the museum (grouped under social semiotic approach)

Apart from the excitement of sharing such experiences, the students reported that they would not have gone on their own to these exhibitions. The events also supported my assumption that museums are rich places for interdisciplinary projects. Each student could find a connection with the exhibition themes based on their interest in language studies as well as in relation to their second disciplinary area.

Consulting the students' reflection on their museum experiences given to the answer "In what ways have the exhibition visits contributed to your learning?", we can establish the two-way, reciprocal relationship between exhibition visits and multimodal literacy. Exhibition visits are instrumental in Building Field in terms of knowledge about multimodal texts and their educational affordances. In return, the students' developing multimodal literacy skills contribute to their experiences in the museums. In my and the students' opinion, the act of leaving the classroom is a significant factor in this positive outcome, as one student said "I appreciated that we went to museums and did something outside the university" (S3_2018a). As Table 43 demonstrates, eight out of 12 students specifically reflected on how they were able to "see theory in action". By having to step outside the familiar learning environment where

the reading and discussion of abstract and theoretical concepts and interaction with projected images and books dominate the lessons into a complex multimodal space, the students are prompted to make connections between previously gained knowledge and their lived experience both creatively and critically.

# **Table 9.43**

Student	Student feedback	Themes
S1	"I know what to pay attention to, what to focus on, I can be much more conscious about exhibitions and evaluate	MULTIMODAL AWARENESS
	them."	
S1	"I didn't really enjoy writing the museum reviews	PERSONAL DEVELOPMENT
-	because it was much more difficult for me to reflect on	
	my experiences than I expected. However, I felt it was	
	useful for me."	
S2	"I've already mentioned it, but they were useful because	PERSONAL DEVELOPMENT
	I could apply what we'd learnt in class. It was an	
	amazing experience. I might have not gone to the Freud,	ENACTMENT OF THEORIES
	Bacon exhibition on my own."	
S3	"Both exhibitions were ones that I wouldn't have visited	NEW PERSPECTIVES
	by myself, so I have seen new things. The one with the	
	comics opened the world of comics before me because I	
	have never really read comics before. The Bacon	
	exhibition was also something new and made me think	
	about exhibitions in general in a different way."	
S5	"Maybe the museums visits, because I could feel the	ENACTMENT OF THEORIES
	gist of the whole aim of the course."	
	"I could analyse the picture in a more in-depth way,	SOCIAL SEMIOTIC
	maybe I could feel that I have more authenticity towards	APPROACH
<u>a c</u>	the exhibitions."	PERSONAL DEVELOPMENT
<b>S</b> 6	"I didn't like the cartoon exhibition, but I've mentioned	PERSONAL PREFERENCES
07	the reason why. I couldn't take part in the second one."	
S7	"Practically, it helped us to see theory in art. We could	ENACTMENT OF THEORIES
	experience it and think more about the theory, even develop new thoughts in relation."	
<b>S</b> 8	"I liked the second exhibition better, I really think that	MULTIMODAL
20	those paintings contained multimodal meanings. We	AWARENESS
	could really see what we have learnt about. I did not like	AWARENESS
	the first one, somehow comics are not very close to	
	me."	
S9	"Museum visits because they allowed us to get out of	ENACTMENT OF THEORIES
	the classroom."	
	"Comic books can and will be used as a learning tool.	NEW PERSPECTIVES
	The Freud family was even bigger and more successful	PEDAGOGY
	that I thought. Museum informational descriptions are	SOCIAL SEMIOTIC
	more difficult to create than I thought."	ANALYSIS
S10	"I learnt new things e.g., about comics and also I saw	PEDAGOGY
	two examples of using museums visits for educational	
	purposes."	
S11	"They broadened my knowledge (both personal and	PERSONAL DEVELOPMENT
	cultural knowledge). It was really useful to put the	DISCIPLINARY
	different theories and terms into context."	KNOWLEDGE
		ENACTMENT OF THEORIES
S12	The two exhibition visits, we had the opportunity to use	ENACTMENT OF THEORIES
	the acquired knowledge in practice.	
S12	Museum visits are cool and I am going to bring my	PEDAGOGY
	students to exhibitions as well.	

# Students' Feedback on Exhibition Visits

Linking the findings of this RQ3 with RQ1 and RQ3, the changes in the students' gazes imply the development of a multimodal gaze which was achieved by the tasks and procedures the students participated in during the course. Such a shift in the students' knowledge practices can be observed in their own comments during the post-visit discussions, their reviews as discussed in Chapter 10, and in their presentations at the end of the course. An important finding was that students started to look more carefully and discussed the exhibitions from multiple perspectives, entering into dialogues with each other. They paid attention to the reading path, the organization of the texts, the quality of the labels, the relationship between various sections of an exhibition, and the potential confusion the layout and text organization can cause for visitors. They also started to think in terms of language learning potential for their own teaching and learning. For example, students made such comments during the post-visit discussions during Course 2: "First I liked the faces and I noticed that how your visual reading path changes." Another student said: "The more I looked, the more happy faces I saw." They also started making connections between different semiotic modes: "This image reminds me of sounds of music." and "This image reminds me of a song." After the first museum visit in Course 3, students made comments about the confusion the labels caused, namely how certain technical terms were not introduced, and the exhibition texts assumed too much background knowledge without explaining them historically. Such criticism was powered by a clear understanding of the functions of language and compositional elements at an exhibition. The students learnt to reflect on their own experiences within an analytical framework which made discussions more relevant and accessible for anyone who had studied social semiotic multimodal analysis. At the same time, the students were also invited to rely on their own disciplinary knowledge areas and make connections with the disciplines they study at the university, becoming more aware of interdisciplinary meanings.

#### The role of language development in museum visits

A recurring idea in the students' comments was that exhibition visits were useful because "One could use the previously established techniques while also discovering something new." (C2_S3) Students also appreciated that during these visits they could "feel the gist of the whole aim of the course" (C2_S5), and that they were "refreshing" and they let them get out of the classroom. These visits have powerful pedagogical potential for several reasons. They proved to be motivating and engaging, and they take place in an informal space out of the classroom. This mental and physical space that we cross during our walk or short journey to the museum is important for the students to prepare for something new and real. Out of the classroom walls,

the students see that they can use previously studied technical terms in a new way, and they are motivated to recontextualize scientific knowledge in an everyday environment.

These various benefits of museum visits can be further observed from the contribution of language development to multimodal literacy development. The guiding principle of studying the link between various semiotic resources and language comes to life during these visits. In the meaning-making process during an exhibition visit, the most powerful tool the students had was their shared language, English. The students used English for real language practice: speaking, writing, reading and viewing. However, based on my observations, speaking about the exhibition experiences was also a challenge at first. The guiding questions helped students focus on meaningful exhibits, texts and observe the organization of space, the interaction of texts and the subject matter of the exhibitions. Students were encouraged to listen to my own introduction, then they were asked to describe the exhibits and various semiotic resources. These tasks contributed to practising their analytical skills in speaking. During the post-visit discussions, students used their own notes and memories to provide evidence to their opinions and interpretations, and they also made intertextual observations about the exhibition topic.

Giving enough time to the students to wander around alone or in pairs of groups proved to be an essential step in this learning process. It was the time when they had the opportunity to describe and explain details to each other, point out information the other might have missed and ask questions from each other and me. In a way, museum exhibitions naturally promote thoughtful meditation as well as peer and group dialogues in a real-life context. The personal exploration of the exhibition space was aided by guiding questions I provided the group with right before the visit. Apart from the on-site peer discussion, the whole group gathered to talk about the whole exhibition experience. Dedicating enough time is much appreciated by the students, and as some of them pointed out, even longer discussions are beneficial. Not only do these discussions encourage students to summarize, describe and explain what they saw, but they can also listen to each other's observations and opinions.

As I experienced, the students also enjoy listening to model analysis provided by the teacher. All along this discussion process, the students continuously use the new concepts and expressions introduced during the course, such as "reading path", "spatial meaning", "congruence of meanings", "salient features" and provide examples to these complex terms from the exhibitions. Apart from these social semiotic terms, the students also had the chance to practice talking in terms of the theme of the exhibitions, for example anthropology and history or a variety of painting styles and subject matters. The students also find engaging interdisciplinary topics to share with each other. For example, students whose second major was History could explain the historical background, others with a second major in Literature or Spanish could make links with their own studies. Both in terms of vocabulary development, interaction in discussions and writing tasks, students develop language skills during these visits. Although some students found the writing tasks to be difficult, they also realized their usefulness for their language proficiency.

Museum spaces create not only engaging and motivating learning opportunities, but they also provide rich educational contexts in which students feel the need to engage in conversations to make meaning with their peers, reflecting on the wide range of modalities present in the exhibitions. In other words, as Blunden and Fitzgerald (2019) point out, for both students and teachers, these visits "can offer unprecedented opportunities to learn about and through different modalities" (p.194).

## 9.5 Summary

The study presented the procedures and tasks which supported the design and organization of two exhibition visits within Course 3. The most significant theoretical framework that defined both the analysis and conceptualization was the Specialization dimension of Legitimation Code Theory. Through a presentation of epistemic and social relations and the specialization codes, the nature of students' knowledge practices became visible, and suggestions for the development of a trained gazed have been established. Knowledge about knowledge practices can clearly guide teachers and course planners in understanding what the students' needs and interests are and the types of pedagogical tasks that work effectively in addressing them. By gaining information about the students' knowledge practices, their dispositions and ways of knowing become visible, which results in understanding their possible learning paths ahead.

The students' museum experiences were influenced by the novelty of the exhibition visit, and by the fact that in the informal context of the exhibition, they have the chance to see theory in practice. The recurrent themes of multimodal perspectives including the new approach to multimodal analysis indicate that the scaffolded reading of theoretical and analytical texts, research tasks and group discussions contribute to the positive experience of museum visits. Students also reflect on the use of language and the possibilities of learning in these contexts, and this relates to the discussion of linguistic resources, labels and learning in museums.

Although pre-service teachers often feel the lack of authenticity and the need for specialized knowledge during exhibition visits, explicit instruction in the field of multimodal literacy can make them feel better equipped to consider such visits in their own teaching. By dedicating time and energy to these visits, the pre-service teachers also understood that such events are worth their time, and they ensure valuable learning opportunities which would not be accessible within the classroom walls. This characterization reinforces the definition of museums as "hybrid learning contexts" (Mutta, Peltonen, Augustin & Varhegyi, 2018, p. 7), creating both explicit and implicit learning opportunities, and promoting the importance of choice and shared experiences in learning.

Echoing the ideas of Maton (2018), there are explicit and implicit benefits of engaging in museum visits. Explicitly, when students visit a museum, they access new information about the arts and other disciplines, and they have the possibility to enact theories discussed in the classroom. During well-designed exhibition visits, the immediate impact includes the recontextualization of new content knowledge as well as guided language practice. Implicitly, as Maton (LCT, 2018) continues to remind us, students learn that art is something that is worth our time and effort, it is important to share and discuss cultural experiences, and they develop the necessary skills to share ideas in a community. In this process, English as their second language became a bridge between experience and knowledge.

## CHAPTER 10: The role of writing instruction in the multimodal classroom

## 10.1 Introduction

In the previous chapter, I presented how exhibition visits were gradually integrated into the course structure of Course 3 based on the positive experiences during Courses 1 and 2. Case study 2 focused on the tasks that contributed to the appreciation of exhibition visits and how these resulted in multimodal literacy development in a group of students. As it has already surfaced in the previous chapter, writing had a significant role in shaping the students' learning in the context of museum experiences. In this chapter, I analyze and demonstrate the role of writing instruction in the multimodal classroom with a special focus on the writing tasks related to the exhibition visits based on my research within the same group as in Case study 2. One of the aims of the *Making Meaning with Visual Narratives* course was to develop the students' multimodal literacy skills and to guide them in gaining control over multimodal texts. In this process, at the beginning of Course 1, speaking and small writing activities such as descriptions dominated the course. As I developed the structure of Course 2, I included several writing tasks, which were well-defined by Course 3. One of the aims of the writing tasks was to help students reflect on the multimodal texts (such as a picture book or an exhibition visit) from the perspective from their social semiotic multimodal studies.

This study shows how two pedagogical approaches were implemented in the context of Course 3 focusing on multimodal literacy development. The two frameworks are genre-based pedagogy informed by Systemic Functional Linguistics (SFL) (Martin & Rose, 2008) and the Semantics dimension of Legitimation Code Theory (LCT) (Maton, 2013, 2014) as introduced in Chapter 5. Genre-based pedagogy developed by SFL educational linguists informs scaffolding literacy development with a focus on the semiotic features of texts. LCT is a sociological framework for researching and informing educational practice, and it conceptualizes knowledge practices and their organizing principles within social fields of practice. More specifically, the Semantics dimension of LCT conceptualizes organizing principles underlying knowledge practices through their semantic codes. It is important to keep in mind that SFL and LCT are separate theories with 'different insights that are complementary and which together can offer greater explanatory power' (Martin, Maton & Doran, 2020, p. 26). In the context of this research study, they are brought together to support literacy development mostly by revealing how students can access academic knowledge in the context of a unique artistic experience. However, the two theories offer different aspects on how

students represent experiences, insights and knowledge in academic texts, and the text analyses presented here do not aim to prescribe certain knowledge practices to the different stages of their texts.

The study demonstrates how the understanding of genre structures (Martin & Rose, 2008) and insights into the organizing principles of knowledge practices by examining context-dependency as explained in LCT Semantics (Maton, 2014) contributed to changes in the students' Academic English written production based on the experiences of visiting art exhibitions during the course.

#### 10.2 Research questions

One of the aims of the 'Making Meaning with Visual Narratives' course was to develop the students' multimodal literacy skills and to guide them in gaining control over multimodal resources. However, aiming theoretically too high in these reflections, in other words the "Icarus effect" (Maton, 2013, p. 19), would be counterproductive because it would only present theoretical knowledge without the ability of connecting abstract concepts with experiences. In this respect, knowledge-building during the course was designed with semantic shifts (Maton, 2013) in mind to visibly connect the students' previous experiences and the shared experiences with the abstract concepts and analytical framework of social semiotic multimodality (e.g., Kress 2010).

Within this context, I formulated three research questions in connection with the students' written responses to two exhibition visits during the autumn semester of 2018.

RQ 1 How does the review writing task contribute to knowledge-building during the course?

RQ 2 What knowledge practices are present in the students' reviews?

RQ 3 How can genre-based pedagogy contribute to the students' learning?

Inspired by these experiences, in the autumn semester of 2018, I formulated three research questions in connection with the students' written responses to the two exhibition visits.

#### 10.3 Research methods

#### 10.3.1 Research context

Students usually arrive with diverse experiences and knowledge of text types at the English Studies programs at universities. In the Hungarian context, most of the language development courses focus on perfecting students' spoken and written skills for an advanced level (CEFR C1) proficiency exam at the end of the first year. However, there is no uniform understanding regarding what genres are expected from students at different courses and universities as course coordinators create the writing and language development syllabi based on different approaches to genres and writing pedagogy. The most common written tasks are argumentation, interpretation and critical reflection in English Studies programs. In this context, SFL-informed genre pedagogy provides a clear overview of guidance for the writing instructor and the students.

In a foreign language learning context, previous experiences with genres in the students' L1 often influence their writing in new educational contexts (e.g., Kang, 2005), and this issue of transfer of L1 writing practices needs to be remembered during writing instruction. Several elements of the Hungarian secondary school exam text types correspond to the taxonomy of school genres described by Rose and Martin (2012). Secondary school exams in Hungarian Language and Literature (Oktatási Hivatal, 2017), require knowledge of genres from the genre families of arguments and text responses: exposition, critical interpretation and comparative critical interpretation of literary works. Control of bureaucratic and rhetorical text types such as complaints, requests, comments, appraisals and letters of reference are also expected by the end of secondary education. However, at secondary school level English, students are not expected to be familiar with academic genres. Instead, the following text types are defined as requirements: at intermediate level (Common European Framework of Reference, CEFR B1) personal communication (e-mail, message, blog, journal entry), invitations, letters; at upperintermediate level (CEFR B2) letter to the editor and article for a (student) newspaper (Oktatási Hivatal, 2017). This suggests that students need a new introduction to academic genres in English in the context of their university studies.

### 10.3.2 Participants

In the autumn term of 2018, there were 15 students in the course, and they all completed the review writing tasks as summarized in Table 18. Thirteen students followed the English teacher training program and had another field of study apart from English, one student was in the English Studies program, and one student was a visiting student. The students' level of English was advanced (CEFR C1 and C2), and they were in the fourth year of their studies.

## Table 7.18 (repeated detail)

Participants of Course 3

Time	<b>Course category</b>	Course title	Participants	Specialization	Year
2018	Specialization in	Making	15	15 OTAK	$4^{\text{th}}$ - $5^{\text{th}}$
autumn	Applied	Meaning		1 MA	
Course 3	Linguistics	with Visual		1 Erasmus	
	-	Narratives			

## 10.3.3 Data collection methods and procedures

A glimpse at the main blocks of the course in Table 44 reveals its organizing principles, informed by the phases of the TLC (Rothery, 1994). During the first, Deconstruction phase, students were introduced to social semiotic multimodal analysis through image and multimodal text discussions and reading tasks. As a special extension, five lessons were dedicated to two museum visits, which are described as the lessons of the intervention, based on a complete TLC specifically designed for the purpose. In the final, Independent Construction phase of the whole course, during the last two seminars, the students presented their research projects inspired by the course.

The written tasks comprised four different types of texts during the course: recounts, descriptions, reviews, and a slideshow/poster presentation. First, students wrote recounts of childhood reading, and then recounts of memorable museum experiences to recall significant events which had shaped their own relationship with reading and museums. During the first lessons, to practice multimodal analysis, students wrote descriptions of images and multimodal texts such as paintings, picture book pages, websites, and magazine covers. Then, during the exhibition visits, the students wrote two reviews of two separate exhibitions. The final presentation task was the creation of a multimodal text such as a presentation.

## **Table 10.44**

	Lessons 1-3	Lessons 4-5	Lessons 6-10		Lessons 11-13
Content	Guided text discussions; Theoretical readings	Detailed text discussions, focus on visual grammar, intermodal relations, picture books	Exhibition 1 Pre-visit preparation: speech bubbles and comic books; language and learning in museums; Post- visit discussion	Exhibition 2 Pre-visit preparation: online resources to learn about the exhibition; language and learning in the museum; Post- visit discussion	Students' presentations of their chosen topics on multimodal text analysis
Writing tasks	Picture descriptions, Recounts	Review examples	Exhibition review 1	Exhibition review 2	Slideshow / poster presentation
TLC phases	Deconstruction		Embedded TLC i exhibition visits	in the context of	Independent Construction

Overview of Course 3 Schedule

## 10.3.3.1 Scaffolding review writing: lesson steps

While genre-based pedagogy informed explicit writing instruction through its focus on the context and structure of the text, LCT Semantics informed the organizing principles of how specialized knowledge demonstrated in the students' reviews. In what follows, I give an overview of the implementation of these approaches in pedagogical tasks before, during and after the exhibition visits.

The sequence discussed in this study focuses on the specific TLC designed around the two exhibition visits. Preceding and during the exhibition visit block of the seminar, two sessions were dedicated to the discussion of comic books, picture books and illustrated books in class. After the shared reading and analysis of some books, students selected a book and presented it to their peers. During these oral book presentations, the three main stages of the review genre were introduced. Following this session, the students were encouraged to read reviews in popular magazines and newspapers and also revised the stages of the review genre through model texts (Martin & Rose, 2008). A useful addition to this step was the joint drafting of a review and re-ordering the paragraphs of model reviews.

Preceding and during the exhibition visit block of the seminar, two sessions were dedicated to the discussion of comic books, picture books, and illustrated books in class. After the shared

reading and analysis of one book – for example, *Where the Wild Things Are* by Maurice Sendak (1963) – students selected a book and presented it to their peers. Some students brought their most cherished picture books to class and worked with them. During these oral book presentations, the three main stages of the review (Martin & Rose, 2008) were introduced. Following this lesson, students completed a research task, looking for reviews of books, concerts, exhibitions or films of their own interest. They were encouraged to find these reviews in popular entertainment magazines and newspapers. During the next session dedicated to writing and language practice, first the stages of the review genre were discussed through model texts, and then this structure was compared against the students' own findings. Other selected texts from online newspapers and blogs further illustrated how the review genre is structured in popular journalism. One review *The New York Times*, called "Inside the Box" (Wolk, 2012) introduced a graphic novel. Another text from The Guardian also concerned a graphic novel (Ware, 2014).

During the same sessions, the students were also introduced to the LCT Semantics concept of context-dependency with the help of a tutorial video (AUT literacy for assessments, 2018) on using semantic gravity (i.e., the context-dependency of meaning in texts) and discussions about semantic gravity in writing and teaching. For easy access and clarity, semantic gravity was illustrated through an overview of linking concrete experiences with generalizations and theories/concepts, which represents a three-level analysis of semantic shifts.

The first exhibition visit took place in a small gallery near the university. The title of the exhibition was *Kids'n'Comics*, and the exhibits were artworks of contemporary Hungarian graphic artists. The exhibition was organized to guide the visitor through stories of growing up. This small exhibition space created opportunities for collaborative group dialogues before, during and after the exhibition. The second exhibition visit happened at the *Bacon, Freud and the Painting of the School of London* exhibition at the Hungarian National Gallery. This famous and popular exhibition displayed almost ninety paintings on two floors and several rooms. The students received a list of questions organized around the topics of multimodality, learning and language in the exhibition (see Appendix H for a full list of questions).

During the exhibition visits, further scaffolding was provided through a list of viewing questions, directing the students' attention to the presence of semiotic resources and the learning opportunities they offered. The reviews were written after a short class discussion that

followed the exhibition visits. Students received feedback both in terms of the structure and the logical development of the review. In the case of reviews that presented strong context-dependency or no semantic shifts, the feedback included comments on semantic waves in the paragraphs. There was a slight modification in the First and Second Review Writing Tasks in terms of their wording, which can be compared in Boxes 8 and 9.

# Box 10.8

The First Review Writing Task

Write a review about the visit to Deák 17 Gallery. In your review, discuss the following topics.

- 1. Describe the context of the visit.
  - Why did you visit? What were your expectations?
- 2. Describe the exhibition.
  - Describe the whole exhibition. OR
  - Choose an interesting artwork and describe it.
- 3. Evaluate the visit.
  - Write about your own response.
  - How does the exhibition relate to the course?

Write your review in 600-800 words.

After the second visit, students prepared another review based on the instructions in Box 9. The reviews were assessed with a focus on the structure and the organization of ideas in the texts. In both writing tasks, students were asked to take on the role of a language teacher who writes for fellow teachers about the exhibition in an English language teaching journal.

## Box 10.9

The Second Review Writing Task

Write a review about the 'Bacon, Freud and the Painting of the School of London exhibition. In your review, discuss the following topics.

- 1. Context
  - What is this exhibition about?
- 2. Description
  - Describe the use of language and the interplay of semiotic resources at the exhibition.
- 3. Evaluation
  - Evaluate the use of written text in the exhibition.

Write your review in 600-800 words.

In this final written assignment, the students were expected to demonstrate an understanding of specialized knowledge in their own writing. Responding to the everyday experience enacting academic, expert roles demanded a shift in the students' way of thinking. They needed to view this exhibition having the knowledge of semiotic resources and pedagogical value of an exhibition visit. Changing their social role in the context of the visit also meant changing the knowledge practices they enacted in the reviews. This conceptual development is related to a higher level of semiotic mediation, described as *metasemiotic mediation* (Coffin & Donohue, 2014, p. 117). Apart from the metalanguage of genres, the metalanguage of semiotic resources also gave access to more meanings within this academic discourse.

#### 10.3.4 Data analysis methods and procedures

The two sets of exhibition reviews written by the 15 students were collected, resulting in 30 reviews with each review between 600 and 900 words. These texts were analyzed in three cycles. The first reading of the texts happened during the course, when feedback was given to the students, focusing on the review stages and semantic waves. Then, the second and third readings provided more in-depth analysis of the texts with the same focus points. First, I examined the students' understanding of the review genre in the two sets of texts. Second, I looked at the semantic gravity (context-dependency) of the reviews, coding the texts based on meaningful units, which were sentences or clauses in some cases. Both tasks can be consulted in Appendix J.

The first reading of the texts happened during the course, when feedback was given to the students, focusing on the genre stages and the characteristics of semantic gravity. Then, the second and third readings provided more in-depth analysis of the texts with the same focal points. First, I examined the students' understanding of the review genre in the two sets of texts. Second, I looked at the context-dependency of the reviews, coding the texts sentence by sentence, and in some cases, clause by clause.

To guide the analysis and make the coding decisions transparent, a translation device was developed based on other research studies enacting LCT semantic gravity. Three translation devices (Maton, 2014; Georgiou, 2016; Kirk, 2018) were studied in detail. The basic principle of creating a translation device or external language of description (Maton, 2016) is the same across all translation devices enacting semantic gravity, that is that they represent LCT concepts and connect them with the description of the coded content and examples from the

data. This way, these translation devices can be read from left to right and vice versa, making the analysis explicit and transparent. The translation device for this particular study is presented in Table 45. The semantic gravity analysis of two sets of reviews can be consulted in Appendix L.

# **Table 10.45**

Semantic gravity	Coding categories	Coding of responses	Description of coded content	Example quote from student reviews
Weaker	SG	Enacting theories	Student refers to a theoretical principle, specialized or abstract knowledge without reference to the exhibition	"As Gunther Kress expresses particular perceptions can be conveyed by different semiotic modes." (C3_S5_R2)
	SG-	Generalization	Student makes generalized comments about the exhibition while explicitly providing some references to multimodal perspectives	"Last but not least, size is also a means of meaning- making." (C3_S5_R2) "Besides language and the paintings, as semiotic resources, other signs of meaning-making are present in this exhibition." (C3_S5_R2)
	SGØ	Summary	Student summarizes the exhibition experience	"photographs have a quite important role in some artists' work" (C3_S5_R2) "Visualizing the exhibition as a timeline enables us to discover the incredible dialogues between artists." (C3_S5_R2)
	SG+	Description	Student describes the exhibition space and objects with concrete examples	"The exhibition presents almost ninety paintings from painters of the London School (Francis Bacon, Lucian Freud, Frank Auerbach, and Leon Kossoff), and also from contemporary artists who have been inspired by their figurative work of art (Cecily Brown, Lynette Yiadom-Boakye)." (C3_S5_R2) "Francis Newton Souza is playing with light in <i>'Two Saints in a Landscape'</i> , a completely black painting" (C3_S5_R2)
Stronger	SG++	Personal response	Student reflects on personal engagement, opinions and emotions during the exhibition experience	"I was a bit disappointed, but fortunately I was able to find some quite interesting comics" (C3_S5_R1) "I also liked that both the drawings and the texts had a big enough size to read and look at." (C3_S5_R1)

Translation Device for the Semantic Gravity Analysis of Students' Exhibition Reviews

During the analysis and coding of the reviews, the first readings determined the strengths of context dependency that could be observed. This translation device was shared with fellow LCT researchers who gave me feedback about the clarity and accuracy of the coding. This is how five levels of semantic gravity were defined for the analysis of the student texts based on the variety of the knowledge practices they exhibited in the reviews as can be read in the 'Description of coded content' column. In the teaching practice, these were reduced to the three levels of concrete experiences, generalized ideas and theories. For example, if the content contained expressions such as 'I was a bit disappointed' or 'I also liked that', the response was coded as [SG++], functioning as the students' self-reflection. Such a perspective gives insights into the student's personal reactions and emotional engagement. The next level, coded as [SG+], contained detailed descriptions of the exhibition space and objects such as 'Francis Newton Souza is playing with light in 'Two Saints in a Landscape', a completely black painting.' This describes a concrete example from the exhibition, informing the reader about the context of the event. Descriptions which summarize the exhibition experience, for example, 'photographs have a quite important role in some artists' work' were coded as [SGØ]. When students described the exhibition space while explicitly providing some references to multimodal perspectives, their responses were coded as [SG-], for example 'size is also a means of making meaning.' The weakest level of semantic gravity was coded as [SG--], representing abstract and specialized knowledge, often referencing academic work. For example, the response 'Kress argues that particular perceptions can be conveyed by different semiotic modes' introduces a theoretical approach without any references to the exhibition space.

#### 10.4 Findings and discussion

In the following section, I will answer each research question (RQ) by first presenting the results of the analysis, and then interpreting and discussing them. One pair of reviews by the same student is used to illustrate the findings. This pair of reviews, as also explained in the results of the RQ2 is representative of the whole group in terms of the changes in students' semantic profiles.

# 10.4.1 RQ 1: How does the review writing task contribute to multimodal knowledge-building during the course?

This research question aimed at understanding how review writing tasks shaped the students' museum visit experience in the context of the course. As introduced in the overview of the context of this research, the students' writing was supported by the scaffolding tasks which

helped with the different genre stages as described by Martin and Rose (2008). Reading the texts in three cycles during the data analysis, eclectic writing practices were found in all of the students' first reviews. Most typically, the students' initial reviews contained elements of a variety of genres such as recounts, personal responses and critical interpretations with elements of descriptions.

## **Table 10.46**

Paragraph	Expected genre stage	Observed stages: genres	Example from data (C3_S5_R1)
1	Context	Record of events: recount Reaction: personal response	"I visited the exhibition mostly because it was a group activity and I have an interest in the topic."
2	Description	Description: review Record of events: recount	"When I saw the first scene I immediately felt the connection; it drew my attention."
3	_	Background: historical	"To be honest, this realization I encountered made me feel good in a way that I could finally benefit from my history courses at university. On top of that, I was working in a summer camp for children, where we dealt with the Roman Empire, and I was so proud of my little brother, who also took part, that he had learnt the name of the roman sword, whereas a lot of people do not know."
4	_	Evaluation: review	"This shows the numerous adaptability of comics."
5	_	Evaluation: personal response	"As a reflection on the visit itself I could start with the relevance to the course."
6	_	Reaction: personal response	"Personally, I felt empowered by the little knowledge I gained so far."
7	Evaluation	Reaction: personal response	"Finally, I would like to add that this kind of group activity fulfils my requirements for an open-minded educational setting."

Genre Structures in a First Review (C3_S5)

Table 46 shows a set of examples of the different elements detected in a typical Review 1. This text was also used to illustrate the semantic gravity analysis in RQ 2. The full text, together with another example review can be consulted in Appendix K. After the feedback given on the first reviews and the discussion of the aim of each stage, the second set of reviews showed more control of the review structure, with a growing tendency to include interpretive and analytical comments instead of personal comments about the exhibition details during the Description stage. There were only 4 students who produced a review based on the task

instructions. However, the majority of the group, 8 students followed the expected three stages but also included texts typical of the stages of analysis, evaluations or personal responses in the descriptive paragraphs. Three students' texts strongly combined personal responses, recounts and descriptions all through their texts. An interesting change after the first reviews was the students' tendency to include multimodal analysis based on the newly studied theoretical concepts. Except for the three cases of strongly mixed texts, personal remarks were shared in the Evaluation stage, taking the role of the language teacher, not the everyday museum visitor.

The skill of writing in a particular genre is necessary for teachers and professional writers, as they are often assigned to teach or write based on precise guidelines. Implicitly, students are expected to possess these skills by their secondary school exams. In the first reviews, students based their observations on their personal preferences, feelings and opinions, and less on objective descriptions, analysis and evaluation. The reasons for the initial writing challenges can be the result of the transfer of writing attitudes acquired in the students' L1 writing education and the lack of clear instructions in their writing experiences. These interpretations can be further investigated with the help of interviews. The shift in the students' positions is also seen as a result of the activation of their freshly encountered knowledge and the introduction of explicit genre pedagogy.

The most significant observation regarding writing tasks is the need for clear specifications about the function of the stages in the genre, and making the students understand that good observational skills manifest in written descriptions, which are necessary for further analysis and evaluation. The two review writing task instructions are presented in Appendix J, and they demonstrate how the expected genre stages were clarified in the second review writing task. When students become confident with writing various text types for specific audiences, they can organize their own observations and ideas in a meaningful way, and they can be prepared for critical interpretation and reflection. This way a review writing task is an important step in building knowledge about a certain topic such as the pedagogical value of exhibition visits. Based on my observations, it is the teacher's responsibility to give enough guidance and clear criteria regarding the expectations of the text production, even with simple tasks such as a review writing.

In terms of multimodal knowledge building, the reviews served as tools that facilitate reflection after each exhibition visit. These tasks also encouraged students to organize their ideas in terms of revisiting the context of the experience, and then describing the overall exhibition space seen as both a multimodal text and community experience. Finally, reviews invited students to write evaluations informed by their newly gained knowledge about multimodality and multimodal learning. The review writing task became the contemplative ending of the exhibition which enabled students to enact theoretical and analytical approaches towards multimodal texts based on a real experience.

#### 10.4.2 RQ 2: What knowledge practices are present in the students' reviews?

As discussed above, this study draws on the LCT concept of semantic gravity to understand the different knowledge practices demonstrated by the students. The specifications of the multimodal social semiotic disciplinary context of the course resulted in clear expectations regarding what knowledge practices needed to be demonstrated in the texts, and a wide semantic range was estimated in the reviews. Writing about an exhibition visit implies the necessity of context-dependency, with exact details of the exhibition space and objects. Since the students were assigned the role of an expert teacher who prepared the review with knowledge of the pedagogical and multimodal meaning-making potential of museums, they were also expected to demonstrate insights from such perspectives.

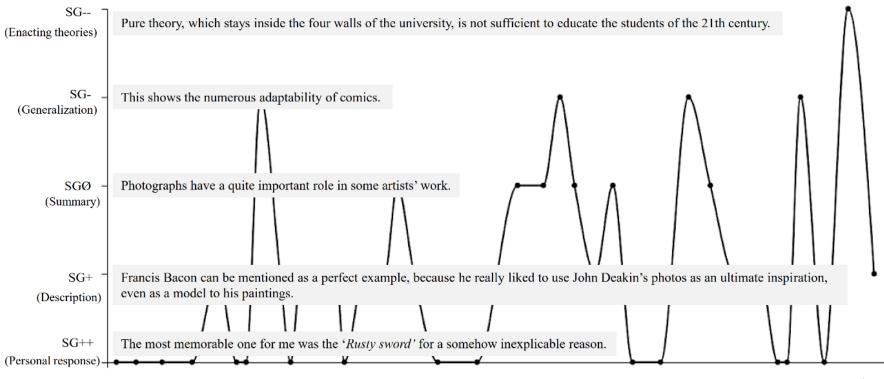
As described in the previous section on the genre specifications, the first set of texts mostly contained elements of personal responses and recounts. From the perspective of semantic gravity analysis, such elements in the students' texts resulted in strong semantic gravity within the writer's personal context, instead of the expected description of the museum space or summary of the experience. This is the main reason for the introduction of the coding level SG++, which indicates the strongest level of context-dependency, representing opinions and observations strictly from the viewer's own perspective, locked in the immediate context of the self.

The semantic profiles presented below in Figures 18 and 19 show tendencies of the changes in the most typical students' semantic profiles in Review 1 and 2, who followed the review structure but still combined different genre elements in them. Figure 18 presents one detailed semantic gravity analysis of a typical first review, based on clause and sentence level analysis of the students' text already featured in Tables 45 and 46. Examples from the student's text are

added to the semantic profile, and the complete translation device used for the analysis can be consulted in Table 45. For insights into how the semantic gravity analysis was carried out, consult Appendix L. Two sets of reviews (C3_S1 and C3_S5) have been added there to show how the text markup and the line graphs are created through 5-level semantic gravity coding with the SG++, SG+, SGØ, SG- and SG- -as presented in Table 45.

# **Figure 10.18**

Semantic Gravity Analysis of the First Exhibition Review (C3_S5_R1)



Time

The sentences at the beginning of the text (the first four black dots) show strong semantic gravity which reflect a series of personal comments about the students' feelings at the exhibition, for example:

I visited the exhibition mostly because it was a group activity and I have an interest in the topic. [SG++] I have tried to use comics in my English lessons, but I have not exposed myself to them enough yet. [SG++]

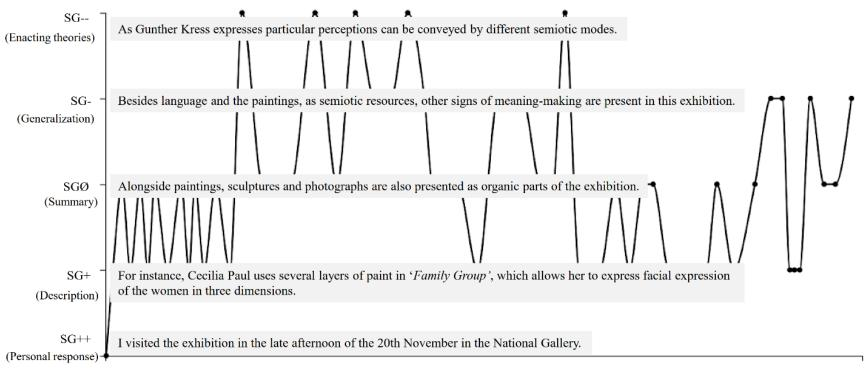
This example from the second paragraph of this review shows how the students shift between description, personal response, generalized ideas and multimodal perspectives:

The most memorable one for me was the '*Rusty sword*' for a somehow inexplicable reason. [SG++] When I saw the first scene, I immediately felt the connection; it drew my attention. [SG++] I fell in love with [SG++] the concept of a tricolour comic, especially the concept of adding a third emphasizing colour to the black and white 'background'.  $[SG\emptyset]$ 

In this first text, the student shared details of the exhibit, but it was presented from an extremely personal perspective, almost as if this piece of text was part of a letter to the friend. After the feedback given on this first review, the students' second writing showed less focus on the personal feelings, and more on the exhibition itself. As a comparison, Figure 19 presents the semantic gravity analysis of the same student's second exhibition review.

# **Figure 10.19**

Semantic Gravity Analysis of the Second Exhibition Review (C3_S5_R2)



Time

In the second review, the semantic threshold has clearly moved up a level, which, consulting the translation device created for the study, shows the point of reference, the concrete examples were based on the exhibition space and not on the student's own personal experience. This profile also shows a typical writing strategy of introducing highly valued expert voices as introductions to observations, thus structuring the descriptions through multimodal theories, which is not necessarily typical in entertainment reviews:

Alongside paintings, sculptures and photographs are also presented as organic parts of the exhibition. [SGØ] Alberto Giacometti's figurative sculptures can be seen as the adaptation of the paintings; as the characters would come alive. [SG+] This serves a complementary role in meaning-making, as a film adaptation to a book. [SGØ] Photographs have a quite important role in some artists' work. [SGØ] Francis Bacon can be mentioned as a perfect example, because he really liked to use John Deakin's photos as an ultimate inspiration, even as a model to his paintings. [SG+]

In this second example, the student provides a summary of the exhibition, and at the same time gives insights into observation techniques and illustrates the commentary with concrete artistic examples.

The most significant result is that the students' point of reference became the exhibition itself instead of their own personal memories and feelings induced by the exhibition. Similar changes can be seen in 12 reviews, but three of these concentrated their personal reflections in the evaluation which means stronger semantic gravity [SG++] in the Evaluation of the exhibition. 12 students kept a raised semantic profile at the level of [SG+], which indicates a focus on the museum as a source of examples. Three students kept the subjective, personal engagement in the second review, showing signs of knowledge-based observations, but still seen through a lens of personal beliefs, opinions and feelings all through the description.

After the feedback on the first reviews, students gained understanding of the different knowledge practices, achieving a wider semantic range with the introduction of multimodal viewpoints through descriptions and illustrative details from the exhibitions. Another course with similar writing practice would most certainly help students with more confident control of their knowledge practices in different interactions and writing tasks.

#### Semantic gravity waves and knowledge-building

The semantic gravity analysis indicates that the move away from a strong reliance on their personal perspectives was the first major shift the students performed. The distancing objectivity of descriptions is what prepares students for forming an evaluation, and then for the analysis and critical interpretation of texts and events. Creating these shifts and weaving the experiences with viewpoints demonstrating specialized knowledge are essential practices for taking part in well-informed and knowledge-powered dialogues in the classroom or any discourse community. Responding to the everyday experience enacting academic, expert roles demanded a shift in the students' way of thinking. Changing their social role in the context of the visit also meant changing the knowledge practices they enacted in the reviews. This conceptual development is related to a higher level of semiotic mediation, described as "metasemiotic mediation" (Coffin and Donohue, 2014, p. 117). Apart from the metalanguage of genre pedagogy, the metalanguage of semiotic resources also gave access to more meanings within this academic discourse.

Based on these results, semantic gravity analysis can be used as a teaching and feedback tool to help students make visible these shifts between their knowledge practices, and as an analytical tool as well. An important step is the creation of the translation device presented earlier in this paper, which can be adapted for different research contexts.

## 10.4.3 RQ 3: How can genre-based pedagogy contribute to the students' learning?

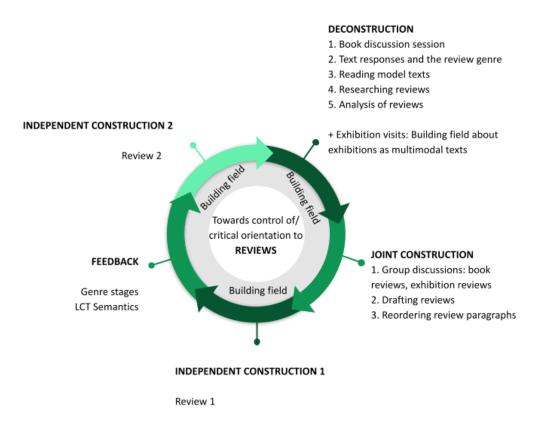
The discussion of this research question is based on the insights provided by the intervention procedures and the analysis presented above. The development observed in the students' review writing can be interpreted as the result of explicit genre-based pedagogy implemented not only in the intervention phase, but all through the course design. Students were asked to write different genres for different pedagogical purposes all through the course. First, the recount of a memorable experience activated their own memories of museum visits. These texts, already shown in Chapter 9, contained a strong focus on personal experiences, which shows a previous pattern of anchoring their reviews in their own experiences. However, the recognition and ability to write in a different genre structure is a legitimate expectation for an advanced level English Studies student. Then, the picture descriptions prepared them for the objective description of multimodal texts. The multimodal text analysis enacting theories helped them enact new concepts of social semiotic multimodality which they relied on in the

final presentations. The reviews discussed here as part of the intervention had the greatest impact on the students' understanding of the social and pedagogical role of different texts not only in education, but in other aspects of their lives. Only one student mentioned not enjoying review writing at all, and another one, who did not enjoy it, wrote that they "felt it was useful." Five students explicitly reflected that they either enjoyed or found the review useful, saying for example "I enjoyed the exhibition visits and the review writing tasks the most because I could use my fresh knowledge in this topic, and I got feedback on it" (C3_S2). Some students also pointed out the novelty of this task, for example "I enjoyed the museum visits and reviews, during my university studies before I didn't have any kind of tasks like this and it was refreshing" (C3_S4).

Inspired by these results, in future courses I decided to include a wider range of reviews as model texts, and instead of reading only book reviews, I find it advisable to include a model text of an exhibition review, a film review, and a book or concert review. Indeed, in subsequent courses, I decided to encourage students to find reviews of a wide range of events or texts. Apart from the variety of the texts, it is also beneficial to talk about the role of the different stages of review or any other genre in writing assignments both in educational and other professional contexts. Asking students to describe what they expect in a review reveals how genres are "staged, goal-oriented social processes" (Martin & Rose, 2008, p.6), and if they have expectations towards certain texts, their own readers will have expectations toward their texts. The readers of their reviews were defined before the task as fellow English language teachers who read an English language teaching journal. Diverting from the expected stages of a professional or academic text is possible as long as the writer is aware of the changes made, and probably makes their writing choices explicit or at least reasonable. This way students can realize that having knowledge of genres is empowering in their academic and professional lives.

#### **Figure 10.20**

The Teaching Learning Cycle Adapted for Review Writing during the Course



During the intervention stage built around the exhibition visits, the stages adapted from the scaffolding model of the TLC provided a clear pedagogical approach to guide students in this writing development as presented in Figure 20: Deconstruction of model texts, Joint Construction based on group discussions and writing tasks, Independent Construction 1 of Review 1, Feedback 1 on Review 1, Independent Construction 2 of Review 2, Feedback 2 of Review 2. Repeating the Independent Construction twice, based on explicit prompts and feedback helped students concentrate on their exhibition experiences instead of having to guess the expectations of the course tutor.

The integration of the TLC aimed to illustrate how the model can be adapted to guide students towards control of different genres. However, the text production outcome of the TLC was only one of its benefits during the course. The process of arriving at the Independent Construction stage created a rich learning experience which included a variety of speaking and writing

activities both individually and as a group. During this course, the TLC provided an empowering pedagogical model with the possibility of shaping it to the students' needs and the objectives of the course.

#### 10.5 Summary

This small-scale qualitative study focused on specialized knowledge-building within a course on multimodal social semiotics with English language teacher trainees, who were asked to write exhibition reviews among other text types. The several readings and the analysis of the data show that making expectations within a writing task explicit and realistic is key to successful writing development. Not only were the expected stages modeled and practiced before writing, but the students also received further scaffolding through feedback enacting the LCT concept of semantic gravity, visualizing and analyzing the context-dependency of their writing. These findings indicate that the more explicit scaffolding and feedback are, the more controlled and informative the students' writing can become. Presenting the writing task with a focus on the relevance of context, target audience and organizing principles of writing, the students also practiced organizing their ideas with the help of the LCT Semantics concept of semantic gravity. Semantic gravity contributed to this process as a teaching, assessment and analytical tool, informing both the teacher and the students about the knowledge practices enacted in exhibition review writing in terms of their relative context-dependency.

These exhibition visits created memorable learning experiences and formed the basis of further knowledge-building. However, such experiences without the collaborative discussion of multimodal analytical perspectives and the individual writing tasks would have remained only positive memories. In this learning process, the genre-based approach to writing instruction has proven to be time-saving and empowering both for the students and their tutor.

# CHAPTER 11: The way they see it: Course evaluation through the students' perspectives

"I learnt a new perspective of looking at things, and most importantly I got tools to help me to explain them." (C3_S3)

# 11.1 Introduction

This final chapter focuses on the students' experiences based on their own feedback at the end of the courses. As the quote above succinctly summarizes, the students gained new perspectives during the course, and by giving them the chance to share their own insights, the story of the learning process became clearer and more organized for themselves and their teacher. This long endeavor can only be completed by giving voice to its main participants, the students themselves. All through the courses, I listened to their passing comments, questions and requested feedback carefully and with much interest. Course development seemed possible only by listening, and showing interest in the students' self and course assessment. When students were asked the right questions with true interest, they started to talk and think about their own development. This dialogue informed my own work lesson by lesson and term by term. Naturally, my own aims, expectations, and theoretical and pedagogical principles were already well established, providing a firm base for this development. However, the students' ongoing and final feedback made change and real development true and possible. One of the most exciting moments of each course was receiving the students' end-of-course questionnaire answers in which they reflected on their own experiences during the term.

In this manner, this chapter discusses the students' learning experiences during the three courses, summarizing and analyzing their expectations, perceived difficulties, self-assessment and course assessment. I consider it necessary to give time and space to these as all through the courses the students were treated as fellow researchers whose opinion mattered and influenced the development of consecutive courses. Such a perspective is a unique quality of qualitative classroom research which would be a mistake to ignore. This is how this chapter focuses on the recurring themes in the students' answers in the end-of-course questionnaires courses. This way, the data collected in three slightly different groups and classroom contexts gives insights into the benefits, potentials, and difficulties of a multimodal literacy course.

By analyzing the students' answers, three important concepts surfaced: awareness, reflective practice and reciprocity. For a university graduate and a teacher trainee, these are all highly expected values which form part of an invisible curriculum. These outcomes of the course contribute to the value of the whole research project not only in terms of multimodal literacy development, but also in terms of pedagogical practice.

#### 11.2 Research questions

to gain insights into the students' experiences, I formulated the following research questions at the beginning of Course 1:

RQ1 What are the students' expectations of this course on multimodal discourse analysis in the English Studies program at this Hungarian university? What inspired them to choose the course? What do they expect to learn here?RQ2 In what ways has the course proved useful for the students?

RQ3 What difficulties do students perceive in relation to the course?

**RQ4** What do students appreciate about the course?

These questions remained with me all through the courses, and I was constantly curious to find out about the students' interests, development and their own perception of the whole course. At the end of each course, my first task was to evaluate the coursework based on my own difficulties, successes, the students' texts and presentations, and their answers given to the endof-course questionnaires. Showcasing the students' experiences at the end of the course appreciates the importance of this joint effort we experienced all through the courses.

#### 11.3 Research methods

#### 11.3.1 Research context

The context of the research is identical to the preceding three studies, it can be revisited in Chapter 7.4.

#### 11.3.2 Participants

The most intriguing part of carrying out such data collection is learning about the aims, interests, limitations and preferences of the students all through the coursework. This is how their development became real and unique at the same time. Of course, apart from looking at

the individual participants, I also observed the development of the group as an entity, shown in Table 47. Although not every student could give feedback at the end of the courses, their numbers were high enough to show patterns in their thinking and experiences. The participants of this study are the same as the ones in the previous studies. The number of students who have been included in this study is indicated under Participants: answers/students.

# **Table 11.47**

Time	Course category	Course title	Participants: answers/students	Specialization	Grade
2017 autumn Course 1	Specialization in Applied Linguistics	Making Meaning with Visual Narratives	17/17	11 OTAK 5 BA 1 Film Studies 1 Erasmus	5 th 3 rd
2018 spring Course 2	Content-Based Language Development	Content-based Language Development through Art and Museum Texts	7/13	11 OTAK 2 BA	2 nd and 3rd
2018 autumn Course 3	Specialization in Applied Linguistics	Making Meaning with Visual Narratives	12/17	15 OTAK 1 MA 1 Erasmus	5 th
			36 answers		

Participants of the Three Courses and the Number of Given Feedback

# 11.3.3 Data collection methods and procedures

# 11.3.3.1 Elicitation procedures: pre- and end-of-course questionnaires

Each course began with a pre-course questionnaire and a long discussion with each student. I asked the same questions from everyone, and primarily wanted to find out why they joined the course and what their expectations were. It was also important to gain insights into their previous experiences regarding the visual arts, multimodality and museum visits. Apart from the continuous reflection on their own development, I also asked the students to fill out anonymous end-of-course questionnaires. Only at the end of Course 1 did they hand in their reflections with their names as explained in Chapter 7. The details of the pre- and post-course questionnaires can be revised in Chapter 7. The data collection instruments used in this study are presented in Appendix M.

#### 11.3.3.2 Observations

I collected observations in the form of teacher's notes and communication records from the various educational platforms (Edmodo, Google Classroom) and e-mail exchanges. I also found it important to share my own reflections with fellow teachers as such discussions helped me see my own experiences from a less subjective perspective. The various observation methods can be revisited in Chapter 7.

#### 11.3.3.3 Production tasks

The students carried out a series of creative writing tasks during the course. The texts produced by the students informed the various research studies presented before and they also give insights into the students' multimodal literacy development. Given that I did not rely on any tests to assess the students' preliminary multimodal literacy, these production tasks served best to gain valuable insights into the students' skills.

The memorable museum experiences writing assignments and the exhibitions reviews informed me about their changing relationship with museums. Another informative task was the students' research plans and presentations as presented in Chapter 7. These research plans and presentations were significant for two reasons. First, they were based on the freshly gained knowledge of multimodality. Second, they were inspired by the students' own preferences at the same time. This is how they showed me how they were able to use and recontextualize multimodal perspectives and analysis in a theme of their own choice.

#### 11.3.4 Data analysis methods and procedures

The data analysis happened in several cycles, similarly to the analysis methods and procedures in Chapter 7. However, it was important to change the lenses through which I read these texts. To understand the students' perspectives, I read the students' answers again in several cycles for information which can provide answers to the research questions of this study. There was no direct answer to these research questions, I needed to read their answers so carefully that I almost memorized their reflections on the course. These answers and my own notes taken during the lessons together formed a narrative which gave insights into the students' experiences. After the descriptive codes had been highlighted and defined, the recurring themes were established for each research question. These analytical tables can be consulted in Appendix N. The data analysis was carried out in ATLAS.ti. Apart from the analytical numbers and quotes giving information about the frequency of topics in the students' answers, my own perception of their lived experiences also informs the following sections. However, I find the students' own voices the most revealing: their own words give invaluable information about how they see their own development and the values of the course. Table 48 gives an overview of this study.

## **Table 11.48**

Overview of Case Study 4	Overview	of Cas	e Study	4
--------------------------	----------	--------	---------	---

	Research questions	Data sources	Methods of analysis
Case study 4	<b>RQ1</b> What are the students' expectations of this course on multimodal discourse analysis in the English Studies program at this Hungarian university?	Pre-course questionnaire Teacher's notes	Qualitative content analysis
	<b>RQ2</b> How developed is the students' multimodal literacy at the beginning of the course?	Pre-course questionnaire Description tasks	_
	<b>RQ3</b> In what ways has the course proved useful for the students?	Teacher's notes Communication records Students' research End-of course questionnaire	-
	<b>RQ4</b> What difficulties do students perceive in relation to the course?	Teacher's notes Communication records End-of-course questionnaire	-
	<b>RQ5</b> What aspects of the course do the students value?	End-of course questionnaire Communication records	_

# 11.4 Findings and discussion

11.4.1 RQ1: What are the students' expectations of this course on multimodal discourse analysis in the English Studies program at this Hungarian university?

Students expressed their expectations at the beginning of the course in the pre-course questionnaires and during the first discussions. In these feedback sheets, Question 4, "What are your expectations of this course?" requested them to write freely about their expectations. In general, the course was seen as something new and interesting that the students had not experienced before. The analysis of the students' answers in the questionnaire revealed that the most prevalent patterns revolved around uncertainty and something unknown and unfamiliar, which was themed as UNCERTAINTY (mentioned 12 times), and the theme NEW AREA (6)

is related to it. In terms of course content, the students expected VISUAL ANALYSIS (9), VISUAL NARRATIVES (2), FILMS (3), LANGUAGE TEACHING (3) and DISCUSSIONS (3). These answers indicate that multimodality was a new area for the students. Although it was introduced and explained in the course descriptions, not one student mentioned anything in relation to it. Interestingly, the TITLE (3) also influenced some students' decision to take this course, indicating that even giving the right title to the course can influence the students' choices of subjects. The theme of uncertainty can reveal various aspects of the students' expectations. At the beginning of Course 1, the students demonstrated a lot of uncertainty about what the course would entail and based on the title they expected something to do with visual analysis. For example, they mentioned "I don't really know what to expect" (C1 S11), "I'm not exactly sure" (C1 S14). These and similar answers were coded as UNCERTAINTY, indicating that students had not yet experienced anything similar before. Other answers about the content also show some level of uncertainty and their experience of a different kind of approach: "I was actually expecting a more 'boring' approach, reading formal texts from books or something similar." (C2 S6). This shows that the student was probably used to theoretical readings and discussions during such seminars. Another student expressed their concern: "I was a bit afraid to be honest." (C2_S7). Not knowing what to expect also appeared in the students' answers, for example: "I honestly had no ideas based on the title; I could imagine everything from hardcore linguistics to looking at picture the whole time." (C3 S3). All these answers suggest that the students had not experienced anything similar before, or if they did, it was not explicitly done so that they would be aware of the theoretical and analytical approach followed by the course.

After Course 1, for departmental and curricular reasons, I needed to change the course title to *Content-Based Language Development: Visual Arts and Museum Texts*. I was not definitely against this idea, as I was hoping that it would make the focus of the course clearer. However, the students were still unsure about what the course would be about, and they were simply inspired by the idea of engaging with the visual arts. By Course 3, which was called *Making Meaning with Visual Narratives* like Course 1, students arrived at the first lesson having some understanding of what the course would be about as their peers had recommended it to them.

To sum up, these answers and my own observations show that multimodality, multimodal discourse analysis and visual narratives were new fields of study for the students of these courses. At first, they could hardly grasp the relationship between linguistics and multimodal

discourse analysis. What truly inspired them was their genuine interest in the visual arts, narratives and the multimodal texts the course promised to investigate.

# 11.4 .2 RQ2: In what ways has the course proved useful for the students?

The students' answers show a saturated picture of their own academic development including personal development, teacher development and a greater awareness of the multimodal aspect of teaching materials or simply the world around them. To answer this question, I analyzed the students' feedback first by creating descriptive codes in the data analysis software ATLAS.ti. I started by focusing on the questionnaire questions which contain relevant answers for this research question. Then, I looked for the codes in the students' answers, and as certain patterns started to appear, these codes were then grouped into code groups or themes. In Appendix N, I share six randomly selected coding samples, and the summary of the codes. In Table 49, I present the themes and example quotes are presented. Following the table, I discuss the emerging themes based on this data set.

# **Table 11.49**

THEMES	Codes/Number of times mentioned	Quotes from students' answers
SEMIOTIC	semiotic tools (27)	"I learned many new things: visual grammar
ANALYSIS	visual analysis (25) typography (3)	for example was useful." (C3_S1)
		"What I mean by this is that I have so far never
		or hardly ever consciously analysed the
		relationship between a text and a picture.
		Owing to this, I am now equipped to infer a
		little or even a lot more from certain texts."
		(C1_S6)
		"Talking about and using typography, which can be important later in my studies." (C3 S6)
KNOWLEDGE BUILDING	multimodal knowledge (23) more cultured (1)	"I learned many new things: visual grammar for example was useful, the importance and relevance of picture books and how to behave in a museum – what to focus on and now I think of life as different modes are playing a part in each of my interactions." (C3_S1)
		"I feel like I have become more cultured in a sense." (C1_S13)

The Students' Perceptions of the Usefulness of the Course

THEMES	Codes/Number of times mentioned	Quotes from students' answers
MULTIMODAL AWARENESS	importance of pictures (1) interdisciplinary perspective (1) multimodality (22) new perspective (25)	"In addition to this, something that really sticks with me is the idea that everything we read or look at is multi-modal and mono-modality does not exist because it is just the way that we focus on one aspect." (C1_S10)
TEACHER TRAINING	exhibition visits in teaching (1) picture books in teaching (5) pictures in teaching (3) teaching-related topics (9)	"It gave me a new perspective on what I can use in my life, for example to put together the puzzle's pieces when I plan a lesson." (C3_S7) "During this course I learned about the
		importance of pictures and how they can be used in teaching." (C1_S1)
APPLICABLE SKILLS	how to behave in museums (1) how to give presentations (2) practical (5) real-life relevance (6) organizational skills (1) sense of agency (1)	"Moreover, if we want to design a website, a brochure or any other text that uses different modes; we have to know how to direct the gaze of the viewer to achieve the desired effect on him." (C1_S14)
DISCUSSIONS	discussions (6) speaking development (3)	"In my opinion, it was really useful that we always discussed these afterwards which made us aware of what made us write those things and how many different things influence our ideas about one image." (C1_S10)
LANGUAGE DEVELOPMENT	review writing (1) speaking development (3) vocabulary development (3)	"I learned some useful expressions and phrases through visual art analysis." (C2_S1)
		"We listened to each other's ideas and a process emerged and that is when I learned a lot." (C1_S15)
MUSEUMS	exhibition visits in teaching (1) how to behave in museums (1) language in the museum (2)	"Museum informational descriptions are more difficult to create than I thought." (C3_S9)
	teaching learning (1)	"Museum visits are cool and I am going to bring my students to exhibitions as well." (C3_S12)
THINKING	critical thinking (2) interdisciplinary perspective (1) open-minded (1)	"I've learnt to think in a more abstract way." (C3_S11)
		"I've learned to be more open-minded to new impulses" (C3_S11)
		"and it is definitely something I can make use of as a future teacher as well, if anything just to make my students more open-minded" (C1_S9)

Based on these findings, I found wide-ranging implications of the effectiveness of the course for the students, which are discussed below. Also, there has been consistency in the students' answers all through the three courses. Although the courses differed slightly, the core idea of providing the students with a multimodal semiotic perspective through new experiences and a firm theoretical base did not change. This approach can be seen reflected in the students' answers. By Course 3, students mentioned their positive experiences in connection with museum visits more frequently, which is understandable given the growing presence of my focus on the impact of museum visits during the course.

## Semiotic analysis

One student mentioned that "the most useful activity was the focus on pictures and the visual grammar because it improved my understanding of attaching value to them. The 'scientific' way of looking is not that abstract anymore because of the balance of theory and discussions." (Anonymous student feedback after the first course).

Most of the feedback reflected on such and very similar ideas: the appreciation of new theoretical and analytical knowledge, and the possibility to enact those in new contexts. All through the three courses, the most prevalent ideas are related to visual grammar, visual analysis, image-text relations, and reading path analysis, which I have grouped as SEMIOTIC TOOLS. Gaining knowledge about these semiotic tools through practice in visual analysis helps students be prepared for semiotic analysis, which is connected to their growing multimodal knowledge and awareness.

#### Multimodal awareness

Theme of multimodal awareness refers to the students' appreciation of multimodality and the new perspective they have given them in their relationship with the world around them or the learning materials they used. The reflections indicate that a major outcome of the course is gaining a conscious awareness of multimodality in the students' environment. This shift in their engagement with multimodal texts can also be seen in their final research projects both in terms of cultural research and text analysis and pedagogical practice. For example, presentations such as "How I choose books for my kindergarten classroom" (C1_S1), "Using Children's Picture Books in ESL Teaching: a lesson plan based on *Matilda* by Roald Dahl and *Wer hustet da im Weihnachtsbaum*? by Sabine Ludwig" (C3_S1), and "Using website materials in history teaching: the British Museum website" (C3_S9) all show how their new literacy skills influenced their teaching interests. Other topics which focus on the analysis of book covers and books, and the visual design of posters and social media pages present how students applied these skills and knowledge in cultural investigations. The overall sensation of several students

was that their whole world view has changed, which, in terms of the LCT perspective, indicates that their cultivated and trained gazes resulted in an alert multimodal awareness.

This kind of multimodal awareness, a new multimodal perspective can be interpreted as an example of how knowledge about semiotic modes contributes to such development. The phenomenon described as *metasemiotic mediation* by Coffin and Donohue (2014) is supported by language used in multimodal analysis, thus supporting Halliday's (1996) point that the process of learning is essentially a linguistic process. This multimodal awareness also depends on negotiation and mediation, and therefore feedback and course evaluation are both important parts of the whole process. My conviction is that simply giving a grade to the students at the end of the course would not have helped us achieve similar results.

#### **Knowledge-building**

Building knowledge about the principles of multimodal texts occurred not only through language tasks such as reading and discussing texts, but also through picture research tasks. This two-way approach to knowledge building relied on the pedagogical potential of multimodal resources. Students needed to possess the key concepts and analytical approaches to multimodal texts, and then use both verbal and visual tools to complete the tasks. The most important aspect of this knowledge building was not simply their growing understanding of multimodal resources, but the possession of words and phrases to demonstrate this knowledge. This indicates that language has a major role in directing the students' thinking and their ability to express their observations.

Apart from gaining a new perspective on multimodality, one student also mentioned that they feel more insightful and cultured: "I can look at visual narratives with more insight. I feel like I have become more cultured in a sense" (C1_S13). Similar ideas are reinforced by other students, one of them reflected that "I look at images a little bit differently because I know a lot of things that are going on 'behind' the image that forms our perception of it" (C1_S10). This kind of positive, insightful change in the students' multimodal literacy indicates that if students are given access to analytical frameworks, they can feel less intimidated and more insightful in their encounters with multimodal texts. One student specifically mentioned that "I learnt a new perspective of looking at things, and most importantly I got tools to help me to explain them." (C3_S2). Building knowledge explicitly and in a continuously dialogic manner

helped students appreciate this new knowledge base and recontextualize it during their own studies.

#### **Teacher training**

"The only thing I would do is make it compulsory for every OTAK student because this is something we can make use of in the future." (C1_S7) Although only one student wrote such an explicit opinion in their feedback answers, several others mentioned the necessity of a course like this one for their teacher training experience. Other students mentioned how the course tasks directed their attention to picture books, comics books, images and other multimodal resources in language teaching. They also reflected on becoming better-informed and more confident when using these resources in classes. In other words, their teacher competences and their sense of teacher agency were influenced positively by the course. For example, one student mentioned that "I really liked what I learned about story books, I never realized how important they are in teaching children and now that I know I have been using them more often in my work with kindergarten children." (C1_S1) Other answers focused on the analytical aspect they gained: "I got help with ideas in teaching more interestingly" (C3_S2) and "It helped me to organize and analyze visual elements to be used for teaching." (C3_S4)

The museum visits were also eye-opening and inspiring events for teacher trainees, who reflected on realizing the educational potential in such events. The students experienced the immediate enactment of their freshly gained knowledge in the exhibition context. In their own words, "I saw two examples of using museum visits for educational purposes" (C3_S10), and I've already mentioned it, but they were useful because I could apply what we'd learnt in class" (C3_S2). In summary, the course scaffolded their competence as teachers of English in terms of language, content, and methodology. As one student mentioned, "I could feel that I have more authenticity towards the exhibitions" (C3_S5), which is a truly empowering experience for a teacher trainee.

As an unexpected outcome, the course also inspired some teacher education MA thesis research studies. Since the first course, four students have designed classroom research inspired by the course for their MA thesis in language pedagogy, showing how they were able to make interdisciplinary connections and recontextualize their knowledge in teaching.

#### **Transferable skills**

While only eleven students commented on various aspects of skills transfer, these comments indicate that their freshly gained knowledge had an impact on a wide range of literacy skills. There are two main aspects of this transferable development: a hands-on one and a more theoretical one. From a practical point of view, a positive outcome is the students' ability to apply this multimodal knowledge in contexts such as giving presentations and designing a website. For example, one student mentioned that they learnt to organize their work in a tight and concise way. (C2 S2) A conceptual aspect is the influence the course had on the students' cognitive skills such as observation, paying careful attention to detail and reasoning based on multimodal resources. The general view from students was that apart from the multimodal analytical skills and their pedagogical applications, they gained a new perspective on organizing their ideas, looking at things around themselves and accessing a wider range of communicational tools. The comment "It gave me a new perspective on what I can use in my life" (C3 S7) is a good example of such realization. These findings indicate that developing the students' multimodal literacy contributes to the development of other skills. Such transferable skills are crucial to become successful teachers as they empower students with a critical and evidence-based view on texts of all sorts around them.

My main observation concerns the underlying reasons for such transfer. The main access to multimodal knowledge was possible through L2 development and discussions of texts and images. The language development aspect mostly focused on lexical and conceptual development. The discussions affected the students' speaking and reasoning skills. In general, the students' L2 development has a significant impact on their reasoning skills also in their L1 and even in their L3. The details of these main developmental reactions are discussed below.

# Second language development

In terms of the traditional skills of L2 development, mostly the students' reading, speaking and writing skills were developed during the course. In the context of English language teaching, the courses developed the students' multimodal literacy skills through the development of their EFL knowledge tapping into the skills of reading, writing, speaking and viewing. The addition of the viewing skill in the context of L2 development is necessary here: the students' viewing skills developed in English as much as those skills are impacted by the students' conceptual development in L2. In this sense, viewing and observation were influenced by the students' L2 development.

More precisely, the roots of the changes in the students' literacy skills can be found in their L2 lexical/conceptual development. Lexical expansion resulted in the students' conceptual development in English, their second language, which had an impact on their thinking in general and their first language perspectives. In retrospect, the new terms and phrases were the triggers of the students' conceptual development, which affected their reasoning skills both in L2 and L1, and in some cases in their L3 based on the students' own reports. For example, students started doing research and developing lesson plans based on the new ideas in Spanish and German languages using the approaches addressed during the course. Based on the students' oral reports, most of the terms were new to them and they had no exact knowledge of them in their first languages (Hungarian, German, Czech, Chinese). One student at the end of Course 3 specifically wrote 'I don't think I'll ever forget the word "salience" (C3_S9) Although the students had no access to the exact terminology of multimodality in their first language development had a great impact on their reasoning skills in their L1. Of course, developing their first language knowledge of multimodality and translating the key concepts of the research field would further contribute to their L1 reasoning skills.

Based on my findings in the picture description and presentation tasks, the students demonstrated changes in their language use compared to their text production at the beginning of the course. The two sample picture descriptions in Box10 below illustrate the changes typical in students' texts at the beginning and end of the course. The student used more specific terminology to describe the composition and the color scheme of the painting by the end of the course. More sample image descriptions can be consulted in Appendix G.

# Box 11.10

Student Description of the Same Image at the Beginning and at the End of the Course (C3_S1)

# **Course 3 Student 1 Description 1**

Turner's "Twilight over the Waters" is about light and shadows, about the past and the present and about eternity.

I chose it because I love the colours Turner used, and also because the painting evoked some memories.

Turner depicted life in a way I could never do, though in a way I also see it.

# **Course 3 Student 1 Description 2**

Turner's Twilight over the Waters

When talking about image-text relation in case of a painting and its title is possible then the two modalities expand and enhance each other. The vertical line, the whiteness in the water is a salient element in the painting. The peaceful scenery is full of life and movement in the lower part of the image due to the nature of the water. The horizontal line that divides the water from the sky is very clear and precise, probably even symbolic. The colours contrast each other, the water is depicted in dark hues, whereas the sky in airy light nuances. The dichotomy of the dark and light seems to be present in the painting, though the darkness is beautifully softened by the ray of the setting sun.

As already presented in Chapter 9, the students' writing skills also improved during the course, and some of them reflect on these benefits.

# **Dialogues: the role of dialogue in L2 classroom**

Dialogues were crucial to the lesson structures as each lesson started with a discussion about the chosen multimodal texts and the students' reading experiences. There were two main reasons for the need for these discussions. Firstly, the reading tasks were often demanding for the students based on their own evaluation. Secondly, the multimodal text and image discussions were eye-opening and engaging parts of the lessons. Not only could students listen to each other's observations, but they could also practice the analytical framework introduced during previous lessons. An important aspect of these dialogues was that they were always well-structured and guided by me, the teacher, giving an opportunity to every student to share their ideas and asking them to use previously revised analytical key concepts. Also, there was a need for monologic interaction with the students to support the dialogic interaction. Initially, I had expected students to be comfortable and confident in discussing various topics in English. However, students often struggled to express what they noticed in the texts. More importantly, they often struggled to notice certain details until both their vocabulary as mentioned above, and the speaking skills were targeted with guiding questions and modelled descriptions. Scaffolding was provided by modelling picture and text discussions, which only took about five to ten minutes during each lesson. To quote one student, these parts of the lessons had a good pedagogical impact: "When you were showing us pictures and you described it was also fine to listen and learn" (C3_S5)

These dialogues were much appreciated by the students, who often reflected on the fact that through these joint discussions – during which the deconstruction of model texts and the explanation of concepts occurred – they learned a lot not only from their teacher, but also from each other. They also mentioned how important it was that they felt secure and comfortable to express their opinions. A positive atmosphere proved extremely supportive of these sessions. One student mentioned that "The warm and friendly environment encouraged me to be able to speak more confidently." (C2_S2) However, I noticed that it was often demanding for the students to support their opinions with evidence from the images and texts. This expectation during the lessons was meant to contribute to a more critical approach to the texts. Without giving the students the tools to describe, analyze and reflect on the texts, it would have been an unrealistic expectation to ask students to give supporting evidence during these group dialogues. Discussion for discussion's sake, without a sound theoretical and analytical framework would have been less successful and less enjoyable for the students.

Based on my experiences during the courses and the students' comments, such a critical stance was possible because enough time was given to slow talk and the development of vocabulary and speaking skills in English. Language learners tend to believe that learning vocabulary is what makes them proficient, and this is how they feel they benefited from a course. However, we see how much more integrated this is: they think they learned expressions and phrases, but it turns out that they developed everyday communication, academic English and critical reasoning skills. The classroom dialogues and written texts are the evidence. This dialogic pedagogical approach, based on the stages of the Teaching Learning Cycle (Rothery, 1994) (Deconstruction - Joint Construction - Independent Construction) worked effectively in integrating dialogues into each lesson. As Wells and Arauz (2006) explains, not all lessons demand dialogues (p. 418), but they are indeed effective in the co-construction of knowledge.

#### Thinking: critical reasoning

During a book discussion, when a student harshly commented on a book, another student commented: "You're being judgmental, and not critical." Such a sharp observation exemplifies how the students' growing multimodal awareness and knowledge of semiotic analysis contributed to their critical reasoning skills. As Unsworth (2014) suggested in his discussion of the use of visual and verbal narrative art in literacy pedagogies, knowledge of multimodality can contribute to the students' interpretive and creative experiences. Indeed, we can see signs of how due to evolving multimodal literacy skills, the students' critical orientation to texts also developed. These observations were echoed by the students' own reflections on how their critical thinking skills improved as they became able to think in terms of abstract concepts. In terms of critical thinking and reasoning skills, as Szenes et al. (2015) pointed out, it is essential to make a distinction between critical thinking as a set of cognitively defined skills or knowing processes (e.g., analysis, interpretation, inference, and self-regulation) and critical thinking as "the knowledge practices associated with what practitioners in higher education judge as successful demonstration of critical thinking" (p. 587). In this research, the two perspectives on critical thinking, the students' evaluation of their own development can be observed as approximating to my own evaluation of their spoken and written text production. In this sense, the students' use of theory-informed and analytically sound reasoning was backed up with examples and details of multimodal texts to support their interpretations. My own observations are based on three different groups of texts produced by the students:

- picture descriptions at the beginning and end of all three courses
- classroom dialogues during the three courses
- exhibition reviews produced during Course and 3
- presentations at the end of Courses 2 and 3

As an example, I noted down some observations next to a student's picture description from Course 1 in Table 50. These picture descriptions give evidence of vocabulary and language development as discussed above and the development of the students' critical thinking in an explicit way, demonstrating knowledge practices of multimodal discourse.

## **Table 11.50**

Text/Student	Comments
Course 1 Student 2 Description 1	
In this picture we can see four people picking some sort of fruit. Based on the picture only, I would say that they are picking apples, but I would need more information about the picture to be sure. Based on the colours of the picture it is fall, which would also support the idea of the apples. We can see one man and three women but also a horse ride in the background as well.	Simple, descriptive sentences focusing on the objects and colours of the painting.
Course 1 Student 2 Description 3	
There are ten women in the picture around a small pond. All of them except for one is looking into the water where we can see their reflections. The setting is similar to a desert of some sort with some hills. The salient part of the picture is the third woman from the left, because she is the only one who is standing which makes her stand out from the other ones. In addition, the colour of her dress is light blue which also makes her stand out. Within the big narrative of the picture, there are also smaller narrative structures, which are action processes here. We can see some of them placing their hands on the others or bending forward etc. Since there are ten women in the picture, there are ten different gazes as well, which create different relationships in the picture. The picture can be a reference to the story of Narcissus, if we have the background knowledge about it, because the women are looking at their own reflections in the water. The one woman who isn't looking at the water is more of a religious reference based on her body position.	Detailed description of the painting. Use of technical terms such as "narrative structure". The student uses evidence from the visual details to understand mythological references in the painting instead of assuming meanings.

*Comparison of a Student's Picture Descriptions (C1_S2)* 

#### Artistic and multimodal resources

During the long picture book discussions at each course, the students were challenged by controversial and unusual books. Their analyses and presentations of these books showed how well they use analytical processes of multimodality and use the gained information to form opinions about the books. Instead of simply saying that a book looks surprising or shocking, they started thinking about visual meanings and image-text relations in the texts. They analyzed who the target audience might be and how the books could be used in classroom contexts.

The students reflected on the changes in their own knowing processes. The most prevalent answers in the feedback revealed how the course had transformed the students' understanding

of multimodal texts through learning about visual grammar and image-text relations. For example, one student wrote that the course "helped me with its tools on how to approach paintings (etc.), what to look for where and how" (C2_S3) They also reflected on how the course changed their viewing and thinking, for example, "I've seen it a lot, but I was never forced to look into it or think about it more, so my superficial knowledge deepened" (C2_S7). Another student wrote "I learnt a new perspective of looking at things, and most importantly I got tools to help me to explain them." (C3_S3)

Students also highlighted the usefulness of the picture book discussion lesson when they had the chance to try out these new practices and investigate details. Although this new theoretical framework presented challenges, students have reported that the pedagogical approach which built new theoretical understanding and analytical skills activating their own experiences and observations made it easier to access and then recontextualize new content. The overview of reading paths and multimodal reading lead students to appreciate the benefits of picture books and illustrations in pedagogical practice.

The museum visits created opportunities for both discussions and writing reviews as discussed in the Chapter 10. Here critical thinking became truly accessible and observable in the students' writing, demonstrated and analyzed through semantic waves. In line with the findings of Szenes et al. (2015), the review analysis shows that control of semantic waves in writing, i.e., shifting between abstract/scientific knowledge and on-site experiences shows good practice of critical thinking.

These observations also resonate with the findings of O'Halloran et al. (2015), who found that the skills of reading, viewing, understanding and critical thinking about multimodal texts require multimodal literacy. Indeed, their own definition of multimodal literacy is "the ability to critically interpret linguistic, visual and audio resources as they combine in traditional and new media." (p. 18)

#### 11.4 .3 RQ3: What difficulties do students perceive in relation to the course?

In a similar manner to the process of data analysis in answering RQ2 above, the students' answers were coded in several cycles with the help of ATLAS.ti. I read the students' feedback carefully to find information about the perceived difficulties, and after descriptive coding, I

categorized them according to the three themes presented in Table 51. The data analysis processes are presented in Appendix N.

# **Table 11.51**

Difficulties	Perceived	hv the	Students	During	the Courses
Difficultes	<i>i</i> erceiveu	<i>by the</i>	Sincents	During	the Courses

THEMES	<b>Codes/Number of mentions</b>	Quotes from students' answers
THEORETICAL FRAMEWORK	confused by terminology (1) difficult to link different aspects of the course (1) in-class test (1)	"Reading theoretical background and understand it was a little bit difficult me." (C3_S11)
	novelty of the visual analysis (2) theoretical readings (9) difficult to link different aspects of the course (1) difficult to put theory into practice (1)	"visual analysis was hard for me first, because I've never done anything like this before" (C2_S1)
CLASSROOM MANAGEMENT	changes in the syllabus (1) difficulty sharing ideas (2) homework discussion (1) not enough feedback (5) not enough time for presentations (3) number of students (1)	"it might have been more beneficial to look at and discuss some of the pictures we collected as a class, firstly to give us feedback straightaway" (C1_S17) "The only thing that did not really help is the sitting arrangement, which I know is
	review writing (1) sitting arrangement (3) test feedback (1)	only a technical issue that you cannot do much about and is not that easy to solve, but since the lessons were organised mostly as discussions, it could've helped if we could see each other better." (C1_S5)
WORKLOAD	number of readings (2) number of tasks (8) distribution of the readings (1)	"There was an awful lot to do." (C3_S8) "What I would change is the number of secondary sources that we need to read and not because of time but because it is really difficult to put the theory into practice." (C1_S15)

For any teacher and researcher, the challenges and difficulties the students encounter are equally important to their most favored tasks and general opinion of the course. The students' feedback clearly defined the aspects of the course that needed to be addressed in future courses, and due to the cyclical nature of the research, they informed the subsequent courses.

#### **Theoretical framework**

The complexity and number of the reading assignments was at the top of the list of difficulties. Although students mentioned that they clearly understood how social semiotic multimodal theory works in action, this was the result of classroom discussion, and not their individual reading. The students who found the assigned readings and discussions difficult suggested that there needs to be even more focus on discussions and practical activities. This shows that their advanced language proficiency and academic English needed more work and scaffolding.

# Solutions

- I changed some aspects of working with the theoretical concepts by choosing video interviews with Gunther Kress and Theo van Leeuwen in which they explain complex concepts.
- Two online multimodal glossaries were also recommended to the students as a reference so that they can check keywords and terms all through the term.
- In Course 3, students were asked to keep a notebook with concept definitions from week to week.
- The idea of integrating the Specialization and Semantics dimensions of Legitimation Code Theory was raised by the students' demand for a transparent and accessible way of making connections between their reading assignments that contained new concepts and the hands-on experience of working with multimodal texts.
- Guiding questions were provided for difficult theoretical readings.
- Joint discussion of the concepts with the help of model texts eased the theoretical challenges.
- The teacher's presentation of theories and concepts were shared after each lesson with the students.

# **Classroom management**

A complex list of nine different difficulties was grouped under the theme of CLASSROOM MANAGEMENT. Some of these difficulties are often out of the control of the teacher, such as the seating arrangement, the number of students due to limitations in classroom choices. Another set of difficulties concerned the changes in the content and tasks, especially during Course 1, when the course plan was modified quite extensively (see Appendix B). Since Course 1 was a pilot version of the course, I relied heavily on my own observations and the students' feedback to adjust the weekly workload. This concern was not mentioned in Courses 2 and 3, where the structure of the course became more defined.

Students mentioned the necessity of more regular feedback on their work both in terms of classroom tasks, research tasks and in-class tests. Time management became an issue during Course 2 because of the double presentations (one artist and one exhibition) the students were requested to do. Some students, who claimed to be introverted and quiet, mentioned that although they enjoyed discussions, they found it difficult to share their ideas.

## Solutions

The difficulty of the reading assignments and the review writing task made me rely more on scaffolding techniques such as using a detailed writing task and giving guiding questions for reading tasks. Also, the possibility of integrating home assignments in the learning process more effectively had to be addressed, and for this, I turned to SFL-informed genre-based pedagogy and the stages of the Teaching Learning Cycle (Rothery, 1994) to have a comprehensive framework guiding the development of the course as described in Chapters 7, 8 and 9.

Apart from the integrations of tasks in the TLC, the following changes helped me address the issues of classroom management:

- The number of presentations was reduced to one for each student at the end of the course
- Regular feedback was given during the lessons on the students' thoughts
- Sharing ideas was motivated by peer discussions and guiding questions.

# Workload

Students found it hard to tackle the number of readings and number of tasks during the courses. In order to address this issue, more tasks needed to be integrated in the lessons, and apart from smaller home assignments such as writing a recount of memorable museum experiences, carrying out picture research, the longer review writing and presentation tasks were requested from the students. Instead of an in-class test, the students wrote a key term test, and they presented their own small research at the end of the course.

# Solutions

In reply to these concerns, the syllabus went under significant modifications during the three courses, which can be consulted in Appendices 2, 3 and 4. Most importantly, the number of topics were reduced, more in-class discussions were integrated, fewer reading assignments were scheduled, and two museum visits were built in the courses after the initial Course 1 plan.

#### 11.4 .4 RQ4: Which aspects of the course do the students value?

Apart from reflecting on the students' views concerning the pedagogical aspects of the course, it is also important to read their answers to understand what they value in terms of the course. After the analysis of the collected data in terms of expectations, usefulness and difficulties, I addressed the question of the value of the whole course, wanting to understand what aspects of the experience they appreciate the most. Based on the descriptive coding, the results of thematic coding of the students' end-of-course questionnaire answers are summarized in Table 52.

The codes related to the theme CONTENT reveal that not only did the students enjoy learning about social semiotic theory, they also appreciated the fact that they had gained new skills. By Course 3, the students gave positive feedback on the course structure and the teaching-related questions. The theme of NOVELTY is closely related to these aspects of the content, as students considered the course as something new, original, unique, for example in terms of interdisciplinary and multimodal perspectives. They also value the RELEVANCE of the course, as it has already been pointed out in the findings about its usefulness.

Another important group of themes is related to the classroom and the teacher. The students highlighted the positive impact of TEACHER QUALITIES such as enthusiasm, behavior, understanding and guidance. In connection with the classroom ATMOSPHERE, the students appreciate the freedom to express their opinions and reflect on their personal experiences. This positive classroom atmosphere is seen as something motivating in terms of assignments and in terms of understanding complex concepts. Some aspects of CLASSROOM MANAGEMENT were also mentioned, such as continuous feedback and communications, which were improved course by course, and also the chance for reflection.

Finally, students reflected on the course in terms of the NEW PERSPECTIVE and KNOWLEDGE they gained, as it has already been described in terms of the theme of usefulness.

# **Table 11.52**

THEMES	Codes	Quotes from students' answers
CONTENT	art-related (1)	"I liked the open-minded discussions and the
	course materials (1)	museum visits." (C3_S4)
	course structure (6)	
	course topics (2)	"The topic during the whole seminar, I think it
	creativity (2)	was very well composed." (C3_S6)
	difficulty (2)	
	discussions (7)	"I really appreciate how you knew there were so
	exhibition visits (5)	many teacher trainees in your class so you asked
	interesting (2)	teaching-related questions." (C1_S3)
	linguistic approach (1)	
	pictures (2)	"Creativity, freedom, equality, respect."
	teaching-related (6)	(C2_S7)
	writing (1)	
NOVELTY	interdisciplinary aspect (1)	"So, this course was really useful for me
	new area (2)	because I had never had anything like this before
	originality, uniqueness (1)	in my 5 years at this university (or before that),
		and it is definitely something I can make use of
		as a future teacher as well, if anything just to
		make my students more open-minded." (C1_S9)
		<b>67</b>
		"I enjoyed the museum visits and reviews,
		during my university studies before I didn't have
		any kind of tasks like this and it was refreshing."
		(C3_S4)
RELEVANCE	practical (4)	"I liked the theme very much, it is a modern,
	relevant (3)	useful and very important topic." (C3_S8)
	useful tasks and topics (7)	
		"First of all, we rarely get an opportunity to deal
		with such current and prevalent topics such as
		adaptations, comics or illustrations in other
		classes." (C1_S14)
TEACHER	helpful teacher (1)	"That you were very helpful and interested in
QUALITIES	teacher's behavior (1)	our opinion." (C3_S10)
	teacher's enthusiasm (2)	
	the teacher (5)	"Your enthusiasm and engaging classroom
		presence came through during the classes which
	the teacher (5)	presence came through during the classes which made us easier to get involved in the topic."
	the teacher (5)	presence came through during the classes which
	the teacher (5)	presence came through during the classes which made us easier to get involved in the topic."
	the teacher (5)	presence came through during the classes which made us easier to get involved in the topic." (C1_S5)
	the teacher (5)	presence came through during the classes which made us easier to get involved in the topic." (C1_S5) "And your behavior towards us, your acceptance

Student's Perspectives on the Values of the Course

THEMES	Codes	Quotes from students' answers
ATMOSPHERE	atmosphere (4) freedom of expression (2) interactive (1) motivation (2)	"I liked the atmosphere and that we could share our personal opinion with each other and with the teacher." (C3_S11)
	open-minded (2) use of personal experiences (1) teacher-student rapport	"That we could express ourselves freely and that you communicated a lot with us and answered quickly." (C3_S3)
	teacher student rapport	"we were also encouraged to express our own thoughts and opinions freely" (C1_S13)
CLASSROOM MANAGEMENT	teacher communication (1) feedback (2) instructions (1)	"The personal help and feedback meant a lot too." (C3_S3)
	reflection (2)	"I personally adore constructive criticism, which was also present." (C2 S7)
KNOWLEDGE	knowledge (13)	"Now I know (at least) that there are several ways to analyze a picture and what I really liked was that through this course pictures are very similar to literature for me." (C1_S15)
NEW PERSPECTIVE	new perspective (16)	"Before this course I had no idea how to really look at a picture, especially paintings." (C1_S15)
		"it succeeded in something else: showing a new way of thinking to your students – as far as I can see, it is a rare phenomenon/experience in educational institutions." (C1_S8)

# 11.5 Summary

This final study examined the students' preferences, interests and challenges during these three courses of multimodal literacy development. Based on the students' communication, feedback and my observations during the course, I can establish that their attitude was positive, and the students felt engaged, and they found the topics and the ways of dealing with them innovative and interesting. In terms of L2 development, both spoken and written language had central roles in the learning experience. Students enjoyed and benefited from collaborative dialogues, which helped them practice new vocabulary and improve their speaking skills. They appreciated every opportunity to express their opinions and dialogic sessions also shows the significance of the teacher's role in modelling text analysis, and the need for explicit and clear instructions and criteria that make a new topic more approachable for the students. Through these dialogues, the new concepts came to life and affected the students' thinking skills, which they reported on in their own feedback.

As a teacher-researcher I considered the students' views on the course a success, and the course itself an innovative, creative and powerful one which helped students build new knowledge in interaction and develop skills they can use in their personal and professional lives. Although the development of the three courses from semester to semester demanded adaptability and a lot of patience, especially from the first group of students, their valuable feedback contributed to a better-structured course with relevant materials and tasks. My reliance on their opinions and feedback helped students focus on practising reflection, which is a much-needed skill for pre-service teachers. This way, this reflective practice raises the concept of reciprocity. The students' involvement in the planning and making decisions helped them learn about their own preferences, limitations and strengths. At the same time, they also helped me understand knowledge areas and pedagogical tasks that are most effective for the purposes of the course.

Finally, the most valuable general outcome can be described as the development of multimodal awareness, which the students perceived as a changed and more knowledgeable perspective on the multimodal texts around them. This multimodal awareness is a perceived cognitive process, a way of knowing that the students observed in their own development. From an educational and knowledge-focused perspective, the building blocks of this multimodal awareness need to be revealed and defined so that it becomes achievable during future courses. Both my own pedagogical practice and students' feedback helped me understand what made this multimodal awareness possible. This learning process had two well-defined sources which relied on explicit scientific knowledge and the students' own experiences, tapping into other ways of knowing about multimodality. On the one hand, gaining knowledge of semiotic analysis, that is the tools to analyze and create multimodal texts was the foremost necessity in making this awareness accessible and tangible for each student. One the other hand, pedagogical tasks were needed to open up and transform already existing experiences and knowledge of other fields. This knowledge building, however, was only possible through the development of the students' second language and literacy skills in an academic context.

"You put together two things that have not been put together before. And the world is changed. People may not notice at the time, but that doesn't matter. The world has changed nonetheless." (Barnes, 2014, p. 3)

This thesis set out to explore the possibilities of multimodal literacy development in higher education L2 contexts. It specifically addressed, from the perspectives of sociocultural theories of learning languages (e.g., Lantolf, 2000, 2001), social semiotics (Halliday, 1978), multimodality (e.g., Kress and van Leeuwen, 1996) and SFL-informed pedagogies (Martin and Rose, 2008; Rose and Martin, 2012), the issue of integrating scaffolding pedagogical approaches to L2 and multimodal pedagogy. It aimed at introducing innovation and affecting change at the level of classroom discourse and course design. This focus on innovation was motivated by the realization that higher education students with disciplines that have a strong focus on language development need explicit multimodal literacy development. The title of the course designed to explore multimodal literacy and L2 development was *Making Meaning with Visual Narratives*.

Section 12.1 will first consolidate the major findings of the thesis and its theoretical contributions to multimodal literacy and L2 pedagogy. These contributions include an understanding of the role of language as a mediational tool in the development of multimodal literacy skills in these students. During the understanding of the nature of multimodal literacy, the thesis focused on the knowledge and skills necessary for its development. Section 12.2 will consider the pedagogical implications of making explicit L2 learning in the context of multimodal literacy development. It will also highlight the adaptation of the Teaching Learning Cycle (Rothery, 1994) during lesson and course level planning. The thesis also integrated two dimensions (Specialization and Semantics) of Legitimation Code Theory (e.g., Maton, 2013) in its pedagogical approach and data analysis. In its approach to writing, it enacted SFL-informed genre-based pedagogy to introduce review writing in the context of exhibition visits. The potential of extramural exhibition visits was also revealed during the research.

### 12.1 Summary of major findings and theoretical contributions

Having established the need for multimodal literacy development in English studies contexts in Chapter 1, the thesis examined the ways it can be developed with a focus on L2 learning. In order to understand the task ahead, the first part of the thesis discussed the main constructs seen as the building blocks of the theoretical foundation of the research. In Chapter 2, this included the discussion of sociocultural theory in language learning contexts with a special focus on the social turn in SLA research. The theoretical and pedagogical frameworks of Vygotskian and Hallidayan sociocultural and semiotic understandings of language and its role in meaningmaking and thinking skills were introduced with a special focus on semiotic mediation. Within pedagogical research, the concept of mediation is closely connected with the notions of scaffolding and the Zone of Proximal Development, and they provide the main approach to the pedagogical realization of semiotic mediation. Following the Vygotskian understanding of everyday and scientific knowledge, SFL perspectives on commonsense and 'uncommonsense' or everday and educational knowledge were introduced, which established on the significance of explicit knowledge-building within the multimodal L2 classroom.

To demonstrate what this multimodal classroom needs to focus on, Chapter 3 presented social semiotic multimodality. It showed the relationship between social semiotic multimodality and SFL theories of language and semiosis from a Hallidayan perspective (1978). In this view, language is one semiotic system among others, but it is also the most powerful mediational tool available to humans. The major theoretical and methodological underpinnings highlight the concepts of meaning potential, affordance and choice within meaning-making. The SFL understanding of the relevance of contexts (of culture and of situation) and the metafunctions (ideational, interpersonal and textual) were discussed and their adaptation in multimodal discourse analysis. The contextual and metafunctional view on language and other semiotic systems proved to be not simply a theoretical approach, but also a pedagogical and analytical one for classroom practice. This chapter also presented a variety of multimodal texts and intersemiotic perspectives on the visual and verbal modes under investigation in the research. The image-text relations discussed have become effective ways of analyzing multimodal texts and presenting them during classroom discussions.

Making a links between multimodal literacy and L2 development research was an essential step in this research. For this reason, Chapter 4 dissected the constructs of literacy, multimodal literacy and contrasted them with the constructs of communicative competence and its

multimodal interpretation, multimodal communicative competence. In this thesis, the working construct remained multimodal literacy as it resonates well with sociocultural research, and it is also the more widely used concept.

One of the major contributions of this research in terms of innovation is the introduction of LCT (e.g., Maton, 2013, 2014), a multidimensional toolkit that examines the nature of different types of knowledge in real-life contexts. LCT provided both analytical and pedagogical tools to understand the characteristics of different types of knowledge practices (ways of knowing) in educational contexts. The dimensions of Specialization and Semantics were enacted with their analytical tools and translation devices to make research practices truly transparent and adaptable. Links between LCT and SFL were established to provide further bridges between the theoretical frameworks.

Finally, Chapter 6 overviewed the different aspects of multimodal pedagogy in L2 contexts. It established the main areas that became the pedagogical building blocks of the course development and lesson planning. These main areas included task-based pedagogical approaches (Long, 2016; Rose and Martin, 2012), and text-based syllabus design (Feez, 1998). Apart from these principles, the whole research relied strongly on scaffolding pedagogies, and most importantly SLF-informed genre-based pedagogy (Rose and Martin, 2012) and its pedagogical model, the Teaching Learning Cycle (Rothery, 1994). The TLC became the primary guiding principle in my course design and lesson planning, and its various adaptations were presented in Chapters 8 and 10. Chapter 7 presented the qualitative research methodology of the thesis and its case study approach to conducting the research studies. Four studies were presented in Chapters 8-11, focusing on different aspects of multimodal literacy development. To implement my research idea, I designed three consecutive courses for English majors and English teacher education students at the Department of Applied Linguistics at Eötvös Lóránd Univesity at ELTE. The courses were taught in the autumn terms of 2017 and the spring and autumn terms of 2018.

From a theoretical perspective, the first contribution of this thesis is to sociocultural theories of language, namely the role of mediational tools in meaning-making. Revisiting Halliday's (1978) view on language among other semiotic systems, precisely that "language is one of the semiotic systems that constitute a culture; one that is distinctive in that it also serves as an encoding system for many (though not all) of the others" (p. 2), this thesis examined the specific

role of L2 in the development of the students' multimodal literacy skills. Driven by both Hallidayan social semiotics and multimodal social semiotics, my main concern was to understand the relationship between different semiotic systems in learning contexts and to propose that learning about multimodal systems is equally important to learning about L2 in higher education English studies and TEFL teacher education contexts. Although the main focus on studies in the researched contexts is on language, I considered the significance of building knowledge about visual semiotic resources in the overall objective of L2 development. Based on my findings, this thesis found in resonance with Halliday (1978) that language (and L2 in this case) does indeed serve as an encoding system for others. However, this principle needs to be expanded by the idea proposed by the multimodal approach in that multimodal creation and meaning-making includes choice at the modal level as explained by Kress and van Leeuwen (2001) and van Leeuwen (2004). In this regard, building up the students' meaning potential (Halliday, 1978; van Leeuwen, 2004) involves learning about the affordances of different semiotic systems.

This thesis also reveals that this relationship between language and other semiotic systems results in conceptual development, which based on the first findings, but demanding further research, might result in transfer between languages (e.g., L1 and L2 or L3) in students. In this regard, the research approached language development inseparable from knowledge building, confirming the Hallidayan view on language-based theory of learning (1993). What I also found is that although students' knowledge of multimodal semiotic systems has many implicit sources fed by their experiences and previous studies, learning about them in the classroom needs to be made explicit for clarity. The nature of such disciplinary knowledge was approached through the Vygotskian view on scientific knowledge. In line with SCT theories of L2 learning, I found that the co-construction of reflected upon knowledge and social interaction make L2 learning an intentional process students can control given the right tasks and resources. The thesis found that although language is indeed the most powerful mediational tool in our hands, its focus needs to be well-directed at different semiotic systems in physical and digital environments.

The first research study presented in Chapter 8 focused on multimodal literacy development in the classroom. It found the most effective tasks, text types and topics which needed to be addressed explicitly with English studies and English language teacher education students. The pedagogical implications of the study are detailed in Section 12.2. Its theoretical findings point

out that the expansion of explicit knowledge about semiotic systems has a wide-ranging effect on language use and multimodal awareness both in classroom and everyday contexts. Although it is often repeated that students at our times are digital natives (Prensky, 2001), my findings confirm that knowledge about multimodal resources needs to be built explicitly in order to reach a fuller meaning potential in academic and everyday situations. In this regard, based on my findings, knowledge of intersemiotic relation largely contribute to multimodal awareness.

The second study presented in Chapter 9 dealt with the impact of exhibition visits on the students' multimodal literacy development. These extramural activities offer opportunities for L2 and multimodal development and reveal the source of knowledge in museum experiences. Based on the Specialization dimension of LCT, this study focused on the nature of knowledge in connection with museum visits and the role language has in shaping these experiences. It found that initially, students mostly relied on their social experiences in their reflection on museum visits. Later during the course, they reflected on the importance of enacting specific disciplinary knowledge practices and how these changed their experiences. Learning about multimodality grew the students' meaning potential in these contexts. By having explicit knowledge of the affordances of meaning-making resources apart from language, the students were better equipped to from critical opinions and interpretations of museum experiences. This way, the language and multimodal systems have a reciprocal relationship in terms of development. The more students learn about multimodal resources through L2, the more meanings these will provide for further L2 development in spoken dialogues and written assignments.

The third study in Chapter 10 specifically addressed the role of writing in the context of exhibition visits and its contribution to disciplinary knowledge building. Through the development of writing skills, the students gained opportunities reflect on different types of knowledge practices in action during an exhibition visit were accessed and described through the Semantics dimension of LCT. Museum exhibitions were approached as large multimodal texts, and this regard they provided ample opportunities to reflect on the role of multimodal resources in them. The study found that multimodal experiences are manifold, and they are often unexpressed explicitly. By giving a structure and opportunity through writing to reflect on experiences in academic contexts for academic audiences, multimodal theories are enacted and come to life through language.

The final study in Chapter 11 focused on the students' own voices and reports on their experiences during the course on multimodal literacy development. The overall implication of the study is that conceptual development about multimodality in L2 has a positive impact in the students' thinking in both L2 and L1. Multimodal knowledge contributes to multimodal awareness and the students' critical reasoning skills which are present in their opinions, analyses, interpretations both in speaking and writing. Apart from semiotic mediation, the thesis reveals the role of metasemiotic mediation, foregrounding the specific disciplinary knowledge (Coffin and Donohue, 2014). The ways in which these changes occurred are discussed under Section 12.2 in terms of the pedagogical implications of this thesis.

#### 12.2 Pedagogical implications

This thesis was motivated by pedagogical objectives with multimodal and linguistic investigations also in mind. Such thinking is based on Halliday's notion of appliable linguistics, that it, it does not strictly separate applied linguistic research from linguistic investigations. Each study focused on a different aspect of multimodal pedagogy. In line with the characteristics of case study research, the studies inspired each other in a consequential manner, revealing major issues to be addressed to gain a more complete picture of the potentials of multimodal pedagogy. As a grand aim, the research intended to have a positive impact on the students' multimodal awareness in general while perfecting their advanced academic L2 skills. One of the major theoretical findings with powerful pedagogical implications concerns the inseparable relationship between content knowledge and language as also discussed in connection with the SFL concepts of context and metafunctions in Section 3.2.

#### 12.2.1 The relationship between multimodal literacy and L2 development

Informed by the theoretical findings regarding the relationship between language and other semiotic systems, from pedagogical perspectives, the thesis also established the reciprocal relationship between L2 and multimodal literacy development. Based on the students' oral and written production and self-assessment, their language use, vocabulary, spoken and written skills developed during the course. The fact that they were able to reflect upon such development indicates the effectiveness of explicit pedagogy that makes expectations and disciplinary knowledge transparent and accessible while providing ample opportunities to reflect upon and creatively enact new theoretical and analytical concepts.

Chapter 8 discussed the most relevant tasks, text types and topics that contributed to the students' multimodal literacy development. These topics included multimodal discourse analysis, visual grammar and image-text relations, teaching-related topics and learning about a variety of multimodal texts. These texts included paintings, picture book illustrations, newspapers, websites, posters, video materials, podcasts, film and comics adaptations of classic literature, and social media websites. A major revelation of the first course was that exhibitions as multimodal texts (Ravelli, 2006) were among the most effective and favored learning activities.

In line with sociocultural theories of language learning (e.g., Lantolf, 2000), the courses focused on developing spoken skills through collaborative dialogues (e.g., Wells, 2007) during each lesson. The thesis revealed that the combination of monologic modelling of text analysis with regular dialogues worked well at making students feel comfortable in discovering new approaches to multimodal texts. Listening to each other's opinions and the teacher's guidance and feedback together provided a safe and empowering learning environment for the students. The students started to notice and analyze their own learning and their immediate environments form a multimodal perspective, and they also paid attention to the multimodal resources available in classroom teaching. The key to this positive outcome can be found in the reliance on authentic multimodal resources and explicit, knowledge-powered dialogues about multimodal analysis.

# 12.2.2 Scaffolding pedagogies

The adaptation of the Teaching Learning Cycle (Rothery, 1994) accompanied the three courses with a growing significance by Course 3 based on the positive outcomes of its introduction at earlier courses. The TLC pedagogical model presents each learning cycle as an ongoing process of building field towards the critical orientation to a given genre. The understanding of genre is based on the SFL-informed genre-based approach according to which "a genre is a staged, goal-oriented, purposeful activity in which speakers engage as members of our culture" (Martin & Rose, 2008, p. 6). However, in my modification, the TLC was adapted on the micro level of lesson planning and it was used to work with descriptions, reviews, book presentations and multimodal texts.

The three main stages of a TLC are Deconstruction/Modelling of texts, Joint Construction and Independent Construction. This model was adapted for the micro level of learning about descriptions at lesson level as well as the macro level of course design with a focus on multimodal texts. Based on my findings, TLC model combined with genre-based pedagogy support students' writing development in an empowering way.

#### 12.2.3 Legitimation Code Theory in higher education contexts

The thesis integrated the analytical and teaching tools of LCT to gain new perspectives about what constitutes academic knowledge and how knowledge practices can become accessible. By relying on LCT, I stepped out of the usual approaches to analyzing students' texts. This decision made making links with other disciplinary areas easier, revealing connections between language studies and other areas. LCT gave invaluable insights into the nature of knowledge practices through its two dimensions, Specialization and Semantics. The research relied on LCT for both data analysis and providing more explicit scaffolding for students' writing and reasoning.

In the study presented in Chapter 9, the Specialization concepts of epistemic relations (ER) and social relations (SR) revealed how students experienced exhibition visits before and after the course, and it showed that learning about multimodality contributes to changes in the students' views on these events. Cultivating and training their multimodal gaze opened up several layers of meanings during the exhibitions. These findings indicate the relying on the students' personal and social experiences is beneficial as a basis for academic investigations. Learning how to use and reflect on such experiences contributes to a more critical orientation towards non-academic or extracurricular events. A translation device enacting the specialization concepts of ER and SR was developed to analyze the students' responses towards museum visits. The findings indicate that knowledge about knowledge practices gives teachers guidance about the students' dispositions, attitudes, ways of knowing which can result in effective pedagogical practice which works in harmony with the students' needs.

The Semantics dimension of LCT informed the study presented in Chapter 10. The concept of semantic gravity was introduced to help students organize their ideas and see semantic shifts between their experiences and disciplinary knowledge. Semantic gravity contributed to this process as a teaching, assessment and analytical tool, giving insights into the knowledge

practices enacted in exhibition review writing in terms of their relative context-dependency. LCT Semantics was found to be a practical assessment and pedagogical tool in classroom contexts, which also informs data analysis and curriculum design.

# 12.2.4 The potential of museum visits

One of the most entertaining and engaging emergent themes during Course 1 was the success and impact of an exhibition visit. For this reason, two exhibition visits became the core of the second half of each course after the first term of teaching the *Making Meaning with Visual Narratives*. The integration of exhibition visits proved to be an essential part of course design, with implications for pedagogical practice in L2 and other disciplinary contexts. As discussed in Chapter 9, during exhibition visits students explicitly access new information about the arts and other disciplines, and they have the possibility to enact the multimodal theories discussed in the classroom. These visits create opportunities for the recontextualization of new content knowledge as well as reading a variety of multimodal texts, taking part in dialogues and writing texts such as reviews in L2. Students also learn that art and culture are valuable and investing time in visiting such places is an important pedagogical and personal responsibility. Doing such explorations in English gives them opportunities to share ideas, form opinions and enact theoretical and analytical approaches in real contexts.

# 12.3 Limitations of the research and directions for future research

Reflecting on the limitations of this research reveals the researcher's methodological awareness and gives directions for further investigations. Although most of the limitations of each research can be overwritten by clear principles and guidelines based on the chosen research methodology, some limitations might occur during the executions of the research. In what follows, I will reflect on these.

Firstly, the three courses included in this thesis had different participants in terms of academic year and orientation. This fact was seen as a positive factor as different voices, attitudes and experiences were part of the research. At the same time, learning more about how the different backgrounds and academic levels influence the students' multimodal literacy development might reveal deeper and more complex information about the potential of the course. Related to this, the separation of pre-service teachers from English studies majors would have been beneficial. Such a change did happen after the doctoral research, when I had the chance to

separate the two groups and hold for teacher and non-teacher education groups in the same academic term. The focus points of the courses became clearer and more organized for the students.

Secondly, due to the nature of qualitative data analysis and the amount of data collected, it was inevitable that only one researcher carries out the data analysis. This might become a concern especially in Study 4, where the student's perspectives were under scrutiny. One solution to this issue would have been the inclusion of two or more researchers in the coding of the data from the beginning. Another answer to such concerns of validity includes the creation of a translation device as presented in Chapter 9 and Chapter 10 to provide a clear overview of the connections between data analysis and interpretation.

Thirdly, the inclusion of recorded and transcribed data of classroom dialogues would have given a more complex and detailed picture of the students' performance and development. This way, a truly multimodal research study could have been carried out. However, the directions the research took and the reliance on written texts and the students' feedback in data analysis directed the analytical focus towards written resources.

Finally, the researcher's background knowledge might influence the potential reliability of the research. However, each teacher-researcher comes with a unique knowledge base and background to teaching. While not all that was carried out here can be repeated by any other teacher, the methodology and theoretical/analytical perspectives are easily adaptable and can work in other disciplinary contexts.

As mentioned above, one characteristic of case study research is that it often produces emerging issues to be addressed by further research. I see the roots of the directions for future research in these emerging issues as well as the limitations of the studies discussed earlier. This thesis invites further research in multimodal pedagogy, the potential of museum visits, and the integration of genre-based pedagogy and Legitimation Code Theory.

In terms of multimodal pedagogy, it raises the question of integrating a variety of modes such as audio, moving images, gesture and pose in the course materials and tasks. After an introductory course into multimodality, further, more specialized courses need to be developed which deal with different aspects of multimodal research. Related to the limitation of combining two different groups in the courses, the course materials need to be revised and examined in terms of specific requirements for pre-service teachers and English majors whose main concern is not language teaching.

This thesis had no intention of measuring the students' multimodal literacy through pre- and post-course tests. However, expanding the qualitative approach of the research and including specific tests to gain a deeper understanding of the students' multimodal literacy skills would have important implications for the areas needed to be developed in students. The written texts and presentations prepared by the students together with their own self-reflection and my observations provided plenty of information about the changes in their multimodal awareness. However, having objective tests would be even more informative and provide more research validity. Such tests need to be developed for higher education students. It would be also important to include a wide range of modes in these tests. Eventually, another course, focusing on semiotic resources such as sound, gesture, posture and touch is necessary to gain a better understanding of multimodal literacy skills in these students.

As mentioned in Chapter 10, review writing is not the typical genre for higher education students. Although it had its benefits in the context of this course, but different genres could be included in the course programme and analyzed. In connection to this direction, the question is raised what impact the integration of genre-based pedagogy would have on the students' overall writing production.

As with every qualitative research involving several participants over a longer period of time, it would be important to conduct follow-up interviews with some students to gain insights into how they operationalize the course materials in their teaching and other professional practice.

In terms of Legitimation Code Theory in the research, the thesis raises the question whether knowledge about knowledge practices informed by LCT research can be integrated at a higher level of course design, also at the departmental level. The LCT Specialization research carried out in Chapter 9, the investigation could be further expanded to include university teachers from different departments of the School of English and American Studies. Since they are the ones who mostly influence the pre-service teachers' educational experience and give a framework to their future pedagogical practices, their thinking about exhibition visits would be revealing to explore. The impact of two other extremes can be studied: online art gallery visits

on platforms such as the Google Arts & Culture website or field trips to cultural environments for example visiting the target country of the students' language studies, which is a popular activity for secondary schools. From a theoretical perspective, as indicated above, these initial findings regarding the nature of the students' knowledge practices can be further analyzed to understand the deeper structure of the gazes demonstrated by the students.

# 12.4 Coda

Major, even historical events can have an important impact on research as it is the case with this thesis in retrospect. The past years have brought unexpected changes to educational experiences all over the world due to the pandemic the world is still fighting. Distance, online and blended learning had been dominant topics in educational research before 2020, and they have unavoidably become the focus of educational discourse, conferences and publications since then. Based on my own teaching experiences and my reading of educational news and discussions, the major question is how teachers and students at all educational levels access and use digital media in their everyday practice. As this thesis has pointed out, digital literacy is not an innate skill, the idea of students being digital natives is questionable in terms of how reliable their knowledge of digital environments is. In this regard, the implications of the thesis regarding the necessity of an overall theoretical and pedagogical approach such as multimodal social semiotics and multimodal pedagogy have become even more significant than I imagined. Digital environments are multimodal and interactive, and knowledge of the meaning potential of the different modes activated in them can have a positive impact on planning distance and online education. Further research into the integration of courses on multimodality and digital environments in teacher education programs has become an urgent matter.

The question of what happens to exhibition visits where presence and dialogue are necessary for a truly engaging experience remains to be discovered. Museums and galleries have been quick to respond to the new digital demands of the educational situation, and they created online exhibitions. Can these resource substitute physical presence in three dimensional environments where a variety of modes come to life that cannot be achieved through the screen? How can such experiences be integrated into teaching practices? These are questions which need to be further explored. Further questions focus on how the lack of physical presence and the impact of dialogues in digital environments impact teaching practices, and what the most effective strategies are to expand the meaning potential of these environments. Some of the experiences of this research already raised such issues, for example in encouraging students to explore digital websites for teaching practices and communicating online on a regular basis. Genre-based writing instruction described in this thesis can also be seen as an easily accessible and manageable pedagogical task which functions well in digital learning situations. The experiences that provide materials for such writing need to be studied in the online world.

As educational practice navigates unknown territory, it becomes evident that L2 education needs to rely on a variety of modes, and teacher need to be well-informed in the pedagogical affordances of multimodal resources. The integration of a course on multimodal literacy development can provide the necessary base for such development. Moreover, in terms of how new knowledge practices and a variety of knowledge practices can be organized in a meaningful way can be studied with the help of the analytical tools offered by Legitimation Code Theory. This thesis showed one way of integrating different pedagogical and disciplinary approaches with the purpose of advanced academic L2 and multimodal literacy development in higher education contexts, hoping to initiate further dialogue about the potentials of these approaches.

Changing the world has not been the main purpose of this thesis but affecting positive change in the students' learning experiences was its openly admitted objective. Reflecting on the achievements and implications of this research and the materials and pedagogical tasks developed during the courses, I realize that in a small way, putting together theoretical and pedagogical approaches did result in changes in the students' thinking and knowing.

# References

- 99pi. (2018-present). Speech bubbles: Understanding comics with Scott McCloud [Audio podcast]. <u>https://99percentinvisible.org/episode/speech-bubbles-understanding-</u>comics-scott-mccloud/
- Adami, E. (2017). *Multimodality and superdiversity: evidence for a research agenda*. Babylon Center for the Study of Superdiversity, Tilburg University.
- Agosto, D. E. (1999). One and inseparable: interdependent storytelling in picture storybooks. *Children's Literature in Education*, *30*(4), 267–80.
- Alpers. S. (1983). *The art of describing: Dutch art in the seventeenth century*. The University of Chicago Press.
- Amarund, T. (2018). Applying multimodal research to the tertiary foreign language classroom Looking at gaze. In H. de Silvia Joyce, & S. Feez (Eds.), *Multimodality across classrooms: Learning about and through different modalities* (pp. 160-177). Taylor & Francis.
- Andersen, T. H., Boeriis, M., Maagerø, E., & Tønnesen, E. S. (2015). Social semiotics. Key figures, new directions. Routledge.
- Arbee, A., Hugo, W., & Thomson, C. (2014). Epistemological access in marketing a demonstration of the use of Legitimation Code Theory in higher education. *Journal of Education*, 59, 39–63.
- Archer. A. (2006). A multimodal approach to academic 'literacies': problematising the visual/verbal divide. *Language and Education*,20(6), 449-462.
- Arizpe, E., & Styles, M. (2003) *Children reading pictures: Interpreting visual texts. With contributions from H. Bromley, K. Coulthard and K. Rabey.* Routledge Falmer.
- Artemeva, N., & Freedman, A. (2001). "Just the boys playing on computers": An activity theory analysis of differences in the cultures of two engineering firms. *Journal of Business and Technical Communication*, 15(2), 164-194.
- Atkinson, M. (1992) Children's syntax: An introduction to principles and parameters theory. Blackwell.
- ATLAS.ti [Computer software]. (2019). https://atlasti.com/
- Atwood, M. (2009). The year of the flood. Bloomsbury.
- Austen, J. (1818/2015). Persuasion. Penguin Books.
- Austen. J. (1818). Persuasion. Penguin Books.

Austin, J. L. (1962). How to do things with words. Oxford.

- AUT Literacy for Assessments. (2018, April 30). *Reflective writing* [Video]. YouTube. https://www.youtube.com/watch?v=P-NPNeNtr_8
- Bachman, L.F., & Palmer, A.S. (1996). Language testing in practice. Oxford
- Bacon, Freud and the Painting of the School of London [Exhibition] (2018-2019). Hungarian National Gallery, Budapest, Hungary. https://en.mng.hu/exhibitions/bacon-freud-and-the-painting-of-the-school-of-london/
- Bagaric, V., & Djigunovic, J.M. (2007). *Defining communicative competence*. University of Zagreb and University of Osijek.
- Bakhtin, M. (1981). *The dialogic imagination: Four essays by M. M. Bakhtin*. University of Texas Press.
- Bakhtin, M. M. (1986) Speech genres and other late essays. University of Texas Press.
- Baldry, A. P., and Thibault, P. (2006). *Multimodal transcription and text analysis*. A *multimedia toolkit and coursebook*. Equinox.
- Barnes, J. (2014). Levels of life. Vintage.
- Bateman, J. A. (2008). Multimodality and genre. Palgrave Macmillan.
- Bearne, E. (2003). Rethinking literacy: communication, representation and text. *Reading Literacy and Language*, *37*(3), 98-103.
- Bednarek, M., & Martin, J. R. (Eds.). (2010). New discourse on language. Bloomsbury.
- Belting, H. (2011). *An anthropology of images: Picture, medium, body*. Princeton University Press.
- Bernstein, B. (1971). Class, codes and control, volume I: Theoretical studies towards a sociology of language. Routledge & Kegan Paul.
- Bernstein, B. (1977). Class, codes and control, volume III: Towards a theory of educational transmissions. London: Routledge & Kegan Paul.
- Bernstein, B. (1990). *Class, codes and control, volume IV: The structuring of pedagogic discourse*. London: Routledge.
- Bernstein, B. (1999). Vertical and horizontal discourse: An essay. *British Journal of Sociology of Education*, 20(2), 157-173.
- Bernstein, B. (2000). *Pedagogy, symbolic control, and identity: Theory, research, critique*. Rowman & Littlefield.
- Bernstein, B. (2000). *Pedagogy, symbolic control, and identity: Theory, research, critique*. Rowman & Littlefield.

- Bezemer, J., & Jewitt, C. (2010). Multimodal analysis: Key issues. In L. Litosseliti (Ed.), *Research methods in linguistics* (1st ed., pp. 180–197). Continuum.
- Bezemer, J., & Kress, G. (2010). Changing text: A social semiotic analysis of textbooks. *Designs for Learning*, 3(1-2), 10–29.
- Bezerra, F. (2011). Multimodality in the EFL classroom. BELT Journal, 2(2), 167-177.
- Blackie, M. (2014). Creating semantic waves: Using Legitimation Code Theory as a tool to aid the teaching of chemistry. *Chemistry Education Research and Practice*, 15: 462-469.
- Blais, A. (1995). Text in the exhibition medium. Québec City: Musée de la Civilisation.
- Blessinger, P., & Carfora, J.M. (2014). Inquiry-based learning for the arts, humanities and social sciences: A conceptual and practical resource for educators. Emerald Group Publishing.
- Block, D. (2003). *The social turn in second language acquisition*. Georgetown University Press.
- Blunden, J. & Fitzgerald, P. (2019). Beyond the classroom: Museum visits and resources. In
  H. de Silvia Joyce, & S. Feez (Eds.), Multimodality across classrooms: Learning about and through different modalities (pp. 194-206). Routledge.
- Blunden, J. (2006). Dumbing down for museum audiences: Necessity or myth? *The Fine Print*, *3*, 27–33.
- Blunden, J. (2006). Dumbing down for museum audiences: necessity or myth? *The Fine Print*, *3*, 27-33.
- Blunden, J. (2016). The language with displayed ar(efacts): linguistic and sociological perspectives on meaning, accessibility and knowledge-building in museum exhibitions [Unpublished doctoral dissertation]. The University of Technology Sydney.
- Blunden, J. (2017/2020). Adding 'something more' to looking: The interaction of artefact, verbiage and visitor in museum exhibitions. *Visual Communication*, 19(1), 45–71. https://doi.org/10.1177/1470357217741938
- Bourdieu, P. (1991). The peculiar history of scientific reason. Sociological Forum, 6(1), 3-26.
- Bourdieu, P. (1993). The field of cultural production: essays on art and literature. Polity.
- Bourdieu, P. (1996). *The rules of art: Genesis and structure of the literary field*. Stanford University Press.
- Bowcher, W.L. (2018). The semiotic sense of context vs the material sense of context. *Functional Linguist*.5.5. 2-19. https://doi.org/10.1186/s40554-018-0055-y
- Bruner, J. S. (1986). Actual minds: Possible worlds. Harvard University Press.

- Buescher, K. (2018). A sociocultural approach to second language literacy pedagogy. In J. P. Lantolf, M.E. Poehner, & M. Swain (Eds.), *The Routledge handbook of sociocultural theory and second language development* (pp. 378-388). Routledge.
- Bunch, G. C., & Willett, K. (2013). Writing to mean in middle school: Understanding how second language writers negotiate textually-rich content-area instruction. *Journal of Second Language Writing* 22, 141-160.
- Burne-Jones, E. C. (1877). *The mirror of Venus*. [Oil on canvas]. Calouste Gulbenkian Museum. <u>https://gulbenkian.pt/museu/en/works_museu/the-mirror-of-venus</u>
- Burnham, R., & Kai-Kee, E. (2011). *Teaching in the art museum: interpretation as experience*. Los Angeles: J. Paul Getty Museum.
- Burnham, R.E., & Kai-Kee, R.E. (2005). The Art of Teaching in the Museum. *The Journal of Aesthetic Education*, *39*, 65-76.
- Byrnes, H. (Ed.). (2006). Advanced language learning: The contribution of Halliday and Vygotsky (pp. 95–108). Georgetown University Press.
- Canale, M. (1983). From communicative competence to communicative language pedagogy. In J. C. Richard, & R. W. Schmidt (Eds.), *Language and communication* (pp. 2-14). Longman.
- Canale, M., & Swain, M. (1980). Theoretical bases of communicative approaches to second language teaching and testing. *Applied Linguistics*, 1(1), 1–47. <u>https://doi.org/10.1093/applin/I.1.1</u>
- Caple, H, & Knox, J. (2012). Online news galleries, photojournalism and the photo essay. *Visual Communication 11*(2), 207–236.
- Caple, H, & Knox, J. (2015). A framework for the multimodal analysis of online news galleries. *Social Semiotics* 25(3), 292–321.
- Caple, H. (2008). Intermodal relations in image nuclear news stories. In L. Unsworth (Ed.), Multimodal semiotics: Functional analysis in contexts of education (1st ed., pp. 125-138). Continuum.
- Caravaggio (1597–1599). Narcissus. [Oil on canvas]. Galleria Nazionale d'Arte Antica.
- Caravaggio, R. (1597–1599). Narcissus. [Painting]. Galleria Nazionale d'Arte Antica.
- Carless, D., & Harfitt, G. Innovation in secondary education: A case of curriculum reform in Hong Kong. In K. Hyland & L. L. C. Wong (Eds.), *Innovation and change in English language education* (pp. 139-154). Routledge.
- Carroll, L. (1865/1994). Alice's adventures in wonderland. Penguin Group.

- Chan, E. (2011). Integrating visual and verbal meaning in multimodal text comprehension:
   Towards a model of intermodal relations. In S. Dreyfus, S. Hood, & M. Stenglin
   (Eds.), *Semiotic margins: Reclaiming meaning* (pp. 144–167). Continuum.
- Chandler, P. D. (2017). To what extent are teachers well prepared to teach multimodal authoring?, *Cogent Education*, *4*(1), 1266820. https://doi.org/10.1080/2331186X.2016.1266820
- Chen, R. (2010). Knowledge and knowers in online learning: Investigating the effects of online flexible learning on student sojourners [Unpublished doctoral dissertation].
   Faculty of Education, University of Wollongong, Australia.
- Chen, R., Maton, K., & Bennett, S. (2011). Absenting discipline: Constructivist approaches in online learning. In F. Christie, & K. Maton (Eds.), *Disciplinarity: Functional linguistic and sociological perspectives* (pp.129–150). Continuum.
- Chen, Y. S., & Su, S.-W. (2011). A genre-based approach to teaching EFL summary writing. *ELT Journal.* 66. 184-192.
- Chomsky, N. (1965). Aspects of the theory of syntax. MIT Press.
- Chomsky, N. (1976). *Reflections on language*. Temple Smith in association with Fontana Books.
- Christie, F. (1990). The changing faces of literacy. In F. Christie (Ed.), *Literacy for a changing world* (pp. 1–26). The Australian Council for Educational Research.
- Christie, F. (2002). Classroom discourse analysis. London: Continuum. Christie, F. (2005).
  The pedagogic device and the teaching of English. In F. Christie (Ed.), *Pedagogy and the shaping of consciousness: Linguistic and social processes* (2nd ed., pp. 156-183).
  Continuum.
- Christie, F. (2005). The pedagogic device and the teaching of English. In F. Christie (Ed.), *Pedagogy and the shaping of consciousness: Linguistic and social processes*. (2nd ed., pp. 156-183). Continuum.
- Christie, F. (2012). Language education throughout the school years: A functional perspective. Wiley-Blackwell.
- Christie, F. (2016). Secondary school English literary studies: Cultivating a knower code. In K. Maton, S. Hood, & S. Shay (Eds.), Knowledge-building: Educational studies in Legitimation Code Theory (pp. 158–175). Routledge.
- Christie, F., & Derewianka, B. (2008). School discourse. Continuum
- Christie, F., & Dreyfus, S. (2007). Letting the secret out: Successful writing in secondary English. *Australian Journal of Language and Literacy*, *30*(3), 235-247.

- Christie, F., & Macken-Horarik, M. (2007). Building verticality in subject English. In F. Christie & J. R. Martin (Eds.), *Language, knowledge and pedagogy: Functional linguistic and sociological perspectives* (pp. 156-183). Cassell.
- Christie, F., & Macken-Horarik, M. (2011). Disciplinarity and school subject English. In F. Christie, & K. Maton (Eds.), *Disciplinarity: Functional linguistic and sociological perspectives* (pp. 175-196). Continuum.
- Clarence, S. (2017). A relational approach to building knowledge through academic writing:
  Facilitating and reflecting on peer writing tutorials. In S. Clarence, & L. Dison (Eds.), *Writing centres in higher education: Working in and across the disciplines* (pp. 49–65). SUN Press.
- Coccetta, F. (2018). Developing university students' multimodal communicative competence: Field research into multimodal text studies in English. *System*, 77, 19–27.
- Coffin, C. (1996). *Exploring literacy in school history: Metropolitan East disadvantaged schools program*. NSW Department of School Education.
- Coffin, C. (2000). *History as discourse: Construals of time, cause and appraisal* [Unpublished doctoral thesis]. University of New South Wales.
- Coffin, C., & Donohue, J. (2014). A language as social semiotic based approach to teaching and learning in higher education [Supplement]. *Language Learning*, *64*(1).
- Coffin. (2006). Historical discourse: The language of time, cause and evaluation. Pinter.
- Cohen, L, Manion, L, & Morrison, K. (2013). *Research methods in education*. Taylor & Francis.
- Cohen, L., & Manion, L. (1985). Research methods in education. Croom Helm.
- *Common Affairs Collaborative Art Projects* [Exhibition] (2018). Ludwig Museum, Budapest, Hungary. https://www.ludwigmuseum.hu/en/news/common-affairs
- Connelly, J. (2008). Symbolic constructions in global public visuals: A Pedagogic framework for critical visual literacy. In L. Unsworth (Ed.), *Multimodal semiotics: Functional analysis in contexts of education* (pp. 159-170). Continuum.
- Conrad, J. Heart of darkness. (M. Rocchetti, Illus.). Helbling Languages.
- Cope, B., & Kalantzis, M. (Eds.). (2000). *Multiliteracies: Literacy learning and the design of social futures* (pp.179-200). Routledge.
- Crawford Camiciottoli, B., & Campoy-Cubillo, M. C. (2018). Introduction: The nexus of multimodality, multimodal literacy, and English language teaching in research and practice in higher education settings. *System*, 77, 1–9.

- Creswell, J. W. (2003). *Research design: Qualitative, quantitative, and mixed methods approaches.* Sage.
- Creswell, J. W. (2007). *Qualitative inquiry and research design: Choosing among five approaches* (2nd ed.). Sage.
- Csapó, B. (2010). Goals of learning and the organization of knowledge. Zeitschriftfür Pädagogik, 56, 12-27.
- Csikszentmihalyi, M., & Hermanson, K. (1995). Intrinsic motivation in museums: Why does one want to learn? In J. H. Falk & L. D. Dierking (Eds.), *Public institutions for personal learning* (pp. 67-77). Washington, DC: American Association of Museums.
- Danielsson, K., & Selander, S. (2016). Reading multimodal texts for learning a model for cultivating multimodal literacy. *Designs for Learning*, 8(1), 25–36. <u>http://doi.org/10.16993/dfl.72</u>
- De Silva, J., & Feez, S. (Eds.). (2019). *Multimodality across classrooms: Learning about and through different modalities*. Routledge.
- Derewianka, B. M., & Coffin, C. (2008). Time visuals in history textbooks: some pedagogic issues. In L. Unsworth (Ed.), *Multimodal semiotics: Functional analysis in contexts of education* (pp. 187-200). Continuum.
- Derewianka, B., & Jones, P. (2016). Teaching language in context. Oxford University Press.
- DeWitt. J. & Storksdieck, M. (2008). A short review of school field trips: Key findings from the past and implications for the future. *Visitor Studies*, *11*(2), 181-197.
- Diamantopoulou, S., Insulander, E., & Lindstrand, F. (2012). Making meaning in museum exhibitions: design, agency and (re-representation. *Designs for Learning*, 5(1-2), 11–29.
- Dickens, C. (2011). The pickwick papers. (L. Gozzini, Illus.). Black Cat.
- Dixon, L. Q., Zhao, J., Shin, J.-Y., Wu, S., Su, J.-H., Burgess-Brigham, R., Gezer, M. U., & Snow, C. (2012). What we know about second language acquisition: A synthesis from four perspectives. *Review of Educational Research*, 82(1), 5–60. <u>https://doi.org/10.3102/0034654311433587</u>
- Djonov, E. (2008). Children's website structure and navigation. In L. Unsworth (Ed.),
   *Multimodal semiotics: functional analysis in contexts of education* (pp. 216-236).
   Continuum.

Donaghy, K. and Xerri, D. (2017). The image in English language teaching. ELT Council.

- Donato, R. (1994). Sociocultural contributions to understanding the foreign and second language classroom. In J. P. Lantolf (Ed.), *Sociocultural theory and second language learning* (pp. 27-50). Oxford University Press.
- Dörnyei, Z. (2007). Research methods in applied linguistics. Oxford University Press.
- Douglas Fir Group. (2016). A transdisciplinary framework for SLA in a multilingual world. *Modern Language Journal, 100* (Supplement 2016), 19–47.
- Doyle, A. C. (1892). The adventure of the blue carbuncle. In *A vintage Christmas* (pp. 225-256). Vintage.
- Dreyfus, S. J., Humphrey, S., Mahboob, A., & Martin, J. R. (2015). *Genre pedagogy in higher education: The SLATE project*. Palgrave Macmillan.
- Dreyfus, S., Hood, S., & Stenglin, M. (Eds.). (2011). Semiotic margins: Meaning in *multimodalities*. Continuum.
- Duff, P. (2012). Case study research in applied linguistics. Routledge.
- Duff, P. (2019), Social dimensions and processes in second language acquisition: Multilingual socialization in transnational contexts. *The Modern Language Journal*, 103, 6-22. <u>https://doi.org/10.1111/modl.12534</u>
- Duff, P. A. (2008). Case study research in applied linguistics. Lawrence Erlbaum Associates.
- Duff, P., & Talmy, S. (2011). Language socialization approaches to second language acquisition: Social, cultural and linguistic development in additional languages. In D. Atkinson (Ed.), *Alternative approaches to second language acquisition* (pp. 95–116). Routledge.
- Early, M., & Marshall, M.S. (2008). Adolescent ESL students' interpretation and appreciation of literary texts: A case study of multimodality. *The Canadian Modern Language Review / La revue canadienne des langues vivantes*, 64, 377 - 397.
- Early, M., Kendrick, M., & Potts, D. (2015). Multimodality: Out from the margins of English language teaching. *TESOL Quarterly*, 49(3), 447–460. https://doi.org/10.1002/tesq.246
- Eggins, S., Wignell, P., & Martin, J. R. (1993). The discourse of history: Distancing the recoverable past. In M. Ghadessy (Ed.), *Registers in written English: Situational factors and linguistic features* (pp. 75-109). Pinter.
- Ellis, R. (1997). Second language acquisition. Oxford University Press.
- Elwick, A. (2015). Understanding implicit learning in museums and galleries. *Museum and Society*, *13*(4), 420–430.

- Fajardo, M. F. (2019). Cohesion and tension in tertiary students' digital compositions: Implications for teaching and assessment of multimodal compositions. In H. de Silvia Joyce, & S. Feez (Eds.), *Multimodality across classrooms: Learning about and through different modalities* (pp. 178-193). Routledge.
- Fazzi, F. (2018). Museum learning through a foreign language: the impact of internationalisation. In C. M. Coonan, A. Bier & E. Ballarin (Eds.), *La didattica delle lingue nel nuovo millennio*. (pp. 519-537). Venice: Edizioni Ca' Foscari.
- Feez, S. (1998). Text-based syllabus design. National Centre for English Language Teaching and Research (NCELTR), Macquarie University.
- Feez, S. (2002). Heritage and innovation in second language education. In A. M. Johns (Ed.), Genre in the classroom: Applying theory and research to practice (pp. 43-72). Lawrence Erlbaum.
- Firth, A., & Wagner, J. (1997). On discourse, communication, and (some) fundamental concepts in SLA research. *The Modern Language Journal*, 81(3), 285–300.
- Flack, C. (2015). Comic sans for cancer. Strategy, 5, 104-105.
- Flowerdew, J., & Wan, A. (2010). The linguistic and the contextual in applied genre analysis: The case of the company audit report. *English for Specific Purposes*, 29(2), 78-93.
- Forceville, C. & Urios-Aparisi, E. (2009). Multimodal metaphor. De Gruyter Mouton.
- Foreman-Peck, L., & Travers, K. (2013). What is distinctive about museum pedagogy and how can museums best support learning in schools? An action research inquiry into the practice of three regional museums. *Educational Action Research*, *21*(1), 28-41.
- Frey, N., & Fisher, D. (Eds.). (2008). Teaching visual literacy: Using comic books, graphic novels, anime, cartoons, and more to develop comprehension and thinking skills. Corwin Press.
- Gaudin, J. (2019). A history of the multimodal classroom from antiquity to the nineteenth century. In H. de Silvia Joyce, & S. Feez (Eds.), *Multimodality across classrooms: Learning about and through different modalities* (pp. 7-29). Routledge.
- Gee, J. P. (2015). New literacy studies. In J. Rowsell & K. Pahl. (Eds.), *The Routledge handbook of literacy studies* (pp. 35–48). Routledge.
- Georgiou, H. (2016) Putting physics knowledge in the hot seat: The semantics of student understandings of thermodynamics. In Maton K., Hood, S. & Shay, S. (Eds.), *Knowledge-building: Educational studies in Legitimation Code Theory* (pp. 176-192). Routledge.

Gibbons, P. (2002). Scaffolding language, scaffolding learning. Heinemann.

- Gibson, J. J. (1979). *The ecological approach to visual perception*. Houghton, Mifflin and Company.
- Gilberti, F. (2015). Jackson Pollock (F. Gilberti, Illus.). Corriani Edizioni.

Gombrich, E. (1960). Art and illusion. Phaidon.

- Goodwin, C. (2000). Action and embodiment within situated human interaction. *Journal of Pragmatics*, *32*(10), 1489–1522. <u>https://doi.org/10.1016/S0378-2166(99)00096-X</u>
- Goss, N., Ying-Hua, Z., & Lantolf, J. (1994). Two heads may be better than one: Mental activity in second-language grammaticality judgments. In E. Tarone, S. Gass, & A. Cohen (Eds.), *Research methodology in second language acquisition* (pp. 263- 286). Erlbaum.
- Grundy P., Bociek, H., & Parker, K. (2011). English through art. Helbling Languages.
- Halliday, M. A. (1979). One child's protolanguage. In M. Bullowa (Ed.), *Before speech: The beginning of interpersonal communication* (pp. 171-190). Cambridge University Press Archive.
- Halliday, M. A. K. & Hasan, R. (1976). Cohesion in English. Longman.
- Halliday, M. A. K. (1973/2003). The functional basis of language. In J. Webster (Ed.), On language and linguistics (Vol. 3 in the Collected works of M.A.K. Halliday) (pp. 298-322). Continuum. [Reprinted from: B. Bernstein (Ed.), (1973) Applied studies towards a sociology of language. Vol 2 Class, codes and control (pp. 343-366). Routledge].
- Halliday, M. A. K. (1975). Learning how to mean: explorations in the development of *language*. Edward Arnold.
- Halliday, M. A. K. (1978). Language as social semiotic. Edward Arnold.
- Halliday, M. A. K. (1993). Towards a language-based theory of learning. *Linguistics and Education*, 5(2), 93–116. https://doi.org/10.1016/0898-5898(93)90026-7
- Halliday, M. A. K. (1996). Literacy and linguistics: A functional perspective. In R. Hasan & G. Williams (Eds.), *Literacy in society* (pp. 339–376). Longman.
- Halliday, M. A. K., & Hasan, R. (1985). Language, context, and text: Aspects of language in a social-semiotic perspective. Deakin University.
- Halliday, M. A. K., & Martin, J. R. (1993). Writing science: Literacy and discursive power. Falmer Press.
- Halliday, M. A. K., & Matthiessen, C. M. (2004). An introduction to functional grammar.(3rd ed.). Hodder Education.

- Halliday, M. A. K., McIntosh, A., & Strevens, P. D. (1964). *The linguistic science and language teaching*. Longmans.
- Halliday, M. A.K. & Hasan, R. (1985). *Language, context, and text: Aspects of language in a social-semiotic perspective*. Deakin University.
- Halliday, M.A.K. (1988). Language and socialisation: home and school. In L. Gerot, J.
  Oldenburg, & T. Van Leeuwen (Eds.), *Language and socialisation: home and school: Proceedings from the working conference on language in education, Macquarie University 17-21 November 1986* (pp.1-12).
- Hammond, J. (2001). (Ed.), Scaffolding: Teaching and learning in language and literacy Education. Primary English Teaching Association, Australia.
- Hammond, J., & Derewianka, B. (2001). Genre. In R. Carter & D. Nunan (Eds.), *The Cambridge guide to teaching English to speakers of other languages* (pp. 186-193).
   Cambridge University Press.
- Hammond, J., & Gibbons, P. (2001). What is scaffolding? In J. Hammond (Ed.), Scaffolding: Teaching and learning in language and literacy Education (pp. 1.14). Primary English Teaching Association, Australia.
- Hammond, J., & Gibbons, P. (2005). What is scaffolding? In A. Burns & H. de Silva Joyce (Eds.), *Teachers' voices: Explicitly supporting reading and writing in the classroom* (pp. 8-16). NCELTR.
- Hasan, R. (1996). Literacy, everyday talk and society. In R. Hasan & G. Williams (Eds.), *Literacy in society* (pp. 377–424). Longman.
- Hasan, R. (2005). Semiotic mediation, language and society: Three exotripic theories -Vygotsky, Halliday and Bernstein. In J. Webster (Ed.), *Language, society and consciousness* (pp. 46-67). Macquarie University, Sydney, Australia.
- Hasan, R., & Williams, G. (Eds.), (1996). Literacy in society. Longman.
- Heberle, V. Multimodal literacy for teenage EFL students. *Caderno de Letras (UFRJ)*, 27, 2010, p. 101-116.
- Hein, G (1998), Learning in the museum. London: Routledge.
- Hodge, B., & Kress, G. (1998). Social semiotics. Polity Press.
- Hood, S. (2011). Body language in face-to-face teaching. In Dreyfus, S. Hood & M. Stenglin (Eds.), *Semiotic margins: Meaning in multimodalities* (pp. 31–52). Continuum.
- Hooper-Greenhill, E (Ed.). (1999). The educational role of the museum. Routledge.
- Hooper-Greenhill, E. (2000). Museums and the interpretation of visual culture. Routledge.

- Hooper-Greenhill, E. (2007). *Museums and education purpose, pedagogy, performance* (*Museum meanings*). Routledge.
- Housen, A. (2001). Aesthetic thought, critical thinking and transfer. *Arts and Learning Research Journal*, 18(1), 99-100.
- Hubard, O. (2007). Productive information: Contextual knowledge in art museum education. *Art Education*, 60(4), 17-23.
- Hubard, O. (2015). *Art museum education: Facilitating gallery experiences*. Palgrave McMillan.
- Humphrey, S. (2016). EAP in school settings. In K. Hyland & P. Shaw (Eds.), *The Routledge handbook of English for academic purposes* (pp. 447-460) Routledge.
- Humphrey, S. (2017). Academic literacies in the middle years: A framework for enhancing teacher knowledge and student achievement. Routledge.
- Humphrey, S. L., & Macnaught, L. (2011). Revisiting joint construction in the tertiary context. *Australian Journal of Language and Literacy*, *34*(1), 98–116.
- Humphrey, S., & Macnaught, L. (2011). Revisiting joint construction in the tertiary context. *Australian Journal of Language and Literacy*, *34*(1), 98-115.
- Humphrey, S., & Macnaught, L. (2016). Developing teachers' professional knowledge for discipline literacy instruction. In H. de Silva Joyce (Ed.), *Language at work: Analysing language use in work, education, medical and museum contexts* (pp. 68-86). Cambridge Scholars Publishing.
- Hutcheon, L. (2006). A theory of adaptation. Routledge.
- Hutchins, P. (1968). Rosie's walk. (P. Hutchins, Illus.). Bodley Head.
- Hyland, K. (2003). Genre-based pedagogies: A social response to process. *Journal of Second Language Writing*, *12*, 17-29. 10.1016/S1060-3743(02)00124-8.
- Hyland, K. (2004). Genre and second language writing. The University of Michigan Press.
- Hyland, K. (2007). Genre pedagogy: Language, literacy and L2 writing instruction. *Journal* of Second Language Writing, 16.
- Hyland, K., & Wong, L. L. C. (Eds.). (2013). Innovation and change in English language education. Routledge.
- Hymes, D. H. (1972). On communicative competence. In J.B. Pride & J. Holmes (Eds.), Sociolinguistics: Selected readings (pp. 269–293). Penguin.
- Hyon, S. (1996). Genre in three traditions: Implications for ESL. *TESOL Quarterly*, *30*(4), 693-722.

- Iedema, R. (2003) Multimodality, Resemiotization Extending the Analysis of Discourse as Multi-Semiotic Practice. Visual Communication, 2, 29-57.
- *It's Always Tea-Time* [Exhibition] (2017). Deák 17 Youth Art Gallery, Budapest, Hungary. https://www.deak17galeria.hu/en/exhibitions/its-always-tea-time
- Jakobsen, I. K., & Tønnessen, E. S. (2018). A design-oriented analysis of multimodality in English as a foreign language. *Designs for Learning*, *10*(1), 40–52.
- Jeff Bezemer. (2012, March 15). "What is multimodality?" [Video]. YouTube. <u>https://www.youtube.com/watch?v=nt5wPIhhDDU</u>
- Jewitt, C. (2005). Multimodality, "reading", and "writing" for the 21st century. *Discourse: Studies in the cultural politics of education*, *26*, 315-331.
- Jewitt, C. (2008). Multimodality and literacy in school classrooms. *Review of Research in Education*, 32(1), 241–267. https://doi.org/10.3102/0091732X07310586
- Jewitt, C. (2008). Multimodality and literacy in school classrooms. *Review of Research in Education*, *32*(1), 241-267.
- Jewitt, C. (2009). What is multimodality? In C. Jewitt (Ed.), *The Routledge Handbook of Multimodal Analysis* (pp. 14-27). London: Routledge.
- Jewitt, C. (2014). A multimodal lens on the school classroom. In D. Machin (Ed.), *Visual Communication* (pp. 384-404). Berlin: Mouton de Gruyter.
- Jewitt, C. (Ed.). (2009). The Routledge handbook of multimodal analysis. Routledge.
- Jewitt, C., & Kress, G. (2003a). Multimodal literacy. New York: Peter Lang.
- Jewitt, C., & Kress, G. (2003b). Multimodal research in education. In S. Goodman, T. Lillis, J. Maybin, & N. Mercer (Eds.), *Language, literacy and education: A reader* (pp. 277– 292). Trentham Books/Open University.
- Jewitt, C., & Kress, G. (2010). Multimodality, literacy and school English. In D. Wyse, R. Andrews, J. Hoffman (Eds.), *The Routledge international handbook of English*, *language and literacy teaching* (pp. 342-353). Routledge.
- Jewitt, C., & Oyama, R. (2001). Visual meaning: A social semiotic approach. In van Leeuwen, & C. Jewitt (Eds.), *Handbook of visual analysis* (pp. 134–156). Sage.
- Jewitt, C., Bezemer, J., & O Halloran, K. (2016). Introducing multimodality. Routledge.
- Johns, A. M. (Ed.). (2002). *Genre in the classroom: Applying theory and research to practice*. Lawrence Erlbaum.
- Kalantzis, M., & Cope, B. (2008). New learning. Cambridge University Press.
- Kang, J. Y. (2005). Written narratives as an index of L2 competence in Korean EFL learners. *Journal of Second Language Writing*, 14, 259-279.

- Karastathi, S. (2017). Looking back at ekphrastic writing: museum education tasks in the language classroom. In Donaghy, K. & Xerri, D. (Eds.), *The image in English language teaching* (pp. 105-116). Floriana: ELT Council.
- Kedra, J. (2018). What does it mean to be visually literate? Examination of visual literacy definitions in a context of higher education. *Journal of Visual Literacy*, 37(2), 67–84. https://doi.org/10.1080/1051144X.2018.1492234
- Kennedy, C. (2013). Models of change and innovation. In K. Hyland, & L. L. C. Wong (Eds.), *Innovation and change in English language education* (pp. 13-27). Routledge.
- *Kids'N'Comics* [Exhibition] (2018). Deák 17 Youth Art Gallery, Budapest, Hungary. https://www.deak17galeria.hu/en/exhibitions/kidsncomics
- Kirk, S. (2017). Waves of reflection: Seeing knowledge(s) in academic writing. In J. Kemp (Ed.), *Proceedings of the 2015 BALEAP conference. EAP in a rapidly changing landscape: Issues, challenges and solutions.* Garnet Education.
- Kirk, S. (2018). *Enacting the curriculum in English for academic purposes: A legitimation code theory analysis* [Unpublished doctoral dissertation]. Durham University.

Klassen, J. (2012). I want my hat back. (J. Klassen, Illus.). Candlewick Press.

- Knox, J. (2007). Visual-verbal communication on online newspaper home pages. Visual Communication, 6(1), 19-53. https://doi.org/10.1177/1470357207071464
- Knox, J. S. (2008). Online newspapers and TESOL classrooms: a multimodal perspective. In
  L. Unsworth (Ed.), *Multimodal semiotics: functional analysis in contexts of education* (pp. 139-158). Continuum.
- Knox, J. S. (2009). Visual minimalism in hard news: Thumbnail faces on the smh online home page. *Social Semiotics*, 19(2), 165-189. https://doi.org/10.1080/10350330902816194
- Koertge, R. (2012). Lies, knives and girls in red. (A. Dezső, Illus.). Candlewick Press.
- Kozulin, A. (2003). Psychological tools and mediated learning. In A. Kozulin, B. Gindis, V.
  S. Ageyev, & S. M. Miller (Eds.), *Vygotsky's educational theory in cultural context* (pp. 15-39). Cambridge University Press.
- Kozulin, A. (2018). Mediation and internalization: Conceptual analysis and practical applications. In In J. P. Lantolf, M.E. Poehner, & M. Swain (Eds.), *The Routledge handbook of sociocultural theory and second language development* (pp. 23-41). Routledge.
- Kozulin, A., Gindis, B., Ageyev, V. S., & S. M. Miller. (Eds.). (2003). *Vygotsky's* educational theory in cultural context (pp. 15-39). Cambridge University Press.

- Kramsch, C. (2006). From communicative competence to symbolic competence. *The Modern Language Journal*, 90(2), 249-252.
- Kress, G. (2000). Multimodality: Challenges to thinking about language. *TESOL Quarterly*, 34(2), 337–340. https://doi.org/10.2307/3587959
- Kress, G. (2003). Literacy in the new media age. Routledge.
- Kress, G. (2010) *Multimodality A social semiotic approach to contemporary communication*. Routledge.
- Kress, G. (2010). Multimodality: A social semiotic approach to communication. Routledge.
- Kress, G., & van Leeuwen, T. (1996/2006). *Reading images: The grammar of visual design.* Routledge.
- Kress, G., & van Leeuwen, T. (2001). *Multimodal Discourse: The Modes and Media of Contemporary Communication*. Oxford University Press.
- Kress, J., Jewitt, C., Ogborn, J., & Tsatsarelis, C. (2001). *Multimodal teaching and learning: The rhetorics of the science classroom.* Continuum.
- Lantolf, J. (2011). The sociocultural approach to second language acquisition: Sociocultural theory, second language acquisition, and artificial L2 development. In D. Atkinson (Ed.), *Alternative approaches to second language acquisition* (pp. 24–47). Taylor and Francis.
- Lantolf, J. P. (2000). *Sociocultural theory and second language learning*. Oxford University Press.
- Lantolf, J. P., & Appel, G. (Eds.). (1994). *Vygotskian approaches to second language research*. Norwood, NJ: Ablex.
- Lantolf, J. P., & Thorne, S. L. (2006). Sociocultural theory and second language learning. In
  B. van Patten & J. Williams (Eds.), *Theories in second language acquisition* (pp. 197–220). Routledge.
- Lantolf, J.P. (2000). *Sociocultural theory and second language learning*. Oxford: Oxford University Press.
- Larsen-Freeman, D. (2001). Grammar. In R. Carter, & D. Nunan (Eds.), *The Cambridge guide to teaching English to speakers of other languages* (pp. 34-41). Cambridge University Press.
- LCT Centre for Knowledge Building. (2018, August 1). *Interdisciplinary student projects how LCT can help* [Video]. YouTube. https://www.youtube.com/watch?v=9rYR5z9cT5w&t=610s

LCT Centre for Knowledge Building. (2018, August 1). *Interdisciplinary student projects – how LCT can help* [Video file]. YoutTube https://www.youtube.com/watch?v=9rYR5z9cT5w&t=610s

Lemke, J. (2002). Travels in hypermodality. Visual Communication, 1(3), 299-325.

- Lemke, J. L. (1998). Resources for attitudinal meaning: Evaluative orientations in text semantics. *Functions of language*, *5*(1), 33-56.
- Lemke, J. L. (2000). Multiplying meaning: Visual and verbal semiotics in scientific text. In J.
   R. Martin and R. Veel (Eds.), Reading science: Critical and functional perspectives on discourses of science, (pp. 87–113). Routledge.
- Lemon, N., & Garvis, S. (2014). Perceptions of pre-service teachers' value of art museums and galleries. *Journal of Museum Education*, *39*(1), 28-41.
- Leung, C. (2005). *Convivial communication: Recontextualizing communicative competence*. In Wei, L. (Ed.), *The Routledge applied linguistics reader*. New York: Routledge.
- Lewin, K. (1951). *Field theory in social science: Selected theoretical papers*. New York, NY: Harper & Row.
- Lichtenstein, R. (1963). *Whaam!* [Painting]. Tate, London, UK. https://www.tate.org.uk/art/artworks/lichtenstein-whaam-t00897
- Lilliedahl, J. (2018). Building knowledge through arts integration. *Pedagogies: An International Journal*, *13*(2), 133-145.
- Lin, A. (2012). Multilingual and multimodal resources in genre based pedagogical approaches to L2 English content classroom. In C. Leung & B. V. Street (Eds.), *English: A changing medium for education* (pp. 79–103). Multilingual Matters.
- Lincoln, Y. S., & Guba, E. G. (1985). Naturalistic inquiry. Sage.
- Liu, Y., & O'Halloran, K.L. (2009). Intersemiotic texture: Analyzing cohesive devices between language and images. *Social Semiotics*, *19*(4), 367-388.
- Long, M. (2016). In defense of tasks and TBLT: Nonissues and real issues. *Annual Review of Applied Linguistics*, 36, 5-33.
- Long, M. H. (2014). Second language acquisition and task-based language teaching. Wiley Blackwell.
- Love, K. (2008). Literacy across the school subjects: A multimodal approach. In L.
   Unsworth, (Ed.). *Multimodal semiotics: Functional analysis in contexts of education*, (pp. 173-186). Bloomsbury Publishing.
- Lugossy, R. (2012). Constructing meaning in interaction through picture books. *CEPS Journal*, 2(3), 97-117.

Macfarlane, R. (2016). Landmarks. Penguin.

- Machin, D. (2007). Introduction to multimodal analysis. Bloomsbury.
- Macken-Horarik, M. (1996). *Construing the invisible: Specialized literacy practices in junior secondary English* [Unpublished doctoral dissertation]. The University of Sydney.
- Macken-Horarik, M. (2003). Appraisal and the special instructiveness of narrative. *Text*, 23(2), 285-312.
- Macken-Horarik, M. (2011). Building a knowledge structure for English: Reflections on the challenges of coherence, cumulative learning, portability and face validity. *Australian Journal of Education*, *55*(3), 197-213.
- Macken-Horarik, M. (2014). Making productive use of four models of school English: A case study revisited. *English in Australia*, 49(3), 7
- Mackey, A., & Gass, S. M. (2005). *Second language research: Methodology and design*. Lawrence Erlbaum Associates.
- Macnaught, L. (2019). Multimodal metalanguage. In de Silva Joyce, H., & Feez, S. (Eds.), Multimodality across classrooms: Learning about and through different modalities, (pp. 144-159). Routledge.
- Macnaught, L. (2021). Demystifying reflective writing in teacher education with semantic gravity. In C. Winberg, S. McKenna, & K. Wilmot (Eds.), *Building knowledge in higher education: Enhancing teaching and learning with Legitimation Code Theory* (pp. 19-36). Routledge.
- Macnaught, L., Maton, K., Martin, J. R., & Matruglio, E. (2013). Jointly constructing semantic waves: Implications for teacher training. *Linguistics and Education*, 24(1), 50–63. https://doi.org/10.1016/j.linged.2012.11.008
- Mariani, L. (1997). Teacher support and teacher challenge in promoting learner autonomy. *Perspectives, a Journal of TESOL Italy, 23*(2), 28-36.
- Martin, J. L. (2016) Musicality and musicianship: Specialisation in jazz studies. In Maton K., Hood, S. & Shay, S. (Eds.), *Knowledge-building: Educational studies in Legitimation Code Theory* (pp. 193-213). Routledge.
- Martin, J. R. (1992). *English text: System and structure*. John Benjamins Publishing Company.
- Martin, J. R. (1999). Mentoring semogenesis: "Genre-based" literacy pedagogy. In F. Christie (Ed.), *Pedagogy and the shaping of consciousness: Linguistic and social processes* (pp. 123–155). Cassell.

- Martin, J. R. (2003). Making history: Grammar for interpretation. In J. R. Martin & R.
  Wodak (Eds.), *Re/reading the past: Critical and functional perspectives on discourses* of history (pp. 19-57). Benjamins.
- Martin, J. R. (2013). Embedded literacy: Knowledge as meaning. *Linguistics and Education*, 24(1), 23–37.
- Martin, J. R. (2014). Evolving systemic functional linguistics: beyond the clause. *Functional Linguistics*, *1*(1), 1-24.
- Martin, J. R., & Matruglio, E. (2013). Revisiting mode: Context in/dependency in Ancient History classroom discourse. In H. Guowen, Y. Zhu, Z. Delu & Y. Xinzhang (Eds.), *Studies in Functional Linguistics and Discourse Analysis* (pp. 72-95). Higher Education Press.
- Martin, J. R., & Rose, D. (2008). Genre relations: Mapping culture. Equinox.
- Martin, J. R., & Wodak, R. (2003). *Re/reading the past: Critical and functional perspectives* on discourses of history. Benjamins.
- Martin, J. R., & Zappavigna, M. (2019). Embodied meaning: A systemic functional perspective on paralanguage. *Functional Linguist*, 6(1). https://doi.org/10.1186/s40554-018-0065-9
- Martin, J. R., Maton, K. & Doran, Y. J. (2020) Academic discourse: An inter-disciplinary dialogue. In J. R. Martin, K Maton, & Y. J. Doran, (Eds.), *Accessing academic discourse: Systemic functional linguistics and Legitimation Code Theory*. (pp. 1-31). Routledge.
- Martinec, R. (2000). Rhythm in multimodal texts. Leonardo, 33(4), 289-297.
- Martinec, R. (2001). Interpersonal resources in action. Semiotica, 135-1/4, 117-145.
- Martinec, R., & Salway, A. (2005). A system for image–text relations in new (and old) media. Visual Communication, 4(3), 337–371. https://doi.org/10.1177/1470357205055928
- Martinello M.L. &. Gonzalez M.G. (1987). The university gallery as a field setting for teacher education. *The Journal of Museum Education 12* (3), 16-19.
- Massey, D. (2005). For space. Sage Publications.
- Maton, K. & Chen, R. T-H. (2016). LCT in qualitative research: Creating a translation device for studying constructivist pedagogy. In K. Maton, S. Hood, & S. Shay, (Eds.), *Knowledge-building: Educational studies in Legitimation Code Theory* (pp. 27-48). Routledge.

- Maton, K. & Moore, R. (Eds.), (2010). Social realism, knowledge and the sociology of education: Coalitions of the mind. Continuum.
- Maton, K. (2000). Recovering pedagogic discourse: A Bernsteinian approach to the sociology of educational knowledge. *Linguistics and Education*, *11*(1), 79-98.
- Maton, K. (2007). Knowledge-knower structures in intellectual and educational fields. In F. Christie & J.R. Martin (Eds.), *Language, knowledge and pedagogy: Functional linguistic and sociological perspectives* (pp. 87–108). Bloomsbury Publishing.
- Maton, K. (2010) Canons and progress in the arts and humanities: Knowers and gazes. In K.
   Maton & R. Moore, (Eds.), *Social Realism, Knowledge and the Sociology of Education: Coalitions of the mind* (pp. 154–78). Continuum.
- Maton, K. (2013). Making semantic waves: A key to cumulative knowledge-building. *Linguistics and Education* 24(1), 8-22.
- Maton, K. (2014). *Knowledge and knowers: Towards a realist sociology of education*. Routledge.
- Maton, K. (2016). Legitimation Code Theory: Building knowledge about knowledgebuilding. In K. Maton, S. Hood & S. Shay (Eds.), *Knowledge-building: Educational studies in Legitimation Code Theory* (pp. 1-23). Routledge.
- Maton, K. (2020). Semantic waves: Context, complexity and academic discourse. In J. R. Martin, K Maton, & Y. J. Doran, (Eds.), *Accessing academic discourse: Systemic functional linguistics and Legitimation Code Theory*. (pp. 59-86). Routledge.
- Maton, K. A., & Howard, S. K. (2016). LCT in mixed-methods research: Evolving an instrument for quantitative data. In K. Maton, S. Hood & S. Shay (Eds.), *Knowledgebuilding: Educational studies in Legitimation Code Theory* (pp. 49-71). Routledge.
- Matruglio, E., Maton, K. & Martin, J.R. (2013). Time travel: The role of temporality in enabling semantic waves in secondary school teaching. *Linguistics and Education*, 24(1), 38–49.
- Matthiessen, C. M. (2006). Educating for advanced foreign language capacities: Exploring the meaning-making resources of languages systemic-functionally. In H. Byrnes (Ed.), Advanced instructed language learning: The complementary contribution of Halliday and Vygotsky (pp. 31–57). Continuum.
- Maxwell, J. A. (1992). Understanding and validity in qualitative research. *Harvard Educational Review*, 62(3), 279-300.

Maxwell, J. A. (2005). Qualitative research design: An interactive approach (2nd ed.). Sage.

- McCabe, A., Gledhill, C., & Liu, X. (2015). Systemic Functional Linguistics and English Language Teaching. *TESOL International Journal*, *10*(1), 1-10.
- McCloud, S. (1993). Understanding comic books: The invisible art. Harper-Collins Publishers.
- McManus, P. (2000). Written communications for museums and heritage sites. In P. McManus (Ed.), Archaeological displays and the public: museology and interpretations (2nd ed., pp. 97-168). Archtype Publications.
- McManus, P. (2011). Invoking the muse: the purposes and processes of communicative action in museums. In J. Fritsch (Ed.), *Museum gallery interpretation and material culture*, (pp. 26-34). Routledge.
- McManus, P. M. (1989). 'Oh yes, they do: how museum visitors read labels and interact with exhibit texts'. *Curator*, *32*(3), 174–89.
- Meidell-Sigsgaard, A-V. (2021). Making waves in teacher education: scaffolding students' disciplinary understandings by 'doing' things. In C. Winberg, S. McKenna, & K. Wilmot (Eds.), *Building knowledge in higher education: Enhancing teaching and learning with Legitimation Code Theory* (pp. 37-54). Routledge.
- Mercer, N. (1994). Neo-Vygotskian theory and classroom education. In B. Stierer, & J. Maybin, (Eds.), *Language, literacy, and learning in educational practice: A reader* (pp. 92-110). Multilingual matters.

Mercer, N. (1995). The guided construction of knowledge. Multilingual Matters.

Mercer, N. (1995). *The guided construction of knowledge: Talk amongst teachers and learners*. Multilingual matters.

Mercer, N. (2000). Words and minds: how we use language to work together. Routledge.

Millais, J. E. M. (1851). *Mariana* [Painting]. Tate, London, UK. <u>https://www.tate.org.uk/art/artworks/millais-mariana-t07553</u>

- Mills, K., & Unsworth, L. (2016). The literacy curriculum: a critical review. In D. Wyse, J. Pandya, & L. Hayward (Eds.), *The SAGE handbook of curriculum, pedagogy and assessment* (pp. 621-637). SAGE Publications.
- Ministry of Education. (2006). 15/2006. (IV. 3.) OM rendelet az alap- és mesterképzési szakok képzési és kimeneti követelményeiről. <u>https://docplayer.hu/6763501-15-2006-</u> <u>iv-3-om-rendelet-az-alap-es-mesterkepzesi-szakok-kepzesi-es-kimeneti-</u> kovetelmenyeirol.html

Mitchell, W.J.T. (1995). Picture theory. University of Chicago Press.

- MODE. (2012-present). *Glossary of multimodal terms*. https://multimodalityglossary.wordpress.com/
- Molle, D., & Prior, P. (2008). Multimodal genre systems in EAP writing pedagogy: Reflecting on a needs analysis. TESOL Quarterly, 42, 541-566. https://doi.org/10.1002/j.1545-7249.2008.tb00148.x
- Mourão, S. (2016). Picturebooks in the primary EFL classroom: Authentic literature for an authentic response. *Children's Literature in English Language Education Journal*, 4(1), 25-43.
- Mouton, M., & Archer, E. (2019). Legitimation code theory to facilitate transition from high school to first-year biology. Journal of Biological Education, 53(1), 2-20.
- Mutta M., Peltonen P., Nyikos, J., Lefebvre A., Hackl. V., & Varhegyi, V. (2018). Language and literacy learning through art. <u>http://www.lali-project.eu/#1en</u>
- Nascimento, R. G. D. (2012). Research genres and multiliteracies: Channelling the audience's gaze in powerpoint presentations. [Unpublished doctoral dissertation]. Universidade Federal de Santa Catarina.
- New London Group. (1996). A pedagogy of multiliteracies: Designing social futures. *Harvard Educational Review*, 66, 60–92.
- Newby, D. (2000). Syllabus and curriculum design. In M. Byram (Ed.), *Routledge encyclopedia of language teaching and learning* (pp. 590-594). Routledge.
- Ngo, T. (2019). Teaching multimodal literacy: A focus on the comprehension and representation of gesture in oral interactions. In de Silva Joyce, H., & Feez, S. (Eds.), Multimodality across classrooms: Learning about and through different modalities, (pp. 115-127). Routledge.
- Nikolajeva, M., & Scott, C. (2001). How picture books work. Garland.
- Nodelman, P. (1988). Words about pictures: The narrative art of children's picture books. University of Georgia Press.
- Nørgaard, N. (2009). The semiotics of typography in literary texts. A multimodal approach. *Orbis litterarum*, 64(2), 141-160.
- Nørgaard, N. (Ed.). (n.d.). Key terms in multimodality: Definitions, issues, discussions, www.sdu.dk/multimodalkeyterms
- Norman, D. A. (1988). The psychology of everyday things. Basic Books.
- Norris, S. (2004). *Analyzing multimodal interaction: A methodological framework*. Routledge.
- Northcott, R. (2015). Little red riding hood. (C. Flores, Illus.). Helbling Languages.

Nunan, D. (2004). Task-based language teaching. Cambridge: Cambridge University Press.

- Nunan, D., & Bailey, K. M. (2009). *Exploring second language classroom research: A comprehensive guide*. Cengage.
- O'Halloran, K. L. (Ed.). (2004). *Multimodal discourse analysis: Systemic functional perspectives*. Continuum.
- O'Halloran, K. L., Tan, S., & E, M. K. L. (2017). Multimodal analysis for critical thinking. *Learning, Media and Technology, 42*(2), 147–170. https://doi.org/10.1080/17439884.2016.1101003
- OECD. (2018). Preparing our youth for an inclusive and sustainable world. The OECD global competence framework. OECD Publishing.
- OECD. (2019). PISA 2018 assessment and analytical framework. OECD Publishing. https://doi.org/10.1787/b25efab8-en.
- O'Halloran, K. L. (2008). Systemic functional-multimodal discourse analysis (SF-MDA): Constructing ideational meaning using language and visual imagery. *Visual communication*, 7(4), 443-475.
- Oktatási Hivatal [Educational Authority]. (2017). Központi írásbeli feladatsorok. [Exam papers of the secondary school leaving exams]. https://www.oktatas.hu/kozneveles/erettsegi/feladatsorok
- Ortega, L. (2011). SLA after the social turn: Where cognitivism and its alternatives stand. In
  D. Atkinson (Ed.), *Alternative approaches to second language acquisition* (pp. 167-180). Routledge.
- Ortega. L. (2009). Understanding second language acquisition. Holder Education.
- O'Toole, M. (1994). The language of displayed art. Routledge.
- O'Toole, M. (1995). A systemic-functional semiotics of art. *Advances in Discourse Processes*, 50, 159-182.
- Ovid. & Raeburn, D. A. (2004). Metamorphoses: A new verse translation. Penguin.
- Oxford English Dictionary. (n.d). Literacy. In *Lexico.com dictionary*. Retrieved January 30, 2020, from https://www.lexico.com/definition/literacy

Page, R. (Ed.). (2010). New perspectives on narrative and multimodality. Routledge.

- Painter, C. (1999). Preparing for school: Developing a semantic style for educational knowledge. In F. Christie (Ed.), Pedagogy and the shaping of consciousness: Linguistic and social processes (pp. 66–87). Cassell.
- Painter, C., Martin, J. R., & Unsworth, L. (2012). *Reading visual narratives: Image analysis of children's picture books*. Equinox.

Paltridge, B. (2014). Genre and second-language academic writing. *Language Teaching*, 47(3), 303-318.

Panofsky, E. (1970). Meaning in the visual arts. Penguin.

Piaget, J. (1926/1955). *The language and thought of the children*. Turbner and Co., Ltd. Pissarro *Apple Picking at Eragny-sur-Epte* 

- Popova. M. (n.d.). Grim Colberty tales: Maurice Sendak's last on-camera appearance. *The Marginalian*. <u>https://www.themarginalian.org/2012/05/09/grim-colberty-tales-</u> <u>maurice-sendak/</u>
- Poulsen, S. V. (2015, Nov 16). Key terms in multimodality: Definitions, Issues, Discussions: Entries on: multimodality, multimodal meaning, multimodal meaning-making, multimodal articulation. https://multimodalkeyterms.wordpress.com/

Prensky, M. (2001). Digital natives, digital immigrants. On the Horizon, 9(5), 1–6.

- Prior, P. (2013). Multimodality and ESP Research. In B. Paltridge & S. Starfield (Eds.), *The Handbook of English for Specific Purposes* (pp. 519-534). John Wiley & Sons, Inc.
- Pun, B. (2008). Metafunctional analyses of sound in film communication. In L. Unsworth,
  (Ed.). *Multimodal semiotics: Functional analysis in contexts of education*, (pp. 105-121). Bloomsbury Publishing.

Purple, D. (2005). Rapture of the deep. Edel Records.

- Purple, D. (2005). Rapture of the deep. Edel Records.
- Ravelli, L. (1996). Making language accessible: successful text writing for museum visitors. *Linguistics and Education*, 8, 367-87.
- Ravelli, L. (2006). Museum texts: Communication frameworks. Routledge.
- Ravelli, L. J. (2008). Analysing space: Adapting and extending multimodal frameworks. In L. Unsworth, (Ed.). *Multimodal semiotics: Functional analysis in contexts of education*, (pp. 17-33). Bloomsbury Publishing.
- Reinders, H., & Pegrum, M. (2017). Supporting language learning on the move: An evaluative framework for mobile language learning resources. In B. Tomlinson (Ed.), *Second language acquisition research and materials development for language learning* (pp. 116-141). Routledge.
- Ritchhart, R. (2007). Cultivating a culture of thinking in museums. *Journal of Museum Education*, *32*(2), 137-154.
- Rogers, E. (2003). Diffusion of innovations. Free Press.

- Rose, D. (2020). Building a pedagogic metalanguage I: Curriculum genres. In J. R. Martin, K Maton, & Y. J. Doran, (Eds.), Accessing academic discourse: Systemic functional linguistics and Legitimation Code Theory. (pp. 236-267). Routledge.
- Rose, D., & Martin, J. R. (2012). *Learning to write, reading to learn: Genre, knowledge and pedagogy in the Sydney school.* Equinox.
- Rothery, J. (1989) Learning about language. In Hasan, R. & Martin, J.R. (Eds.), *Language development: learning language, learning culture* (pp. 199–256). Ablex.
- Rothery, J. (1994). *Exploring literacy in school English (Write it Right resources for literacy and learning)*. Metropolitan East Disadvantaged Schools Program.
- Rothery, J. (1996). Making changes: Developing an educational linguistics. In R. Hasan & G.Williams (Eds.), *Literacy in society* (pp. 86–123). Longman.
- Rothery, J., & Stenglin, M. (1994a). *Exploring literacy in school English* (Write it Right resources for literacy and learning). Metropolitan East Disadvantaged Schools Program.
- Rothery, J., & Stenglin, M. (1994b). Exploring narrative in video: A unit of work for junior secondary English (Write it Right resources of literacy and learning). Metropolitan East Disadvantaged Schools Program.
- Rothery, J., & Stenglin, M. (1994c). Spine-chilling stories: A unit of work for junior secondary English (Write it Right resources of literacy and learning). Metropolitan East Disadvantaged Schools Program.
- Rothery, J., & Stenglin, M. (1997). Entertaining and instructing: Exploring experience through story. In F. Christie & J. R. Martin (Eds.), *Genre and institutions: Social* processes in the workplace and school (pp. 231-263). Cassell.
- Rovelli, C. (2017). The order of time. Penguin Books.
- Royce, T. (2002). Multimodality in the TESOL classroom: Exploring visual-verbal synergy. *Tesol Quarterly*, *36*(2), 191–205. https://doi.org/10.2307/3588330
- Royce, T. (2002). Multimodality in the TESOL classroom: Exploring visual-verbal synergy. *TESOL Quarterly*, *36*(2), 191–205.
- Royce, T. (2007). Intersemiotic complementarity: A Framework for multimodal discourse analysis. In T. Royce, & W. Bowcher. (Eds.), *New directions in the analysis of multimodal discourse* (pp. 63-110). Routledge.
- Royce, T. (2014). Multimodal communicative competence in second language contexts. In Royce, T. & Bowcher, W. (Eds.), *New directions in the analysis of multimodal discourse* (pp. 361-390). Lawrence Erlbaum & Assoc.

- Royce, T., & Bowcher, W. (Eds.). (2006). *New directions in the analysis of multimodal discourse*. Routledge.
- Royce. T. (1998). Synergy on the page: Exploring intersemiotic complementarity in pagebased multimodal text. JASFL Occasional Papers1(1), 25-49.
- Sake, R. E. (1988). Case study methods in educational research: Seeking sweet Water. In R.M. Jaeger (Ed.), Complementary methods for research in education (pp. 253-300).American Educational Research Association.
- Saldana, J. (2009). The coding manual for qualitative researchers. Sage.
- Sam Weber (n.d.), Little red riding hood [Digital illustration]. https://sampaints.com/
- Saussure, F. de. (1974). Course in general linguistics. Peter Owen
- Schleppegrell, M. J. (2004). *The language of schooling: A functional linguistics perspective*. Routledge.
- Schwarcz, J. (1982) *Ways of the illustrator: Visual communication in children's literature.* American Library Association.
- Scollon, R., & Scollon, S. W. (2003). Discourses in place: Language in the material world. Routledge.
- Seglem, R., & Witte, S.D. (2009). You gotta see it to believe it: Teaching visual literacy in the English classroom. *Journal of Adolescent & Adult Literacy*, *53*, 216-226.
- Séllei, N. (2017). Az adaptáció mint újrakódolás: A francia hadnagy szeretője könyvben és filmvásznon. Debreceni Szemle, 25(2), 207-222.
- Sendak, M. (1963). Where the wild things are. (M. Sendak, Illus.). Harper & Row.
- Serafini, F. (2010). Reading multimodal texts: perceptual, structural and ideological perspectives. *Children's Literature in Education 41*, 85–104.
- Serafini, F. (2011). Expanding perspectives for comprehending visual images in multimodal texts. *Journal of Adolescent & Adult Literacy, 54*, 342-350.
- Serafini, F. (2012). Expanding the four resources model: Reading visual and multi-modal texts. *Pedagogies*, *7*, 150-164.
- Sfard, A. (1998). On two metaphors of learning and the dangers of choosing just one. *Educational Researcher*, 27, 4-13.
- SG Plotter Heroku App (n.d.) http://sg-plotter.herokuapp.com/form
- Shay, S. & Steyn, D. (2016) Enabling knowledge progression in vocational curricula: Design as a case study. In K. Maton, S. Hood, & S. Shay (Eds.), *Knowledge-building: Educational studies in Legitimation Code Theory* (pp. 138–157). Routledge.

Shoemaker, M.K. (1998). "Art is a wonderful place to be": ESL students as Mmuseum learners. *Art Education*, *51*(2), 40-45.

Shuh, J.H. (1982). Teaching yourself to teach with objects. *Journal of Education*, 7(4), 8-15. Silverman, D. (2016). *Qualitative research*. Sage.

Smarthistory. (2017, September 18). How to do visual (formal) analysis in art history [Video]. YouTube. https://www.youtube.com/watch?v=sM2MOyonDsY

Stake, R. E. (2010). Qualitative research: Studying how things work. The Guilford Press.

- Stenglin, M. (2008). Interpersonal meaning in 3D space: How a bonding icon gets its 'charge'. In L. Unsworth, (Ed.), *Multimodal semiotics: Functional analysis in contexts of education*, (pp. 50-66). Bloomsbury Publishing.
- Stenglin, M. K. (2004). Packaging curiosities: Towards a grammar of three-dimensional space. [Unpublished doctoral dissertation]. University of Sydney.
- Stone D. (1996). Preservice art education and learning in art museum. *Journal of Aesthetic Education*, 30(3), 83-96.
- Swain, M. (2006). Languaging, agency and collaboration in advanced second language proficiency. In H. Byrnes (Ed.), Advanced language learning: The contribution of Halliday and Vygotsky (pp. 95-108). Continuum.
- Swain, M., & Lapkin, S. (1998). Interaction and second language learning: Two adolescent French immersion students working together. *The Modern Language Journal*, 82, 320-337.
- Swales, J. (1990). *Genre analysis: English in academic and research settings*. Cambridge University Press.
- Swales, J. M. (2000). Languages for specific purposes. Annual Review of Applied Linguistics, 20, 59-76.
- Szenes, E. (2017). The linguistic construction of business reasoning: Towards a languagebased model of decision-making in undergraduate business. [Unpublished doctoral dissertation]. The University of Sydney.
- Szenes, E., Tilakaratna, N. & Maton, K. (2015). The knowledge practices of critical thinking. In M. Davies, & R. Barnett. (Eds.), *The Palgrave handbook of critical thinking in higher education* (pp. 573–591). Palgrave Macmillan.
- Tales of Ata Ata Kando's portraits at Deak 17 gallery [Exhibition] (2018). Deák 17 Youth Art Gallery, Budapest, Hungary. https://www.deak17galeria.hu/en/exhibitions/talesof-ata-ata-kandos-portraits-at-deak17-gallery

- The New London Group (1996). A pedagogy of multiliteracies: Designing social futures. *Harvard Educational Review*, 66(1), 60–92. https://doi.org/10.17763/haer.66.1.17370n67v22j160u
- Thibault, P. (2000) The multimodal transcription of a television advertisement: Theory and practice. In A.P. Baldry (Ed.), *Multimodality and multimediality in the distance learning age* (pp. 31-85). Palladino Editore.
- Tomlinson, B. (Ed.) (2008). English language teaching materials. Continuum.
- Trevarthen, C. (1974). The psychobiology of speech development. In E.H. Lenneberg (Ed.), Language and brain: Developmental aspects. Neurosciences Research Program Bulletin, 12, 570-585
- Tribble, C., & Wingate, U. (2013). From text to corpus–A genre-based approach to academic literacy instruction. *System*, *41*(2), 307-321.
- UNESCO. (2005). Aspects of literacy assessment: Topics and issues from the UNESCO Expert Meeting 10-12 June 2003. UNESCO.
- UNESCO. (2017). *Reading the past, writing the future: fifty years of promoting literacy.* UNESCO. https://unesdoc.unesco.org/ark:/48223/pf0000247563_eng
- Unsworth, L. (2001). Teaching multiliteracies across the curriculum. Open University Press.
- Unsworth, L. (2006). Multiliteracies and a metalanguage of image/text relations: Implications for teaching English as a first or additional language in the 21st century. *TESOL in Context*, 147-162.
- Unsworth, L. (2013). Point of view in picture books and animated film adaptations:
  Informing critical multimodal comprehension and composition pedagogy. In E.
  Djonov & S. Zhao, (Eds.), *Critical multimodal studies of popular discourse* (pp. 214-228). Routledge.
- Unsworth, L. (2014). Interfacing visual and verbal narrative art in paper and digital media: Recontextualising literature and literacies. In G. Barton G. (Eds.), *Literacy in the Arts*, (pp. 55-76). Springer. <u>https://doi.org/10.1007/978-3-319-04846-8_4</u>
- Unsworth, L. (Ed). (2008). *Multimodal semiotics*. *Functional analysis in contexts of education*. Continuum.
- Unsworth, L., & Chan, E. (2009). Bridging multimodal literacies and national assessment programs in literacy. *Australian Journal of Language and Literacy, The*, *32*(3), 245-257.

- Unsworth, L., Cope, J., & Nicholls, L. (2019). Multimodal literacy and large-scale literacy tests: Curriculum relevance and responsibility. *Australian Journal of Language and Literacy*, *42*(2), 128-139.
- Unsworth, L., Thomas, A., & Bush, R. (2004). The role of images and image-text relations in group 'basic skills tests' of literacy for children in the primary school years. *Australian Journal of Language and Literacy*, 27(1), 46-65.
- Urso Spina, S. (2006). Worlds together ... words apart: An assessment of the effectiveness of arts-based curriculum for second language learners. *Journal of Latinos and Education*, *5*, 122-99.
- van Leeuwen, T. & Kress, G. (1996). *Reading images: The grammar of visual Design*. London: Routledge.
- van Leeuwen, T. (1999). Speech, music, sound. London: Macmillan.
- van Leeuwen, T. (2004). Introducing social semiotics. Routledge.
- van Leeuwen, T. (2004). Ten reasons why linguists should pay attention to visual communication. In P. LeVine, & R. Scollon, (Eds.), *Discourse and technology: Multimodal discourse analysis*, (pp. 7-19). Georgetown University Press.
- van Leeuwen, T. (2005). Typographic meaning. *Visual Communication*, *4*(2), 137–143. https://doi.org/10.1177/1470357205053749
- van Leeuwen, T. (2015). Multimodal meaning potential. In Nørgaard, N. (Ed.), Key terms in multimodality: definitions, issues, discussions. https://multimodalkeyterms.wordpress.com/
- van Leeuwen, T. (2015). Multimodality in education: Some directions and Some questions. *TESOL Quarterly*, *49*(3), 582-589.
- van Leeuwen, T. (2017). Multimodal literacy [online]. Metaphor, 4, 17-23.
- van Leeuwen, T. (2017). Multimodal literacy. Viden om Literacy, 21, 4-11.
- van Lier, L. (2005). Case study. In E. Hinkel (Ed.), Handbook of research in second language teaching and learning (pp. 195-208). Routledge.
- Vasudevan, L., Schultz, K.G., & Bateman, J. (2010). Rethinking composing in a digital age: Authoring literate identities through multimodal storytelling. *Written Communication*, 27, 442 - 468.
- Veel, R. & Coffin, C. (1996). Learning to think like an historian: The language of secondary school history. In R. Hasan & G. Williams (Eds.), *Literacy in Society* (pp. 191–231). Longman.

- Ventola, E., Charles, C., & Kaltenbacher, M. (Eds.), (2004). Perspectives on multimodality (Vol. 6). John Benjamins Publishing.
- Vygotsky, L. (1962). *Thought and language*. (E. Hanfmann & G. Vakar, Eds. and Trans.). The MIT Press.
- Vygotsky, L. (1978). Mind in society. Harvard University Press.
- Vygotsky, L. (1986). Thought and language. MIT Press.
- Vygotsky, L.S. (1981). The genesis of higher mental functions. In J.V. Wertsch (Ed.), *The concept of activity in Soviet psychology*. Sharpe.
- Walsh, M. (2006). The "textual shift": Examining the reading process with visual and multimodal texts. *Australian Journal of Language and Literacy*, 29(1), 24–37.
- Walsh, M. (2009). Pedagogic potentials of multimodal literacy. In L. Hin, & R. Subramaniam (Eds.), Handbook of research on new media literacy at the K-12 Level: Issues and challenges (pp. 32.47). Information Science Reference
- Walsh, M. (2010). Multimodal literacy: What does it mean for classroom practice? *Australian Journal of Language and Literacy*, *33*, 211-239.
- Ware, C. (2014, December 17). Chris Ware on Here by Richard McGuire a game-changing graphic novel. *The Guardian*. https://www.theguardian.com/books/2014/dec/17/chrisware-here-richard-mcguire-review-graphic-novel
- Weekes, T. (2018). Writing, talking and drawing about music: Exploring modal affordances in the multimodal music classroom. In de Silva Joyce, H., & Feez, S. (Eds.), *Multimodality across classrooms: Learning about and through different modalities,* (pp. 103-114). Routledge.
- Wells, G. (1994). The complementary contributions of Halliday and Vygotsky to a "language-based theory of learning." *Linguistics and Education*, *6*, 41-90.
- Wells, G. (1999). Dialogic inquiry: Towards a sociocultural practice and theory of education. Cambridge University Press.
- Wells, G. (2002). Learning and teaching for understanding: The key role of collaborative knowledge building. In J. Brophy (Ed.), *Social constructivist teaching: Affordances* and constraints (pp. 1–41). Elsevier/JAI.
- Wells, G. (2007). Semiotic mediation, dialogue and the construction of knowledge. *Human Development*, 50(5), 244–247. https://doi.org/10.1159/000106414
- Wells, G., & Arauz, R. M. (2006). Dialogue in the classroom. *The Journal of the Learning Sciences*, 15(3), 379-428.

- Wertsch, J. (2007). Mediation. In H. Daniels, M. Cole, & J. Wertsch (Eds.), *The Cambridge Companion to Vygotsky* (pp. 178-192). Cambridge: Cambridge University Press.
- Whorf, B. L. (Ed.) (1956). Language, Thought, and Reality: Selected Writings of Benjamin Lee Whorf. Boston,
- Widdowson, H. G. (1990). Aspects of language teaching. Oxford University Press.
- Widdowson, H.G. (1983). Learning purpose and language use. Oxford University Press.
- Wignell, P. (1994). Genre across the curriculum. *Linguistics and Education*, 6(4), 355-372.
- Williams, G. (1999). The pedagogic device and the production of pedagogic discourse: A case example in early literacy education. In F. Christie (Ed.), *Pedagogy and the shaping of consciousness*: Linguistic and social processes (pp. 88–122). Cassell Academic.
- Williams, G. (2017). Language socialization: A systemic functional perspective. In P. A. Duff, & S. May (Eds.), *Language socialization* (pp. 33-48). Springer.
- Winterson, J. (1995). Art objects essays on ecstasy and effrontery. Vintage Books.
- Wolff, K., & Luckett, K. (2013). Integrating multidiscipinary engineering knowledge. *Teaching in Higher Education*, 18(1), 78–92.
- Wolk, D. (2012, October 18). Inside the box. *The New York Times*. https://www.nytimes.com/2012/10/21/books/review/building-stories-by-chrisware.html
- Wood, D., Bruner, J., & Ross, G. (1976). The role of tutoring in problem solving. *Journal of Child Psychology and Psychiatry*, 17, 89-100.
- Yasuda, S. (2015) Exploring changes in FL writers' meaning-making choices in summary writing: A systemic functional approach. *Journal of Second Language Writing*, 27, 105-121.
- Yasuda, S. (2017). Toward a framework for linking linguistic knowledge and writing expertise: Interplay between SFL-based genre pedagogy and task-based language teaching. *TESOL Quarterly*, 51(3), 576-606.
- Yenawine, P. (2013). Visual thinking strategies. Using art to deepen learning across school disciplines. Harvard University Press.
- Yin, R. (2003). Case study research: design and methods (3rd ed.). Sage Publications.
- Yu, L. & O'Halloran, K.L. (2009). Intersemiotic texture: analyzing cohesive devices between language and images. *Social Semiotics*, 19(4), 367-388.

Yuan, Y., Stephenson, P. & Hickman, R. (2015). Museums as alternative settings for initial teacher training: Implications of and beyond the 'Take One Picture' programme for primary art education. *Visual Art Research*, 41(1), 27-42.

Zoboli, G., & Concejo, J. (2015). C'era una volta una bambina. Topipittori.

## Appendices

## APPENDIX A: Consent to Participate in Research form

#### **Consent to Participate in Research**

Making Meaning with Visual Narratives Researcher: Nagy Nóra E-mail:nora.nagy@yahoo.com

#### **Background and Purpose of the Research**

You are kindly asked to participate in a research study on English majors' language, multimodal literacy and reasoning skills development. The purpose of this study is to find out more about (1) students' multimodal literacy development and (2) the affordances of the educational approach and materials applied during the seminar.

#### Procedures

In the study I will use information collected from your work in the semester and your feedback sheets. All of the information collected will be confidential: I will not use your name, but a pseudonym.

#### Your participation

Participating in this study is voluntary. Your decision to participate will in no way affect your grade. If you have any questions about the study, you can contact me at the above email address.

#### Student's consent

I have read and understand the information provided in this Informed Consent Form. I voluntarily agree to participate in this study.

Name of Participant

Signature

Researcher

Signature

□ I would like to receive information about the findings of this study to the following e-mail address:

I volunteer to participate in a follow-up interview

## APPENDIX B: Course 1 plan

## 1 Course description on School of English and American Studies website Making Meaning with Visual Narratives Autumn 2017

#### Description

Aim of course: The aim of the course is to provide theoretical knowledge as well as practice in multimodal discourse analysis with a focus on the role of visual narratives in social and educational discourse.

#### Content

Learning about multimodality and emphasis on the intermodal affordances in visual narratives. The basic concepts of image-text relations and visual grammar will be reviewed, and students will explore the meaning-making potential in various types of multimodal texts, such as posters, advertisements, paintings, magazine and book covers, magazines, newspapers, picture books and illustrated books. Through refining multimodal literacy skills and gaining knowledge about different semiotic modes, students will be better equipped to develop arguments and practise critical reasoning skills.

#### Requirements & assessment

Students will complete speaking and writing tasks all through the term. These tasks will include images and multimodal texts. Students will work with texts provided by the tutor as well as their own findings. At the end of the course students will present and analyze a visual narrative of their choice.

1. Presence at classes: No more than three absences are allowed. In the case of a longer absence (either due to illness or official leave), the tutor and the student will come to an agreement of how to solve the problem.

2. Assigned reading: Short tests on the assigned readings will be taken at each seminar. These test results make up the final seminar grade (10%). The total of the tests must reach 60% otherwise the course results in a failure. You will be granted, though, one chance to make up for the failure of these minor tests at the end of the term as agreed with your course instructor. There will be set texts as well as texts students can choose based on their final presentation interests.

3. Classroom work: Each student is expected to take part in classroom discussions, and do the classroom tasks.

4. Final project and presentation: Each student will present and analyse a visual narrative of their choice. This analysis will have to be handed in in writing.

5. End-term test

# 2 Course 1 plan with modifications indicated: 2017 autumn Making Meaning with Visual Narratives

LESSON	Торіс
1	Introduction to the course Types of visual narratives
2	Key concepts and terms Language as social semiotic Functions of language
3	Multimodality and multimodal reading
4	Visual grammar, visual language Home assignment: image research 1; summary of the story of Narcissus
5	Image-text relations, intermodality NEW ADDITION: In-class book discussions
6	NEW ADDITION: In-class book discussions <b>Home assignment:</b> Image-text picture research; Recount of reading experiences as a child
7	Paintings, museum exhibitions Home assignment: Recount of a memorable museum experience
8	MOVED: Graphic design: cover, double spread, layout, typography Newspapers and photojournalism
9	Sequential art: comic books and graphic novels
10	Picture books and illustrated books Adaptations and intertextuality Home assignment: Choose and read an article in a research field
11	Websites and social media Sequential art: comic books and graphic novels
12	Adaptations and intertextuality Social media

13	Final project discussions, evaluation NEW ADDITION: Deák 17 Gallery Alice's Adventures in Wonderland illustration exhibition visit <b>Home assignment:</b> Research plan and End-of-course questionnaire
----	-------------------------------------------------------------------------------------------------------------------------------------------------------------------------------------------------------------------

## **3** List of reading assignments: Course **1**

LESSON	Reading
1	No set reading
2	Key concepts and terms Multimodality glossary <u>https://multimodalityglossary.wordpress.com/</u> SFL, social semiotic view on language Christie Unsworth Developing socially responsible language research Halliday language based
3	Multimodal reading Walsh Reading Page Multimodal storytelling Introduction
4	<b>Visual grammar</b> Visual design grammar Kress & van Leeuwen Interactions Kress & van Leeuwen Narrative representations
5	<b>Image-text relations, intermodality</b> Martinec & Salway Painter, Martin & Unsworth picture books image-text
6	In-class book discussions No set reading
7	Language and museums Blunden Dumbing down
8	<b>Newspapers and photojournalism</b> <b>MOVED: Graphic design: cover, double spread, layout, typography</b> No set reading
9	<ul> <li>Sequential art: comic books and graphic novels</li> <li>Students choose:</li> <li>1) Dreyfus, S., Hood, S., &amp; Stenglin, M. (2011). Semiotic margins: Meaning in multimodalities. London: Continuum International Pub. Group.</li> <li>2) Unsworth, L., Caple, H., Coffin, C., Connelly, J., Derewianka, B., Feez, S., Djonov, E., Knox, J. (2011). Multimodal Semiotics: Functional Analysis in Contexts of Education. New York: Continuum Publishing Corporation</li> <li>3) O'Halloran, K. L. (2006). Multimodal discourse analysis: Systemic-functional perspectives. London: Continuum.</li> <li>4) Hunt, P. (2014). Understanding Children's Literature.</li> <li>5) CLELE Journal: <u>http://clelejournal.org/</u></li> </ul>

10	Picture books and illustrated books Adaptations and intertextuality Hutcheon A theory of adaptation introduction 2006 Séllei Adaptáció 2017
11	Websites and social media Sequential art: comic books and graphic novels In-class reading: In Frey & Fisher Teaching Visual Literacy Using Graphic Novels
12	Adaptations and intertextuality Social media No set reading
13	Gallery visit No set reading

Note. Crossed out topics were part of the original plan and later modified.

	Task focus	Task	Instruction
1	Image description	Scaffolded image	Describe an image answering three scaffolding
	(Apple-picking)	description	questions.
2	Image description	Scaffolded image	Describe an image answering three scaffolding
	(New York Times	description	questions.
	photos)		
3	Image descriptions	Scaffolded image	Describe an image answering three scaffolding
	(Little Red Riding	description	questions.
	Hood)		
4	Image research 1	Image research	Find images to illustrate salience and setting in
	(salience, setting)		images.
5	Concept definitions test	Define terms in	Define the following terms.
		multimodality	
6	Summary of Ovid's	Writing a recount	Read about and retell the story of Narcissus.
	Narcissus		
7	Image descriptions	Scaffolded image	Describe an image answering three scaffolding
	(Narcissus images)	description	questions.
8	Overview image-text	Reading task:	Summarize the basic image-text taxonomies in a
	relations	note-taking	table.
9	Image research 2	Image research	Find multimodal texts with to illustrate the
	(image-text relations)		different image-text relations.
1	In-class book	Oral book	Select a book (picture book, comic book, textbook)
0	presentation	presentation	and present it in class.
	(Illustrated and picture	(group, alone)	
	books, course books)		
1	Reading experiences as	Writing a recount	Tell the story of your childhood reading
1	a child		experiences.
1	List of articles read so	Note-taking,	Write a short list of the articles you read with
2	far with keywords	bibliography	keywords to highlight their content.
1	Memorable museum	Writing a recount	Tell the story of a memorable museum experience.
3	experience		
1	Book covers and layout	Class discussion	Compare various book covers.
4	(Different book covers		
	of <i>Persuasion</i> by Jane		
	Austen)		

# 4 Overview of tasks and assignments in Course 1 2017 autumn

1	Graphic novels	Presentation in	Based on the reading experience, present the
5		class	benefits of using graphic novels in language
			learning.
1	Term test	Definitions,	Definitions of terms, description of social semiotic
6		description	theory, image description.
1	Final task	Reflection on	Write an essay about your experiences during the
7		course, project	course and describe the project you would like to
		plan	research.

#### **COURSE DESCRIPTION**

In this course you will develop your language and multimodal literacy skills and engage with the visual arts, museum spaces and texts that can be found in museums. During the course you will engage with visual images to talk and write about them. You will build general and technical vocabulary to be able to express what you think and see when you look at visual art or when you enter a museum exhibition. We will discuss the basics of visual grammar and multimodality to help you with engaging with and evaluating multimodal texts. You will also practise writing different genres, keep a learning journal and give presentations.

#### EVALUATION AND ASSESSMENT

#### Grading scale

85-100%: 5-71-84%: 4-61-70%: 3-51-60%: 2-0-50%: 1

Task	Details	%
Preparation and active participation	Your participation in class discussions	10
2 vocabulary tests	Formal visual analysis	10
4 writing tasks	Task 1: Art & me; Museum experience Task 2: Mirror of Venus, Mariana Task 3: Ludwig Museum visit essay Task 4: Deák 17 Gallery visit essay	30
2 presentations	Presentation 1: Museum Presentation 2: Artist	20
Learning journal	All your writing (including the ones which are not on this list) organized in one document. You can add images, texts, photos of your notes. No extra writing is required.	15
Research tasks	Research 1: Salience Research 2: Intertextuality	15

The Final portfolio should be handed in PDF format with careful design and editing. Details to be discussed in class.

DATE	TOPIC	READINGS AND TASKS
Week 1	Introduction to the course: expectations & requirements Images: Tesla Roadster Don't Panic Turner Train	
Week 2	Basic art vocabulary Digital resources: visual arts and museums Picture descriptions Images: Millais, J. E. Mariana	Reading Visual grammar 1) Write a very short, informal blog or diary entry to tel me about you and your connection with art. 2) Write a very short, informal blog or diary entry to tell me abour 'A memorable museum experience'. 3) Rewrite a summary of a discussion of Millais Mariana. Here is the link to the video https://www.youtube.com/watch?v=DjNMJpdFPGA Here is the link to the Tate page of the painting http://www.tate.org.uk/art/artworks/millais-mariana- t07553 Write a short text about the painting to introduced it to a fellow student OR a student you might teach. Choose for the presentations: 1) one artist, movement, style or theme 2) one museum or gallery
Week 3	<ul> <li>Overview of social semiotic approach: <ul> <li>metafunctions</li> <li>visual grammar (salience, participants - interactive and represented, colour, positioning)</li> <li>The Mirror of Venus; Caravaggio's Narcissus and the Deep Purple cover, Rapture of the Deep</li> <li>Intertextuality: Ovid's Narcissus, the mirror symbolism and identity</li> </ul> </li> <li>Picture descriptions</li> </ul>	<ol> <li>Read the texts which describe The Mirror of Venus Collect adjectives and phrases to describe the scene, the participants, the setting (landscape) and the theme. Describe the image in a short paragraph recycling these collected words and phrases in your own sentences. Pay attention to the physical description of the painting and then also discuss any cultural, literary of mythological references you find. The target audience is 14-16-year-old secondary school language learners. Make it interesting as well a informative. Max. 200 words. Do not copy whole sentences, just use single words of phrases. https://gulbenkian.pt/museu/en/works_museu/the- mirror-of-venus/</li> <li>Picture research: find images to illustrate salience size, place in the composition, contrast agains background, colour_saturation, conspicuousness</li> </ol>
Week 4	Museum visit 1 Museum Ludwig Common Affairs: Collaborative Art Projects Guided tour by Andrea Simon, Project Manager	<ul> <li>sharpness of focus, psychological (human face, figure select 5 (or more) aspects.</li> <li>Write about your thoughts and memories of this visit to THE LUDWIG MUSEUM</li> <li>Guide: Simon Andrea, project manager of the exhibition</li> <li>The title, the time of the visit, the place of the visit</li> <li>1) Your preconceptions - What did you imagine yo would see? How did you imagine a collaborative and set of the set of the set of the set.</li> </ul>

Week 5	Picture descriptions	<ul> <li>project?</li> <li>2) Your general overview of what this exhibition and project aimed to do</li> <li>3) A project (or a detail, an idea) that you liked, something that stayed with you. Explain what it is and why you liked it.</li> <li>Please add anything else you remember. Here is a link to the exhibition: https://www.ludwigmuseum.hu/en/exhibition/common -affairs-collaborative-art-projects</li> <li>Select a photograph or painting and write sentences about it guided by the 10 points covered in the formal</li> </ul>
	Formal visual analysis: https://www.youtube.com/watch? v=sM2MOyonDsY	analysis in this video? Please send it to me. Write your Name in the document as well as the saved file name. Do not write the title of the painting or photograph and the name of its painter/photographer. Put it at the bottom so that I can also guess and imagine what you are describing.
Week 6	Feedback on exhibition report Linguistics and colours: <u>https://www.facebook.com/Vox/videos/862730853914518/</u> Presentation techniques Student presentations	
Week 7	Picture descriptions: vocabulary practice Image analysis strategies: salience Writing strategies: semantic waves Student presentations	Collect examples of intertextual links in art, fiction and film (all three or just two of these). Link to semantic waves video: <u>https://www.youtube.com/watch?v=P-</u> <u>NPNeNtr &amp;&amp;feature=youtu.be</u>
Week 8	Art, adaptations and intertextuality Student presentations	Write up your ideas about intertextuality with your examples. There should be a visual component in the examples, but any other ideas are welcome. Also attach a short description to the examples using the language of comparisons and descriptions.
Week 9	Student presentations	
Week 10	Museum visit 2 Deák 17 Gallery: http://www.deak17galeria.hu/kial litasok/ata-meseiata-kando- gyermekfotoi-a-deak17- galeriaban	Exhibition visit essay
Week 11	Student presentations	
Week 12	Student presentations	Hand in final portfolio (collection of all the assignments in one document)

## APPENDIX D: Course 3 plan

#### Aim of course:

The aim of the course is to provide theoretical knowledge as well as practice in multimodal semiotics with a focus on the role of visual narratives in social and educational discourse.

#### **Content:**

Learning about multimodality an emphasis on the intermodal affordances in visual narratives. The basic concepts of image-text relations and visual grammar will be reviewed, and students will explore the meaning-making potential in various types of multimodal texts, such as paintings, photographs, book covers, picture books and illustrated books. Students will also learn about the pedagogical affordances of museum visits and resources. Through refining multimodal literacy skills and gaining knowledge about different semiotic modes, students will be better equipped to develop arguments and practise critical reasoning skills.

#### Assessment and requirements:

Students will complete speaking and writing tasks all through the term. These tasks will include images and multimodal texts. Students will work with texts provided by the tutor as well as their own findings. At the end of the course students will present and analyse a visual narrative of their choice.

#### 1. Presence at classes

No more than three absences are allowed. In the case of a longer absence (either due to illness or official leave), the tutor and the student will come to an agreement of how to solve the problem.

#### 2. Assigned reading

A short mid-term test on the assigned readings will be taken after the autumn break.

#### 3. Classroom work

Each student is expected to take part in classroom discussions and do the classroom tasks.

#### 4. Tasks

There will be a series of short writing tasks, picture research tasks and presentations tasks during the seminar.

#### 5. Final presentation

Each student will present and analyse a visual narrative of their choice. This analysis will have to be handed in in writing.

#### Grading policy

0-60% 1 61-70% 2 71-80% 3 81-90% 4 91-100% 5

Classroom work1Tasks3Final presentation1	15% 15% 30% 15% 25%
------------------------------------------	---------------------------------

Please note that each and every course component above is obligatory: the failure to meet any of these requirements (class attendance, in-class test, classroom work, tasks, final presentation, final project) will jeopardise the completion of the course. Out of three course components (in-class test, final presentation, final project) only one re-sit or re-submission will be granted; failure to meet more than one requirement will automatically result in overall failure. Please also note that there is no make-up for insufficient class attendance or in case you fail to submit your final project by the defined deadline.

#### **Course materials and required readings**

The required readings are available on the online learning platform used during the semester under 'Course Materials'.

#### Online resources:

You will be asked to read about some terms on these websites each week. The selected terms will be discussed in class and also shared on the online learning platform.

- MODE (2012). Glossary of multimodal terms. <u>https://multimodalityglossary.wordpress.com/</u>. Retrieved 10/09/2018. **[GMT]**
- Key Terms in Multimodality: Definitions, Issues, Discussions, edited by Nina Nørgaard. <u>https://multimodalkeyterms.wordpress.com/</u> [KT]

WEEKLY SCHEDULE				
WEEK DATE	ТОРІС	TASK TO DO FOR SEMINAR	DUE BY	
W1 11/09	Introductions, overview of the course Definition of the course title Pre-course questions			
	<ul> <li>Reading for Week 2:</li> <li>Ingold, R. (2017). Language, Winnie-the-Pooh, and how linguistics can help you. Retrieved from <u>https://learningandteaching-navitas.com/language-winnie-pooh-linguistics-can-help/</u>.</li> <li>Leeuwen, T. v. (2005). Introducing social semiotics. Oxon: Routledge. (pp 3-6).</li> <li>Videos to watch: <ul> <li>'Making meaning: the role of semiotics and education' conversation with Gunther Kress <u>https://www.youtube.com/watch?time_continue=25&amp;v=8-yO04u8MHc</u></li> <li>'TvL on Mode and Modality' conversation with Theo van Leeuwen <u>https://www.youtube.com/watch?v=FiwIQ3txNts&amp;index=21&amp;list=PLGzF-dGWO-1GR67Mz7x6hA2jV0EUYU5ou</u></li> </ul> </li> <li>Recommended reading:</li> </ul>			

	<ul> <li>Christie, F., &amp; Unsworth, L. (2000). Developing socially responsible language research. In Unsworth, L. (Ed.), <i>Researching language in schools and communities: Functional linguist perspectives</i>. London: Cassell. (pp. 1-26).</li> <li>Jewitt, C. (2008). Multimodality and literacy in school classrooms. <i>Review of research in education 32</i>.</li> <li>[KT] to check:         <ul> <li>Multimodality, multimodal meaning-making, narrative and narrativity</li> </ul> </li> </ul>		
W2 18/09	The basics of SFL Introduction to multimodality and social semiotics	Write keywords based on readings and prepare a glossary of the terms	Noon 18/09
	<ul> <li>Reading for Week 3:</li> <li>Unsworth, L. (2008). Multimodal semiotic Multimodal semiotics. London: Continuun</li> <li>Videos to watch: <ul> <li>'What is a mode' Gunther Kress</li> <li><u>https://www.youtube.com/watch?time_com</u></li> <li>'What is multimodality' Gunther Kress</li> <li><u>https://www.youtube.com/watch?v=nt5wP</u></li> <li>'How do people choose between modes' G</li> <li><u>https://www.youtube.com/watch?v=OvP2s</u></li> <li>'Why adopt a multimodal approach' Gunth <u>https://www.youtube.com/watch?v=rZ4rM</u></li> </ul> </li> <li>Recommended reading: <ul> <li>Kress, G. &amp; Leeuwen, T.v. (2006). Readin 175; 201-204)</li> </ul> </li> </ul>	n. (pp. 1-13). <u>tinue=54&amp;v=kJ2gz_OQHhI</u> <u>IhhDDU&amp;t=10s</u> unther Kress <u>N7MFVA</u> uer Kress <u>VCWkQs</u>	
W3 25/09	Multimodal analysis Visual grammar	Write keywords based on readings and prepare a glossary of the terms	Noon 25/09
	<ul> <li>Reading for Week 4:</li> <li>Painter. C., Martin, J. R., Unsworth, L. (2012). Reading visual narratives: Image analysis in children's picture books. Sheffield: Equinox. (pp. 1-7).</li> <li>Martinec, R. &amp; Salway, A. (2005). A system for image-text relations in new (and old) media. <i>Visual Communication 4.3.</i> pp. 339-374.</li> <li>Recommended reading: <ul> <li>Unsworth, L. (2006). Image/text relations and intersemiosis: Towards multimodal text description for multiliteracies education.</li> </ul> </li> </ul>		
W4 2-10	<b>Image - text relations</b> Picture books and course books, newspapers and websites	Picture research task 1	Noon 1/10
	<ul> <li>Reading for Week 5</li> <li>Page. R. (2010). Introduction. In Page, R. ( and multimodality. Oxon: Routledge. (pp.</li> <li>Walsh, M. (2006). Reading visual and mul different??</li> <li>Recommended reading:</li> <li>Nagy, N. (2018). Stepping into the woods narratives in the English language class. In (2018). Dimensions, diversity and direction Conference selections. (pp. 49-60)</li> </ul>	1-9). timodal texts: how is 'reading with Little Red Riding Hood: Visual Illes, E. & Sazdovska, J. (Eds.).	

W5 9/10	Visual narratives - multimodal narratives - multimodal reading Picture books, illustrated books, comics, graphic novels	Picture research task 2	Noon 8/10
	<ul> <li>Reading for Week 6:         <ul> <li>Blunden, J. (2016). Dumbing down for museum audiences: necessity or myth? <i>The Fine Print, 3.</i> pp. 27-33.</li> </ul> </li> <li>Video/podcast:         <ul> <li>Speech Bubbles: Understanding comics with Scott McCloud on 99% Invisible <u>https://99percentinvisible.org/episode/speech-bubbles-understanding-comics-scott-mccloud/</u></li> <li>Understanding comics: Scott McCloud <u>https://www.youtube.com/watch?v=fXYckRgsdjI</u></li> </ul> </li> </ul>		
W6 16/10	Deák 17 KIDS'N'COMICS' Discussion about comics, graphic novels Exhibition visit	Memorable museum visit (short narration - experiences, about 300 words)	Noon 15/10
W7 23/10	Online task Write a short summary & its possible classroom uses of a chosen study. Choose from the list attached related to education. The list of articles will be available by 9th October.		
<b>30/10</b> A	UTUMN BREAK		
	<ul> <li>Reading for Week 8:</li> <li>Leeuwen, T. v. (2005). Typographic meaning. <i>Visual Communication 4.2</i> (pp. 138-143)</li> <li>Online material about parts of the book</li> <li>Task:</li> <li>Research and revise book-related vocabulary</li> </ul>		
W8	Mid-term test	Exhibition review 1	Noon
6/11	<b>Book analysis and discussion</b> Illustrated and picture books discussion Cover - double spread - layout - typography	Childhood reading (short narration - experiences, about 300 words)	5/11
	<ul> <li>Reading for Week 9:</li> <li>Hubard, O. (2007). Productive information: Contextual knowledge in art museum education. <i>Art Education, July</i>. pp. 17-23.</li> <li>Blunden, J. (2014). Language under the microscope: a 'linguist-in-residence' at the Metropolitan Museum of Art.</li> <li>Task: <ul> <li>Explore Google Art Project website</li> <li>Choose a museum website and explore it</li> <li>Study the Visual Thinking Strategies home page: <u>http://vtshome.org</u></li> </ul> </li> </ul>		
W9 13/11	Museum exhibitions and texts Learning in museums	Book or double spread description based on discussion on W9 (short description, analysis, about 400-600 words)	Noon 12/11
	<ul> <li>Reading for Week 10:</li> <li>Read the exhibition web page</li> <li>Read about Bacon/Freud and the London S</li> </ul>	chool	

W10 20/11	Bacon/Freud exhibition Hungarian National Gallery	Send a short note of your expectations before the exhibition. (informal comment)  Choose the topic of your final project.	Noon 20/11  Noon 22/11
W11 27/11	Project presentations 1	Exhibition review 2	
W12 4/12	Project presentations 2	Hand in final projects	Midnight 7/12
W13 11/12	Evaluation of the course Feedback on the course	Reflection on the course - in class	

APPENDIX E: Multimodal texts and images used the three courses

COURSE	TITLE	TOPICS
<b>Photographs</b>	(photojournalism)	•
Course 1	https://learning.blogs.nytimes.com/2015/09/14	vivid colours
	/whats-going-on-in-this-picture-sept-14-2015/	engaging topic
Lesson 2	Own photograph taken at a church exhibition.	combination of symbols and text
Lesson 7	Trojka dance performance in Műcsarnok [Photograph].	image-text relations colours space
	Museum visitors 1	learning in the museum
	Museum visitors 2	
	Museum visitors 3	
Paintings		
Lesson 1	Pissarro, C. (1888) Apple Picking at Eragny-	familiar theme
	sur-Epte [Painting].	popular style
	Renoir, P. A. (1882). Luncheon of the Boating	familiar theme
	Party [Painting].	popular artist
	Szinyei-Merse, P. (1873). Majális [Painting].	familiar theme
		well-known artist in
		Hungary
Lesson 2	Burne-Jones, E. (1877). The Mirror of Venus.	mythological
	[Painting].	analysis: setting,
		participants, colours,
		gazes, composition
	Caravaggio. (1597–1599). Narcissus.	mythological
	[Painting].	analysis: gaze,
		composition
		intertextuality
Lesson 5	Giotto. (1306). Caritas [Fresco].	allegorical painting
		image-text relations
	Magritte, R. (1935). Key to Dreams	image-text relations
	[Painting].	
Lesson 10	Millais, J. E. (1851-1852). Ophelia [Painting].	adaptations
	Burne-Jones, E. (1875-1878). The Soul	adaptations
	Attains. The Pygmalion Series [Painting].	
Lesson 11	Lichteinstein, R. (1963). Whaam! [Painting].	image-text relations
Illustrations		

## 5.1 List of multimodal texts

Lesson 3	Weber. S. (n.y). <i>Little Red Riding Hood</i>	popular theme
	[Illustration].	visual grammar
Lesson 10	Addams, C. (1964). <i>Banquet</i> [Illustration].	intertextuality
Lesson 10	Addams, C. (1964). Danquet [Indstration].	popular culture
		populai culture
Music album co	over	
Lesson 2	Deep Purple (2005). Rapture of the Deep	reference to mythology
	[Album cover].	intertextuality
<b>Book covers</b>		
Lesson 3	Koertge, R. & Dezső, A. (2012). Lies, knives	visual grammar
	and girls in red dresses.	typography
Lesson 6	Austen. J. <i>Persuasion</i> . Seven different covers	audience
		visual grammar
		typography
Posters (design	, film)	
Lesson 8	Flack, C. (2014). "Comic Sans for Cancer".	typography
	Strategy Thinking. 5, 104-105.	
Lesson 10	Great Expectations Film posters 1946, 1998,	image-text relations
	2012	typography
		adaptations
Film stills		
Lesson 10	Cukor, G.(Director). (1964). My Fair Lady	adaptations
	[Film]. Warner Bros.	
	Gillispie, C. (Director). (2007). Lars and the	adaptations
	Real Girl [Film]. Metro-Goldwyn-Mayer.	
Picture books a	nd illustrated fiction	
Lesson 3	Northcott, R. & Flores, C. (2015). Little Red	double-page
	Riding Hood. Helbling Languages.	ELT young reader
		layers of texts
		image-text relations
		visual grammar
	Zoboli, G. & Concejo, J. (2015). C'era una	double-page
	volta una bambina.Topipittori.	audience specification
Lesson 5	Hutchins, P. (1968). Rosie's walk. Macmillan.	double-page
		narrative structures
Lesson 6	Jackson Pollock	
	Dániel, A. & Máray, M. (2017). Utazz	
	bálnabusszal! Két Egér Kft.	
	Klassen, J. (2011). I want my hat back.	İ.
	Klassell, J. (2011). I want my nut back.	

	Urveti, R. & Yamakami, J. (2012). I Saw a	
	peacock with a fiery tail. Tara Books.	
	Nagy, D. (2016). Angol-magyar képes szótár.	
	Scolar.	
	Janikovszky, É. (2007). Answer nicely when	
	you're asked. <i>Móra</i> .	
ELT graded rea	ders	
Lesson 5	Conrad, J. (2013). Heart of Darkness.	double-page with
	Helbling Languages.	illustration
Lesson 6	Swift, J. (2014) Gulliver's Travels. Helbling	double-page with
	Languages.	illustration
Newspaper from	t pages	
Lesson 8	New York Times	graphic design
	Frankfurter Allgemeine Zeitung	reading path
	Time	visual grammar
	The New Yorker	
	The Guardian	
	Daily Mail	
	Elle	
Illustration	It's always tea-time, Alice in wonderland	
exhibition illustration [Exhibition]. (2017). Deák 17		
	Gallery, Budapest, Hungary.	
	http://www.deak17galeria.hu/en/exhibitions/it	
	s-always-tea-time	

# 5.2 Illustrations of the story of Little Red Riding Hood: Little Red Riding Hood meets the wolf

## Figure 1

Little Red Riding Hood Illustration. Sam Weber (n.d.). Copyright Sam Weber.



## Figure 2

Little Red Riding Hood Illustration. Catty Flores (2015). Copyright Helbling Languages.



# Figure 3

Little Red Riding Hood Illustration. Joanna Conjeco (2015). Copyright Topipittori.



## 5.3 Comic Sans for Cancer Project

## Figure 4


Comic Sans for Cancer Posters. Copyright Strategy Creative.



## 5.4 Rosie's Walk

## Figure 5

Double Page in Rosie's Walk by Pat Hutchins, 1968. Copyright Macmillan.



#### 5.5 Narcissus images

## Figure 6

Burne-Jones, E. (1877). The Mirror of Venus [Painting]. Calouste Gulbenkian Museum, Lisbon, Portugal.




## Figure 7

Michelangelo Merisi da Caravaggio. (1597-1599). Narcissus. Galleria Nazionale d'Arte Antica, Rome, Italy.



## Figure 8

Purple, D. (2005). Rapture of The Deep [Album cover]. Edel Records.



## 5.6 Museum visits

## Figure 9

Visit to the It's Always Tea-Time Exhibition in Deák 17 Gallery, Budapest, Hungary in 2017. Own Photograph.



## Figure 10

Visit to the Common Affairs Exhibition in Museum Ludwig, Budapest, Hungary in 2018. Own Photograph.



## Figure 11

Visit to the Ata Kandó Exhibition in Deák 17 Gallery, Budapest, Hungary in 2018. Own Photograph.



## Figure 12

Visit to the Kids'N'Comics Exhibition in Deák 17 Gallery, Budapest, Hungary in 2019. Own Photograph.



APPENDIX F: Data collection instruments of Case study 1

## **1** Pre-course open-ended questionnaire: Course **1**

Name:

Year:

- 1 Who are you? Please write a short introduction.
- 2 What are your strengths in English?
- 3 What are your expectations of this course?
- 4 Please write about the picture and answer the three questions below.
  - a) What's going on in this picture?
  - b) What do you see that makes you say that?
  - c) What more can we find?

## 2 End-of course open-ended questionnaire: Course 1

1 Please write a paragraph about your experiences at this course answering the following questions in a coherent text.

- a) What did you learn during this course?
- b) What did you like most about it?
- c) What would you change about it?

2 Please write another paragraph about your proposed research topic based on your course experiences and reading. Answer the following questions when writing the paragraph.

- a) Which texts and/or images would you like to analyze?
- b) What would your 2 research questions be?
- c) What analytical tools and theoretical frameworks would you use?
- d) What literature would you use?

## 3 Sample from the teacher's notes taken after a lesson: Course 1

## **Reflections on the MMVN lesson on 24 October**

The original plan for this lesson was the discussion of linguistic resources in museums, and the understanding of museum exhibitions as structured narratives built around a theme.

Then, on Monday evening I went to see the open rehearsal of Trojka Színház – Genesis, a dance performance which then took place on 25 October in Műcsarnok in a photography exhibition. This influenced the images discussed during the lesson.

First, we started with a simple writing task. "Please describe a memorable museum experience." Then we had a quick chat about what the museum meant for students – what kind of resource it was, what experiences they had there, what potential it has.

It was a free-association game, and then it led to sharing experiences and opinions.

Then we went on to discussing the images. Talked about different functions of museum.

It seems that students have a varied experience – learning, entertainment, and some of them go on their own as well. Others would consider taking their students to PIM or visiting a science museum for fun. They talked about how annoying noise and crowd can be.

Then we looked at learning possibilities in museums. This led to a discussion about how museums, learning and texts. Students had to discuss in groups the following two questions.

- What kind of texts are available in museums?
- What kind of learning can happen in museums?

They came up with several good ideas, I am thinking about setting this topic as a writing task. We also discussed different language resources – verbal, written texts in museums.

Another task possibility: collect all the linguistic resources in your local museum.

Think about an exhibition as a resource for creating a narrative. We also talked about fiction writing inspired by museums and artworks. Then we talked about and discussed online platforms, websites, learning possibilities in museums. Showed them different museum websites and the Google Art and Culture Project. Another task could be the exploration of learning functions on these museum websites.

## 4 Sample summary of a lesson shared with the students on the online learning platform:

#### Course 1

Here is a summary of our session on 24 October.

Attached you'll find the three images that we discussed in class.

Also, here is the link to the dance performance we talked about: <u>https://www.facebook.com/events/1944909325772488/</u>.

TASK 1 for the next session on 7 November:

Please do think about the following questions while reading Jennifer Blunden's text on museums.

- What kind of texts are available in museums?
- What kind of learning can happen in museums?

TASK 2 for the next session on 7 November.

Please choose one. You can choose from the following tasks:

1) Reflect on the topic of exhibitions as resources for creating narratives and learning opportunities. Please give examples of your own experiences.

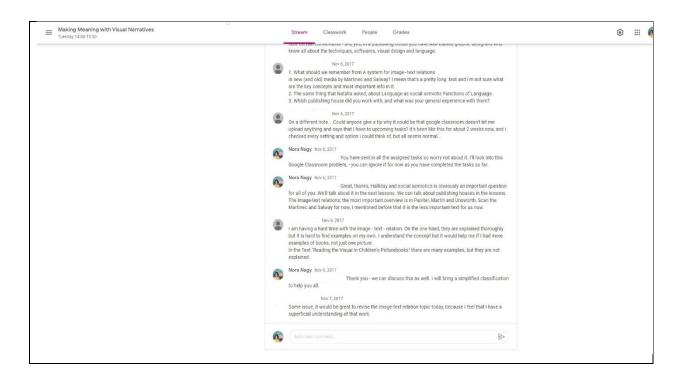
2) Describe the online platform of a museum. Focus on the language learning programme, materials and resources this museum and its website offer.

TASK 3 for the next session on 7 November.

Please review all your reading so far. In a separate announcement you will find the minimum requirements.

ON 14 NOVEMBER you will write a short test based on the topics and texts we have discussed. On 7 November we can discuss these reading assignments.

Thank you Nora **5** Sample record of communication with the students: Course **1** 



### 6 End-of-course questionnaire: Course 2, 2018 spring

# Content-Based Language Development: Visual Arts and Museum Texts Feedback Sheet / 15th May 2018

Please answer the questions below about the course.

Note that this feedback sheet is anonymous.

1. What were your expectations before the course?

2. Which tasks did you enjoy the most? Why?

3. Which tasks did you enjoy the least? Why?

4. In what ways do you think the course has helped you learn something new? Specify at least three new things you have learned during the course.

5. What did you like about the course?

6. What would you change about the course?

### 7 End-of-course questionnaire: Course 3, 2018 autumn

Content-Based Language Development: Visual Arts and Museum Texts Feedback Sheet / 15th May 2018

Please answer the questions below about the course. Note that this feedback sheet is anonymous.

1. What were your expectations before the course?

2. Which tasks did you enjoy the most? Why?

3. Which tasks did you enjoy the least? Why?

4. In what ways do you think the course has helped you learn something new? Specify at least three new things you have learned during the course.

5. In what ways have the exhibition visits contributed to your learning?

6. What did you like about the course?

7. What would you change about the course?

## APPENDIX G: Coding of data in Case study 1

## 1 Coding of Course 1 end-of-course questionnaire answers, 2017 autumn

Highlighted in grey – topics <u>Underlined</u> - tasks

Student	1) What did you learn during this course?	Favored	Favored	Suggestions
	2) What did you like most about it?	topics	tasks	88
	3) What would you change about it?	•		
C1_S1	During this course I learned about the importance of			more
_	pictures and how they can be used in teaching. I	social		feedback
	also learned about how all art has meaning and	semiotic		
	what it is trying to say, along with how to analyze	multimodal		
	it. Before I wasn't aware that there was anything to	analysis		
	learn on the subject and now I realize there is so	5		
	much that I do not know.			
	I really liked what I learned about story books, I			
	never realized how important they are in teaching			
	children and now that I know I have been using			
	them more often in my work with kindergarten	pedagogy		
	children.	picture books		
		*		
	I would have liked if we would have discussed the			
	homework reading more in class. I know we used			
	the terms when we spoke in class, but when it came			
	to the test I was super confused and it took me a			
	really long time to understand everything. I felt it			
	was really abstract. Another thing I would change, I			
	wish we would have gotten our tests back 1 or 2			
	weeks after completing it (even if not to keep, but			
	just to look at). I would have been really interested			
	to see how I did and was disappointed that I didn't			
	get a chance to.			
C1_S2	NOT COMPLETED			
C1_S3	I enjoyed the course, although, as a teacher trainee,		group	
	I was really deconcentrated sometimes. I really		discussions	
	appreciate how you knew there were so many			
	teacher trainees in your class so you asked teaching-	pedagogy		
	related questions. It was very helpful and personally			
	of course, I prefer to talk about teaching-related			
	questions in general, so I liked these discussions the			
	most. We covered so many topics which I also liked			
	- I would say the second part of the course when	comics		
	we talked about comics and adaptations were more	adaptations		
	interesting for me. I started to look at pictures in a			
	different way and I notice more details than I used			
	to.			
C1_S4	During this course, I acquired a lot of useful	social	description	
	knowledge. I learnt a different way for looking at	semiotic	tasks	
	pictures. I learnt that there is not just one way for			

Г	making manning, but we can use a lot of different	multimodal		
	making meaning, but we can use a lot of different			
	tools to create context and meaning. So, when I	analysis		
	look at a picture or an image, now I see a lot of			
	different things and levels of meaning, because I			
	realised that every part of a picture can contain			
	information and the whole image has a lot to say.			
	About the course I liked the knowledge we			
	acquired, because I think it was extremely useful			
	and interesting, because in real life, there are			
	pictures and images around us everywhere and it is			
	essential to be able to read them.			
	I would not change anything about the course, it			
	gave me a lot of background knowledge of the topic			
	and I was able to see how the theory works in real			
	life during the classes.			
C1_S5	During this course I got better at analysing images	social	research tasks	sitting
	and looking at them from a different perspective. I	semiotic		arrangement
	learnt a lot about graphic design, comic books and	multimodal		C
	graphic novels that I didn't know much about	analysis		fewer
	before. Although we were supported with a detailed			changes in
	theoretical framework, I did not feel the 'weight' of	comics		the syllabus
	it. (I mean it wasn't heavy or dry at all.) The course	•••••••		and sy muchas
	was very practical and we were able to turn all the			
	theoretical knowledge into use. It was great that you			
	made us see that these concepts are all around us			
	and that we mostly relied on our personal			
	experiences and impressions. Your enthusiasm and			
	engaging classroom presence came through during			
	the classes which made us easier to get involved in			
	the topic. I also found <u>the tasks when we had to</u>			
	find examples for salience and image-text relations			
	very useful. The only thing that did not really help	image-text		
	is the sitting arrangement, which I know is only a	relations		
	technical issue that you cannot do much about and			
	is not that easy to solve, but since the lessons were			
	organised mostly as discussions, it could've helped			
	if we could see each other better. The other thing is			
	the constant change in the syllabus, which wasn't a			
	problem in general, but it made me feel a bit			
	anxious at times and was a bit difficult for me to			
	adapt to. I felt a bit confused at times or was			
	prepared to do a task in a way which changed a			
	couple of times and in the end I wasn't always sure			
	whether I did them as expected or not. All in all I			
	really enjoyed the classes and the topics that you			
	brought us and I think it was a class that I can			
	benefit from in the future.			
C1_S6	I think that the greatest benefit of this course for	social	book	more
	me, and perhaps for everybody else as well, was	semiotic	discussions	practical
	a servicing a service service and service set and the set	multimodal		1
	acquiring a new perspective on multimodal texts.	munmodal		relevance of

	handly over consciously and the different '		daganinti	
	hardly ever <u>consciously analysed the relationship</u>	•	description	
	between a text and a picture. Owing to this, I am	image-text	tasks	
	now equipped to infer a little or even a lot more	relations		
	from certain texts. My favourite exercises were the			
	ones where we looked at picture books, comics, etc.			
	while, even though I know it's necessary for our			
	general understanding, I didn't really enjoy learning	picture books		
	about the theory of multimodality in the classroom	comics		
	in the first few lessons of the course, and I think			
	that learning certain aspects of multimodality			
	through practical activities would be more			
	enjoyable for the majority of people.			
C1_S7	My first impression about the course was that I		group	make it
	won't be able to understand a word. But this feeling		discussions	compulsory
	disappeared soon, because your enthusiasm helped			
	me to understand the aim of the course. I have			
	never had a course in this topic, so I have learned a		book	
	lot from every lesson. I liked the way you structured		discussions	
	the sessions: We had to read ahead, so the topic of	social		
	the following lesson was always familiar. On the	semiotic	exhibition	
	other hand, the topics were quite useful, as this	multimodal	visit	
	course is for future teachers, I gained a lot by	analysis		
	talking about them. I especially liked the lessons	unitary 515		
	when we talked about pictures and had to describe			
	them. Discussing picture books and comic books is	picture books		
	an interesting topic and I think it can be easily bring	pietare books		
	to the classroom as well. Moreover, I especially	comics		
	enjoyed our last session, when we visited the	connes		
	<u>Deák17 museum</u> . The pictures were amazing, and	pedagogy		
	the building and the organisation itself made our	pedagogy		
	visit enjoyable and memorable. I would not change			
	anything about the course. The only thing I would			
	do is to make it compulsory for every OTAK			
	student because this is something we can make use			
	of in the future.			
	of in the future.			
C1_S8	This course gave me a whole new perspective on	social		
C1_50	language and the way we interpret it. I have never	semiotic		
	studied about multimodal reading this deep, and	multimodal		
	now I feel that I could benefit from the course. By	analysis		
	analysing visual narratives, I got a tool to work in a	anary 515		
	more "interdisciplinary" way in the classroom. As	multimodal		
	far as I can see, in Hungarian schools the majority	reading		
	of the teachers' tends to treat different subjects as	intending in 11		
	chunks that are totally separated from each other;	interdisciplin		
	media has nothing to with history or social studies,	ary focus		
	language is not related to art, language is written,			
	spoken, but cannot be "seen". However, it would			
	be more reasonable and fun to show the children			
	how to learn through this "interdisciplinary			
	goggles". Students need to see that the things they			

			[	
	learn in different classes are interconnected so			
	everything can be useful in a way, even if they are			
	not that interested in a subject. This course is a			
	pleasant and outstanding example for teaching and			
	learning this way. To be honest, it wasn't the most			
	academic course I've ever taken, but it succeeded in			
	something else: showing a new way of thinking to			
	your students – as far as I can see, it is a rare			
	-			
	phenomenon/experience in educational institutions.			
C1 50		1		
C1_S9	At the start of this semester I had no idea what to	social		
	expect from this course as the title did not reveal	semiotic		
	much for me, and although now I know the basic	multimodal		
	concepts of visual narratives and making meaning	analysis		
	through them, I think that was the most important			
	"lesson" for me throughout this course: to stop			
	having expectations. There are so many things, art			
	included, that do not have specific answers, right,			
	wrong or stupid ways to go about them, it is what			
	makes them so special, that they mean something			
	different to every single person who perceive them.			
	So, this course was really useful for me because I			
	had never had anything like this before in my 5			
	years at this university (or before that), and it is			
	definitely something I can make use of as a future			
	teacher as well, if anything just to make my	pedagogy		
	students more open-minded. I do not think I would			
	change anything about this course, if only the			
	number of students attending and the room. I			
	reckon it would have been easier for a lot of people			
	to share their thoughts and feelings in a bit more of			
	an intimate atmosphere rather than surrounded by			
	people they cannot even see most of the time.			
	people mey cannot even see most of the time.			
C1_S10	I can say that I have learned a lot of new and useful	social	WRITTEN	
C1_510	-			
	things during this course. Going into it I did not	semiotic	PICTURE	
	really know what to expect, I only had an idea	multimodal	DESCRIPTI	
	about the topic but I am glad that I chose this course	analysis	ONS	
	in the end. After this course, I can say that I look at			
	images a little bit different because I know a lot of		PICTURE	
	things that are going on "behind" the image that		DISCUSSIO	
	forms our perception of it. In addition to this,		NS	
	something that really stick with me is the idea that			
	everything we read or look at is multi-modal and		PICTURE	
	mono-modality does not exist because it is just the		RESEARCH	
	way that we focus on one aspect. I think that the		_	
	most useful part of the course was when we had to			
	write a paragraph about an image at the beginning			
	of some of the lessons, always with the same three			
1	questions. In my opinion, it was really useful that			
	we always discussed these afterwards which made us aware what made us write those things and how			

r		I	
	many different things influence our ideas about one		
	image. In addition to this task, I found learning		
	about visual grammar and salience also very useful		
	and I really enjoyed that we could search for our		
	own images when looking at these aspects.		
C1_S11	I learnt a lot about how we can approach a picture	social	PICTURE
_	or a text. I found it really interesting how much we	semiotic	DISCUSSIO
	can find out about a simple picture with the help of	multimodal	NS
	visual grammar. I know that I did not talk a lot in	analysis	
	the classes, but it was not because of my lack of	unurysis	
	interest, it was because I am more of an introverted		
	person and do not like to share my ideas with a big		
	group of mostly unknown people. It is actually		
	connected to the one thing that I would probably		
	change about the course: I would let the students		
	talk in pairs or small groups about the pictures		
	before sharing their thoughts with the whole class,		
	because it is easier to open up to only a few people		
	first, and then to everyone. By this, probably more		
	students would have contributed to the lesson, not		
	only those usual three or four people. However, it		
	does not mean that I did not like these tasks; I		
	actually liked these ones the most, because I really		
	enjoyed listening to all those ideas, impressions,		
	and questions that came up, and it was great to see		
	how differently we started to look at the pictures		
	once we already learnt some parts of visual		
	grammar. I actually feel like I began learning a new		
	language: the language of pictures.		
	hanguage, the hanguage of pretares.		
C1_S13	I think this was an interesting and creative course. I	social	GROUP
01_515	found just about every topic we covered intriguing,	semiotic	DISCUSSIO
	and enjoyed completing most of the in-class tasks	multimodal	NS
	and enjoyed completing most of the in-class tasks and home assignments as well. I think I have	analysis	115
		allarysis	EVHIDITIO
	learned a lot of things that could be useful for		EXHIBITIO
	anyone with artistic inclinations. For instance, we		N VISIT
	have learned about crucial elements of visual		
	grammar, which can improve a young artists' style		
	and even a layman's aesthetic awareness. Honestly,		
	most of these concepts and terms (like salience,		
	gaze or the three metafunctions) were either new or		
	unclear for me before this course, so now I can look		
	at visual narratives with more insight. I feel like I		
	have become more cultured in a sense. Another		
	thing I find great is that thanks to this course I know		
	more about the process of creating and interpreting		
	visual arts and categorizing possible image-text		
	relations. It was also nice - and potentially useful in	image-text	
	our future work – that we talked about the process	relations	
	of editing and evaluating illustrated books. I also		
	liked that we were provided relevant research		
L	r	1	

	articles and papers for most of the topics we	book editing		
	covered, but at the same time we were also			
	encouraged to express our own thoughts and			
	opinions freely, without having to cite sources and			
	refer to studies all the time. This gave us the			
	opportunity to experiment with styles and share			
	various materials that we personally like and find			
	noteworthy. I was glad that we went to visit an			
	exhibition in our last class, too, even though I			
	wasn't really talkative there for some reasons. I			
	would perhaps change the way our mini-			
	presentations were conducted, because I think it			
	would have been better/more effective and			
	engaging for us (or at least for me) if everyone in			
	the small groups would have spoken about their			
	respective topics, instead of just leaving everything			
	to a voluntary spokesperson. Another aspect that I			
	wish would have been a bit different is our			
	evaluation; sometimes I felt like I would like to			
	receive a bit more regular/predictable feedback, for			
	example in connection with out in-class test, or with			
	the individual evaluation of our pieces of			
	homework.			
C1_S14	I really enjoyed taking part in this course for many	adaptations	DISCUSSIO	
	reasons. First of all, we rarely get an opportunity to	comics	N OF	
	deal with such current and prevalent topics such as	illustrations	ADAPTATI	
	adaptations, comics or illustrations in other classes;		ONS	
	however, we are surrounded by these images and			
	works of art. It is especially common that we watch		PICTURE	
	movies that are adaptations, and we do not realize		DISCUSSIO	
	this fact. I believe it is important to learn how to		NS	
	evaluate them and to be able to determine what			
	makes an adaptation good or bad and why. During			
	this course we also discussed multimodality and	social		
	multimodal reading, which is very important	semiotic		
	nowadays because multimodal texts need to be read	multimodal		
	in a different way than regular texts, and it is	analysis		
	necessary to be conscious of the process of			
	interpreting multimodal texts, such as websites or	multimodal		
	advertisements in order to avoid being manipulated	reading		
	by them. Moreover, if we want to design a website,			
	a brochure or any other text that uses different			
	modes; we have to know how to direct the gaze of			
	the viewer to achieve the desired effect on him.			
	What I liked most about the course is when we			
	discussed adaptations, and also when we talked			
	about the narrative process and the elements,			
	participants and characteristics of a picture because			
	this is strongly connected to what directors and			
	cinematographers consider while making a movie.			
	What I would perhaps change about the course is			

	that the distribution of readings was a bit uneven; sometimes we had to read a lot for the next class, sometimes only a little. The readings were interesting, but occasionally it was difficult to fit the longer ones into my schedule while also having to prepare for my teaching practice. However, I did manage to solve this problem, and I enjoyed the classes.		
C1_S15	Before this course I had no idea how to really look at a picture especially paintings. I only saw what was before me and nothing more. I never looked for a deeper meaning or checked the details. I was only interested in the aesthetical aspect of the pictures whether I liked them or not. Now I know (at least) that are several ways to analyze a picture and what I really liked was that through this course pictures are very similar to literature for me. They have a story, are or can be intertextual; they refer to something that is outside of the pictures' world. Pictures can thought-provoking and we can imagine stories behind the picture, also we can make stories before and after the happenings of the pictures. I knew that visual object could be used for different means but I was not aware of these options. I really liked that we tried to analyze pictures and paintings during the seminars, although they were challenging in the beginning (at least for me). What was really useful about this was the discussion after. We listened to each other's ideas and a process emerged and that is when I learned a lot. I heard ideas about some pictures that I would have never thought on my own and these ideas were legit, so I had to think about them and maybe add my own ideas to it. Though I did not really talk during these sessions because I was afraid of what I say might be totally stupid but in the end I realized that pictures are alike literature in this aspect too. There are no right or wrong answers as long as I have an explanation that comess from the picture itself and from my own experience. What I would change is the amount of secondary sources that we need to read and not because of time but because it is really difficult to put the theory into practice and it seems easier to know what we talked about during the seminars.	social semiotic multimodal analysis	PICTURE ANALYSIS - DISCUSSIO NS
C1_S16	The course provided quite a new perspective on things. It gave a chance to learn to learn about how visual a compositions work, some expertise regarding how to analyse pictures. I'm a fan of linguistics, so I loved how we approached we from that angle. I also enjoyed when we were trying to	social semiotic multimodal analysis	BOOK DISCUSSIO NS

	practically approach things (e.g. when we had to			
	dissect a book ourselves). As for changing			
	anything, what comes to mind is the lack of big			
	picture – sometimes it was difficult to decide how			
	what we're doing know pairs up with everything			
	else.			
C1_S17	During this course I learnt a lot of new things.	social	PICTURE	
	Basically, though the topics we discussed often	semiotic	DISCUSSIO	
	seemed to be evident at the first sight, I realized	multimodal	NS	
	soon how many unknown aspects of a topic exists	analysis		
	and how good it is to learn about it in a structured		PICTURE	
	and organized way. For example, multimodality is		RESEARCH	
	present everywhere, many people -including me -			
	also use it unconsciously to achieve a desired effect,			
	but it was beneficial to learn about its theoretical			
	background, to become aware with the concept			
	itself and to examine its various forms. It was			
	picture discussions and learning about image-text			
	relations I liked the most during this course. I liked	image-text		
	the way we had to analyse different pictures at the	relations		
	beginning of some classes (I found the pictures			
	themselves also motivating), I truly enjoyed the			
	topic 'visual grammar' and the homework tasks			
	connected to it; I really took delight in searching for			
	pictures on the Internet. The thing I would change is			
	linked to this. As far as I remember, it was			
	originally planned to be done but it was not carried			
	out finally: in my opinion, it might have been more			
	beneficial to look at and discuss some of the			
	pictures we collected as a class, firstly to give us			
	feedback straightaway whether we got the point of			
	the task correctly, secondly, to let us see more -			
	expectedly interesting- examples that others			
	collected.			

## 2 Coding of Course 2 end-of-course questionnaire answers, 2018 spring

## Underlined - tasks

	1 What were your expectations before the course?	2 Which tasks did you enjoy the most? Why?	3 Which tasks did you enjoy the least? Why?	4 In what ways do you think the course has helped you learn something new?	5 What did you like about the course?	6 What would you change about the course?	FAVORED TOPICS	FAVORED TASKS
S1	I thought that we would improve our vocabulary with art-connected words, analyse pictures, and talk about different artists.	I enjoyed giving reviews and reflecting on my own works, because I think it's useful and this way I can learn a lot about my own improvement.	I don't say that I didn't enjoy it, but the visual analysis was hard for me first, because I've never done anything like this before.	I learned some useful expressions and phrases through visual art analysis. I learned how to give effective and enjoyable presentations (in the theme of art). I developed my skills in expressing myself properly by discussing different topics.	I liked the atmosphere of it, and actually I liked the writings we had to do, because this way I always reflected on my own work. I also really enjoyed going to museums.	I think the structure fell apart by the end of the semester, because we had to do lots of things on the last week, and it was really tiring (if you count all the other finals we had to do in other courses).		review writing reflection
S2	Visiting museums with English- speaking guides, analysing well-	<u>The Ludwig</u> <u>Museum visit</u> because outside activities like this are more	Visual analysis because it was an entirely different task than we previously did.	It merely helped me improve my critical thinking. It developed my vocabulary.	Its structure! I enjoyed when we watched YouTube videos or websites in connection with	I'd give more appointment for presentations.		exhibition visit

	known	efficient for me			the learning		
	paintings.	to think.		The warm and	material. They		
	punnings.	to unink.		friendly	provided me		
				environment	new points of		
				encouraged me	views.		
				to be able to	views.		
				speak more			
				confidently.			
<b>S</b> 3	The themes did	The museum	Maybe some	To be open to	Its structure,	A tighter, more	exhibition visit
50	resemble my	visits / tasks []	tasks of	new topics, be	most of the	even	entitoti visit
	preconceptions	One could use	discussion	brave when	tasks. It didn't	presentation	presentation
	(museum, art,	the previously	rewritings or	approaching	necessarily gave	schedule could	presentation
	interpretation)	established	summaries.	them.	me a fully new	be useful.	research tasks
	but were more	techniques	summares.	them.	perspective on	(Could help	researen tasks
	detailed and	while also	Although they	Appreciation	art but helped	maximizing the	
	branching than	discovering	are a bit	and its benefits	me with its tools	time available)	
	what I	something new.	frustrating, they	by seemingly	on how to	time available)	
	imagined.	something new.	do have a	ordinary	approach		
	iniugineu.	Definitely a	purpose in	processes (like	paintings (etc.),		
	I expected more	good break from	language	looking at a	what to look for		
	vocabulary	traditional	learning. Not	painting).	where and how.		
	tasks and/or	lectures.	everything can	Visual analysis,	where and now.		
	group tasks.	lectures.	be always 100%	multimodality,			
	group tasks.	Presentation and	fun.	etc.			
	Definitely a bit	research tasks	iun.	ete.			
	more homework	(salience,		Organizing your			
	(like smaller but	intertextuality)		work in a tight			
	more frequent	enabled to do		and cohesive			
	tasks) [] This is	guided		way.			
	not a negative	individual		way.			
	point, number	research,					
	seems balanced	present it. Made					
	enough.	the class more					
	chough.	bonded.					
<b>S4</b>	I like Nora &	Write about the	I couldn't tell	Nora's ways of	Clear	Nothing to	review writing
	Nora's course	experience and	since I didn't do	organizing of	instructions-	change. Just	
	last semester. I	reflect after	all the tasks.	the course	Well-planned	when the day	
	would definitely	museum and		inspires me a	course contents	we are visiting	
	join if I have	gallery visits.		lot. The ways of	and pace.	Deak 17	
	John In Thave	Surry violto.		10t. The ways of	una pace.	Doux 17	1

	any chance,	I'm doing this		finding learning	Various kinds of	Galleyr, there's	
	though I'm not	all the time. I		sources about		another very	
		wonder how to			course activities.	nice exhibition	
	fully			art.			
	participated in	improve my		A / 11 T	Art related.	Európa Feszivál	
	the course this	language skills		Actually I	Every activity in	– Vizuális	
	semester. When	through art		gained so many	class and after	Kultúra OKTV	
	I heard that "it's	activities and		new things in	class are	Kiállítás. The	
	about	what actually do		every class. I'm	organized and	art works made	
	museums" I	I get from		browsing	reflective way.	by high school	
	expect to learn	visiting art		through my		students in	
	some	exhibitions.		notes and		Hungary are so	
	museology, how			amazed at the		amazing! They	
	to analyze art			abundant		are so	
	works, how to			contents of each		professional.	
	write art work			class.		I'm very curious	
	labels, and the					about the art	
	experience					education on	
	about art					those high	
	exhibitions.					school. Hope I	
						can have a	
						chance to visit	
						and talk with	
						the students and	
						art teacher.	
<b>S</b> 5	I expected a lot	I enjoyed	Actually, I	I learned to	I liked that even	More	exhibition visit
	of talking about	visiting	enjoyed all of	approach visual	though it was	transparent	
	artworks,	museums the	the tasks.	art in a more	the last class on	online	
	discussions,	most. Although		sophisticated	my very busy	communication	
	disputes. I also	I'm interested in		way. I learned	day, it still	and a clearer	
	expected a	art, I barely		the word	managed to	syllabus.	
	deeper insight	have time (and I		"salience" for a	make me feel	•	
	into the world	barely make the		lifetime.	motivated.		
	of art.	effort) to visit					
		an exhibition.					
<b>S6</b>	I was actually	I enjoyed the	I didn't like the	A new approach	I liked the tasks	The time slot. It	exhibition visit
	expecting a	museum visit	Mirror of Venus	to seeing art and	and the general	was late in the	learning journal
	more "boring"	very much and	task where we	looking at art.	atmosphere of	afternoon for	
	approach,	putting together	had to write a	6	the class as well	me after a really	
	reading formal	the learning	sort of		as the	long day.	
	reading formal	<u>ine learning</u>	5011 01		us the	iong day.	1

	texts from	journal, and	synthesis. This	Teaching,	interactive and		
	books or	preparing my	kind of task is	learning and	open-minded		
	something	assignments in a	not really	presentation	methods		
	similar.	way to make	enjoyable for	methods.	compared to		
	siiiiiai.	them	me personally	memous.	other, more		
		presentable for	and I don't see		formal classes.		
		the learning	so much the		Tormar classes.		
		journal.	point of				
		journai.	combining and				
			mashing text				
			together like				
			this. Also,				
			maybe I slightly				
			misinterpreted				
			the task, I am				
			not really sure.				
<b>S7</b>	I was a bit	I enjoyed the	As I mentioned	salience	Creativity,	Different	research tasks
57	afraid to be	two research	before, the only	intertextuality	freedom,	classroom for	research tasks
	honest. At first	tasks the most –	problem I had	wide scope of	equality and	sure, where	
	the course	and also the	was in research	art	respect. Sound	everyone can	
	seemed way	least. I might	and also the	art	cliché, but I	see the	
	more difficult	have some	presentations. I	When I mention	don't	projections	
	than it was,	hidden	enjoyed the	salience, I don't	experience it in	comfortably.	
	requiring tons of	perfectionist	freedom we got	just mean the	every course. I	Also maybe a	
	work and	tendencies, so it	with the tasks,	word itself,	was also very	constantly	
	research. But at	was a nuisance	but too much	although it's	light but serious	updated excel	
	the same time, it	choosing and	options and	always great to	at the same	sheet, where we	
	was also	selecting from	possibilities	be able to	time, and I	(as well as the	
	promising,	all those	make it a bit	articulate what	personally adore	professor) can	
	providing	pictures I found.	stressful.	one sees. But I	constructive	see which tasks	
	development in	But all jokes	Although we	also pay more	criticism, which	are ready, which	
	some (if not	aside, I really	had verbal	attention to it	was also	are not, what are	
	even just	liked that we	guidelines, we	everywhere.	present.	the next ones	
	language) areas.	could	didn't have		-	(though it was	
	I was also not	investigate and	"artistic" ones,	I've seen it a		already pretty	
	really interested	present our own	which is	lot, but I was		much the same	
	in art (not like	take n	eventually good,	never forced to		what you have	
	that changed	everything -	but I felt lost	look into it or		done, but	
	drastically), but		many times not			sometimes I still	

I feel like my	while also	being used to	think about it	managed to get	
eyes opened up	learning.	tasks like these.	more, so my	confused, so it	
about it. I was	-		superficial	might be a	
hesitating			knowledge	personal	
between this			deepened.	deficiency).	
and another			_	-	
course which			The concept of		
seemed less			art has been		
work, but for			entirely		
that exact			restructured for		
reason I chose			me, and now I		
this one.			see how		
			language, too		
			can be used as a		
			form of art.		

## 3 Sample coding of Course 3 end-of-course questionnaire answers, 2018 autumn

## <u>Underlined</u> - tasks

	1 What were your expectations before the course?	2 Which tasks did you enjoy the most? Why?	3 Which tasks did you enjoy the least? Why?	4 In what ways do you think the course has helped you learn something new?	5 In what ways have the exhibition visits contributed to your learning?	6 What did you like about the course?	7 What would you change about the course?	FAVORED TOPICS	FAVORED TASKS
<b>S1</b>	I thought we	I enjoyed <u>the</u>	I didn't really	I learned	I know what	I liked the	Maybe		picture
	will talk about	<u>tasks when</u>	enjoy writing	many new	to pay	material – all	helping us to		analysis 🛛
	picture and	we learned	the museum	things: visual	attention to,	of them,	understand		description
	learn how to	salience the	reviews	grammar for	what to focus	except for	certain texts -		tasks
	make	most, because	because it was	example was	on, I can be	some difficult	which were		
	meaning	they were fun	much more	useful, the	much more	texts. And	complex and		
	through them.	to me, to	difficult for	importance	conscious	your behavior	difficult to		
		realize quite	me to reflect	and relevance	about	towards us,	figure out the		

		obvious	on my	of picture	exhibitions	VOUR	most	
		things that I	on my experiences	books and	and evaluate	your acceptance	important	
		haven't paid	than I	how to	them.	and	things.	
		attention to	expected.	behave in a	uleni.	understanding	unings.	
		before. I	However, I	museum –		us and our		
		always	felt it was	what to focus		problem, you		
		enjoyed when	useful for me.	on and now I		could		
		we analyzed	userui ioi ille.	think of life as		encourage us		
		paintings,		different		more to do		
		because I		modes are		our best with		
		usually feel		playing part		this attitude		
		that I		in each of my		than being too		
		understand		interactions.		strict.		
		the surface		interactions.		sulci.		
		but now I						
		learned how						
		to go a bit						
		-						
<b>S2</b>	I wanted to	deeper. I enjoyed the	For me	I learnt a new	I've already	I loved it. It	For teacher	exhibition
52	get to know a	exhibition	making	perspective of	mentioned it,	was well-	trainees in 5 th	visit
	new field of	visits and the	detailed notes	looking at	but they were	structured.	or $6^{th}$ years	VISIC
	applied	review	was less	things, and	useful	well-thought,	the amount of	review
	linguistics,	writing tasks	enjoyable, but	most	because I	absolutely	assignments	writing
	which is	the most	it was quite	importantly I	could apply	complex and	was a int	witting
	closer to my	because I	useful so I am	got tools to	what we'd	fulfilling	overwhelming	
	interest and	could use my	glad I had to	help me to	learnt in class.	course. I	, buy you are	
	also	fresh	do it.	explain them.	It was an	really feel the	really	
	applicable in	knowledge in	The in-class	I got help	amazing	development.	generous and	
	the ESL	this topic, and	test was quite	with ideas in	experience. I	I've become	accepting,	
	classroom. I	I got feedback	hard, because	teaching more	might have	more.	really human-	
	was very	on it. I also	understanding	interestingly.	not gone to	more.	like.	
	excited to	enjoyed	and	I got some	the Freud,		inco.	
	work with	reading and	recognizing is	advice on the	Bacon			
1	visuals.	watching the	one thing,	usage of	exhibition on			
	, iouuio.	homework	using terms is	comics in	my own.			
		articles and	another.	teaching and				
1		videos. They	anouror.	learning. I got				
		were pretty		experience in				
		informative		writing a				
L	I	mormative		witting a				

		and easy to digest.		review what I've never done before. I've learnt a lot of new expressions, terms, views, and also sources where I can explore this topic.				
S3	I honestly had no ideas based on the title; I could imagine everything from hardcore linguistics to looking at picture the whole time.	I enjoyed the <u>picture</u> <u>research tasks</u> and the <u>personal</u> <u>writing tasks</u> . I also liked when we <u>analyzed</u> <u>pictures</u> during the lesson without strict rules.	Some of the readings were very complicated for me, so reading these and making notes about them.	How to look at pictures in a different way, how important visual things are in our age and what small details can influence our opinion about visual sources. These were new for me and I already see things differently around me.	Both exhibitions were ones that I wouldn't have visited by myself, so I have seen new things. The one with the comics opened the world of comics before me because I have never really read comics before. The Bacon exhibition was also something new and made me thing about exhibitions in general in a different way.	That we could express ourselves freely and that you communicate d a lot with us and answered quickly. The personal help and feedback meant a lot too. I appreciated that we went to museums and did something outside the university.	The readings were too much for me, especially when I was doing my teaching practice. Sometimes I spent 3-4 hours with readings and taking notes and other exercises and doing this amount every week was too much just for one course, next to my other 13. The readings, however, were interesting so maybe reading only	research tasks writing tasks picture analysis description tasks

<u>S4</u>	To get to know how to better use visual sources in a classroom.	I <u>enjoyed the</u> <u>museum visits</u> and <u>reviews</u> , during my university studies before I didn't have any kind of tasks like this and it was refreshing.		I helped me to organize and analyze visual elements to be used for teaching.		I liked the open-minded discussions and the museum visits.	the 4-5 most important pages would have been enough. Only the time of the start of the lesson.	exhibition visit review writing
85	It is hard to define. I thought something with reading books and discuss its narratives. To be honest, I didn't know what to expect. The title itself was interesting for me.	Maybe the <u>museums</u> <u>visits</u> , because I could feel the gist of the whole aim of the course. When <u>you</u> <u>were showing</u> <u>us pictures</u> <u>and you</u> <u>described it</u> <u>was also fine</u> to listen and learn.	I don't think I could write anything. That's rare! Every task had a logical aim and was necessary to do, that's why.	Visual grammar Analysing pictures Put the theories into practice How to teach it to the students Typography	I could analyse the picture in a more in-depth way, maybe I could feel that I have more authenticity towards the exhibitions.	The tasks which were hard enough, the various exhibition visiting opportunities.	It started too late. I was sleepy.	exhibition visit description tasks
<b>S</b> 6	I expected that we'' work with pictures, analyse them and talk about them.	When we worked with salience. I loved that task, I found it very interesting. I haven't done	Working with cartoons. I am not that cartoon person so it's simply about my feelings in connection	Talking about pictures Talking about and using typography, which can be important	I didn't like the cartoon exhibition, but I've mentioned the reason why. I couldn't take	The topic during the whole seminar, I think it was very well composed. And as I said,	The many works to hand in! They are too much even if they're interesting.	description tasks

		a		1.4	mant in the	T 1		1
		anything like	with the topic.	later in my	part in the	I love		
		that before.	That's why I	studies	second one.	working with		
		The reason	didn't really	How to write		pictures. I		
		why I loved it	like the	a literature		also liked that		
		was that I	museum visit	review		we were		
		love working	about			never directly		
		with pictures	cartoons. I	I general I		asked about		
		of any kind	don't like	found the		the		
		because I	them.	course very		homework,		
		always have		interesting		because		
		thoughts		and we learnt		sometimes I		
		about it and I		thousands of		cannot give		
		can't say		new things,		an answer		
		anything		which I don't		even if I have		
		wrong.		mind if I		done the task.		
				won't use,				
				because it was				
				interesting				
				during				
				learning.				
<b>S7</b>	Му	I enjoyed the	I did not	I've learnt to	Practically, it	I liked the	I would use	description
	expectations	picture review	enjoy some of	look at	helped us to	atmosphere of	less	tasks
	were more or	tasks and the	the reading	pictures,	see theory in	the classes.	readings/tasks	
	less what we	visits in the	tasks, because	images and	art. We could		what students	exhibition
	met on the	museums.	I expected	signs from	experience it		have to fulfill	visit
	course. We've	They were	something	another point	and think		from week to	
	got a broader	really worth	more specific	of view,	more about		week, or give	
	view and	the time and	or to acquire	which I really	the theory,		a clear picture	
	knowledge on	even the	knowledge on	enjoy. It gave	even develop		of it in the	
	how to view a	money. What	some exact	me a new	new thoughts		beginning,	
	picture,	I regret is that	topic, what I	perspective	in relation.		because it	
	learned a new	we didn't	mean by this	what I can use			helps us to	
	perspective,	have more	is it would	in my life, for			plan how we	
	that was it,	time to go	have been	example to			can deal with	
	actually.	into more	better to read	put together			time-	
	-	details.	some texts	the puzzle's			consuming	
			which longer	pieces when I			projects as	
			and have				well.	
							Anyway, I	
	· · · · ·	into more	better to read some texts which longer	put together the puzzle's			time- consuming projects as	

S8	I had absolutely no idea, only hoped that picture analysis might come up. I hoped that something films, pictures, paintings will happen.	The <u>picture</u> and painting analysis as that is something that is based on logic and makes my mind work like a puzzle.	topics in a more detailed way. As from the introductions I didn't get a clear picture sometimes it mixed up my thoughts. I didn't like watching the videos on YouTube. They weren't easy to understand and I found them boring.	communicatio ns, as well. When I think about my future lessons, I plan to build in some of these aspects. I have learned how pictures achieve salience, how connection is raised between written texts and images and how web pages can make meaning. What we have done through the course has given me a lot and I would really like to work like this with movies and series as well. Comic books	I liked the second exhibition better; I really think that those paintings contained multimodal meanings. We could really see what we have learnt about. I did not as much like the first one, somehow comics are not very close to me.	I liked the theme very much, it is a modern, useful and very important topic. I liked that I contained so many visuals.	liked it much. Thank you! There was an awful lot to do. To many stuff for home, I wish more work was done during courses and much more less at home. People at the 5 th year and in the year of the TDK just do not have enough time to do as many homework and readings.	picture analysis Ddescription tasks
07	comparing and viewing movies or pictures I'm	visits because they allowed us to get out of the classroom.	texts required for lessons, as they were very complex and	conic books can and will be used as a learning tool. The Freud family was	500 4.	welcoming and friendly attitude.	reduce the number of tasks, but make them more	visit presentations

510	not sure by this point.	Presentations you have done in the first few lessons, because they explained the vibe of this whole class and looked at things from a different perspective.	professional. Nevertheless, I understand their importance and admit that I am a lazy pig.	even bigger and more successful that I thought. Museum informational descriptions are more difficult to create than I thought. I don't think I'll ever forget the word "salience"		Its difficulty (love-hate relationship) Its originality, uniqueness as compared to other courses, it contained a lot of new information.	challenging. It might be just me, but it brings more satisfaction when I finish a 2/hour projects, whereas I do not even want to bother starting a 20- minute one.	description
S10	I expected mostly picture analysis tasks and seeing projects, movies and movie posters to take into class.	The one when we had to bring a <u>picture and</u> <u>describe it</u> . It was something I could use later on.	Review writing and writing the glossaries. I didn't like them that much because normally I don't take notes while reading (only some on the margins, e.g. key words) because it is too time- consuming.	Picture analysis – I haven't done this before. Learning about typography. Learning about comics Learning about labels.	I learnt new things e.g. about comics and also I saw two examples of using museums visits for educational purposes.	That you were very helpful and interested in our opinion.	The amount of literature and tasks. For me it was too much at some times and I had to prepare twice as much as for any other courses. Sometimes it was bad for the quality of my work although I liked the topics.	description tasks
<b>S11</b>	The title of the course was really eye-catching for me. I'm a	I really enjoyed the <u>picture</u> <u>research</u> <u>tasks</u> . I spent	Reading theoretical background and understand it	I've learned to be more open-minded to new impulses	They broaded my knowledge (both personal	It was very motivating from me to watch things and life itself	Maybe less theory, but I know that those are important to	research tasks

	• 1	1 1.1.4	1.41 1.4	T2 1 1	1 1, 1	•	1	1	1
	visual person	hours with the	was a little bit	I've learned	and cultural	in a more	have an		
	that's why I	selection of	difficult me.	to watch	knowledge)	abstract	overall view		
	hope that	the pictures	But we talked	everything	It was really	manner	and		
	during the	because I	about the	with a	useful to put	I liked the	understanding		
	course I could	started to	most difficult	different	the different	atmosphere	of the		
	do my best.	analyze that I	terms in class	manner	theories and	and that we	course's		
		found	so it was	I've learn to	terms into	could share	topics		
		mentally. So	useful.	think in a	context	our personal			
		the things that		more abstract		opinion with			
		we learned		way		each other			
		made me		2		and with the			
		watch and				teacher			
		think in an							
		absolutely							
		different way.							
S12	I was the	The two	Reading	Salience	_	_	-		exhibition
512	word	exhibition	research and	Multimodal					visit
	"narratives"	visits, we had	studies.	approach to					VIDIC
	that made me	the	Multimodality	educative					
	sign up for	opportunity to	is hard to get	books (and all					
	this course. I	use the	a grip on, and	books (and an books)					
	have expected	acquired	these texts	Museum					
	literary	knowledge in	were highly	visits are cool					
	theory.	practice.	theoretical.	and I am					
	Nevertheless,	practice.							
	,		Also, we got	going to bring					
	I do not mind		too much	my students					
	my decision		tasks, but	to exhibitions					
	at all.		keeping in	as well					
			mind that you						
			were flexible						
			with the						
			deadlines, it is						
			okay.						

# 4 Sample image descriptions written by students

Course 1 Student 1 Description 1	Comments
They are collecting apples from a tree. My first	Narrative description.
impression is that it's apple, could be some other	Follows guiding questions.
fruit. but because of the baskets I would say apple.	
The picture is quite old because the clothes people	
are wearing are old-fashioned. It is somewhere on the	
countryside since there are no buildings.	
Course 1 Student 1 Description 2	Comments
There is a giant wolf in the picture, who looks very	Use of some semiotic concepts: colours,
scary and hungry and a small person in a red hood is	organization of characters.
standing in front of it. As I know the story of Little	
Red Riding Hood, I know it must be her meeting the	
wolf in the forest, and I also know the wolf is going	
to eat her.	
The organization of the characters makes it obvious	
that the girl is in danger as she is smaller than the	
wolf who also somehow is standing over her.	
The wolf and the background are all black or darker	
that also makes the wolf scarier while the girl is the	
only one who is red, more colored – that makes me	
think that she is the good character in the story.	
Course 1 Student 1 Description 3	Comments
The people in this picture are watching their own	Detailed description.
reflection in the water. They are probably from the	Intertextual references.
ancient Greek ages and they are watching themselves	
as they find themselves beautiful. They are probably	
fall in love with themselves and trying to be as close	
as they can to their reflection.	
They are wearing typical antique clothes and their	
hairstyles are also typical of ancient Greek culture.	
They are watching their reflection which reminds of	
the story of Narcissus – his story makes me think that	
they are watching themselves because they find	
themselves the most beautiful. Some of them are	
almost falling into the water that is why I think they	
are trying to be closer to it.	
The background is quite empty while the clothes of	
people are colourful.	
Course 1 Student 1 Description 4	Comments
In the picture I can see two rocketships or planes.	Simply narrative description.
In the picture real see two rocketships of planes.	
The one on the left is probably the main character's	Reference to comics, characters and symbols.
	Reference to comics, characters and symbols.
The one on the left is probably the main character's	Reference to comics, characters and symbols.
The one on the left is probably the main character's rocketship. This picture must be part of a comic book	Reference to comics, characters and symbols.

Also, the drawing itself is really similar to comics I	
have seen.	
The rocketship on the left must belong to some kind	
of nation or they might be the police or sheriff	
because the ship has a star on it. Or they just belong	
to a community whose symbol is this star. I cannot	
see how many people is in the rocketship, I thought	
two and one of them pushed the fire control and that'	
why they shoot the other rocketship. They could be	
in a fight, the other rocketship might belong to some	
criminals. The shooting might also be an accident as	
the text implies that the speaker is surprised that	
pressing the control caused rackets blazing.	

Course 1 Student 2 Description 1	Comments
In this picture we can see four people picking some sort of fruit. Based on the picture only, I would say that they are picking apples, but I would need more information about the picture to be sure. Based on the colours of the picture it is fall, which would also support the idea of the apples. We can see one man and three women but also a horse ride in the background as well.	Well-structured description. Follows guiding questions. No use of analytical concepts except for colours.
Course 1 Student 2 Description 2	Comments
There is a big dark wolf-like creature looking at a much smaller person in a red cape with a hood. Everything is black and grey in the picture except for the wolf's eye and mouth and the small person. Based on the colours, the artist is implying that the picture is a representation of the Little Red Riding Hood. Since everything else is dark and the small person is wearing red the viewer immediately think s of the tale they know. So as a result the viewer assumes that the big creature is a scary wolf who wants to eat the little girl. This is also based on the visual weight of the picture since the wolf has a much bigger salience than the person. The fact that the wolf is dark and only its mouth and eye is light also implies how scary it is.	Well-structured description. Use of semiotic concepts: colours, visual weight, salience. The meaning of salience is clear, but wrong use of the word – should be 'salient'.
Course 1 Student 2 Description 3	Comments
There are ten women in the picture around a small pond. All of them except for one is looking into the water where we can see their reflections. The setting is similar to a desert of some sort with some hills.	Well-structured description: participants, setting, composition. The word 'salient' used correctly here.

The salient part of the picture is the third woman from the left, because she is the only one who is standing which makes her stand out from the other ones. In addition, the colour of her dress is light blue which also makes her stand out. Within the big narrative of the picture, there are also smaller narrative structures, which are action processes here. We can see some of them placing their hands on the others or bending forward etc. Since there are ten women in the picture, there are ten different gazes as well, which create different relationships in the picture. The picture can be a reference to the story of Narcissus, if we have the background knowledge about it, because the women are looking at their own reflections in the water. The one woman who isn't looking at the water is more of a religious reference based on her body position. <b>Course 1 Student 2 Description 4</b> On the left side of the picture I can see a (possibly) military-style plane which is shooting a rocket at	Technical terminology: narrative structures, action processes, gazes.         Intertextual reference.         Øutority         Øuto
Initially-style plane which is shooting a focket at another similar plane, on the right side of the picture. I can see the smoke from under the left plane's wings, which indicates that the rocket has just been fired. It is also indicated with the speech bubble above the plane, which gives me some extra information about the situation in the picture. I can also see that the other plane is already in flames with the word: WHAAM! written above it in capital letters and with an exclamation mark, because it indicates the sound of the explosion. Because of all the above mentioned information I would assume that this picture is from an American- style comic book, and its theme or story is possibly related to a war situation. The picture also has a certain colour-style because the whole picture has got kind of a grey-tint, but the words are in yellow the the flames are red.	Some use of semiotic concepts. Reference to comics and speech bubbles. Deductive description.
Course 3 Student 1 Description 1	Comments
Turner's "Twilight over the Waters" is about light and shadows, about the past and the present and about eternity. I chose it because I love the colours Turner used, and also because the painting evoked some memories. Turner depicted life in a way I could never do, though in a way I also see it.	Personal response and reflection. Simple words used.

Course 3 Student 1 Description 2	Comments
Turner's Twilight over the Waters	Semiotic concepts used in description.
I talking about image-text relation in case of a	
painting and its title is possible then the two	
modalities expand and enhance each other. The	
vertical line, the whiteness in the water is a salient	
element in the painting. The peaceful scenery is full	
of life and movement in the lower part of the image	
due to the nature of the water. the horizontal line, that	
livides the water from the sky is very clear and	
precise, probably even symbolic. The colours	
contrast each other, the water is depicted in dark	
nues, whereas the sky in airy light nuances. The	
lichotomy of the dark and light seems to be present	
in the painting, through the darkness is beautifully	
softened by the ray of the setting sun.	
Course 3 Student 2 Description 1	Comments
Honestly, I don't know. It is a perfect example of an	Reflections and personal response.
absurd work, it might not have something exact	Flow of ideas.
behind it, it is only showing some kind of emotion	
through colours and lines. I believe it is about a	
moment, when everything is a little chaotic, and	
crowded, and tiring, but it is still beautiful together,	
and somehow, as a complex picture, also calming.	
I chose it because I like Kandinsky and his work of	
absurd, I like the idea of absurd, and I get always	
really nervous when I have to choose something I	
really like, and since nothing came to my mind, I	
went through my notes and found this work. (The	
name of it.)	
Since I found a note about this painting, there must	
be a story as well. On my first days of Erasmus (in	
France), the first exhibition I went to was	
Kandinsky's. And I took notes of all the works I truly	
enjoyed. And therefore, all his works remind me of	
my time in France and all the great mixture of	
emotions come back.	
Course 3 Student 2 Description 2	Comments
The "Csellózó nő" is an oil painting by Róbert	Well-structured description with use of
Berényi, a Hungarian painter, who captured his wife	-
while playing the cello. There is the woman in front	semiotic concepts: look's direction (gaze),
of a dark background looking at her own movements,	salience, colours.
offering the viewer a possibility to follow her look's	

direction as well. Her bright skin's salience attracts	
the attention making her and her feelings - while	
experiencing the moment - the most important	
element of this painting.	
The contrast of the red and white colors create the	
image of this woman being the living example of	
beauty - could refer to snow white - and her beauty	
lies in her playing the instrument. All her emotions	
are reflected on music and what music makes her	
experience.	
Her posture and beauty also display the painter's	
emotions towards the girl, love, music and beauty are	
the main themes of this painting.	

#### APPENDIX H: Data collection instruments in Case study 2

#### 1 Course 2 Post-visit task: Essay task

Deák 17 Gallery: Ata Kandó Photography Exhibition

2018 Spring

## ATA KANDÓ PHOTOGRAPHY EXHIBITION WRITING TASK

Write an essay about the visit to Deák 17 Gallery. In your essay, discuss the following topics.

- What were your expectations before the visit?
- Briefly reflect on your favourite artwork at the exhibition by discussing what it depicts and why you have chosen it. Consider the visual grammar, the socio-cultural and intertextual aspects of the chosen artwork.
- Would you like to participate in other visits in future courses? If yes, why? If no, why not?

Write your essay in 500-600 words.

#### 2 End-of-course questionnaire: Course 2

Content-Based Language Development: Visual Arts and Museum Texts Feedback Sheet / 15th May 2018

Please answer the questions below about the course. Note that this feedback sheet is anonymous.

1. What were your expectations before the course?

2. Which tasks did you enjoy the most? Why?

3. Which tasks did you enjoy the least? Why?

4. In what ways do you think the course has helped you learn something new? Specify at least three new things you have learned during the course.

5. What did you like about the course?

6. What would you change about the course?

#### 3 Course 3 exhibition visit questions

Bacon, Freund and the Painting of the London School Hungarian National Gallery November 2018 Making Meaning with Visual Narratives

#### Narrative

How does the whole exhibition construe a narrative? Which painting represents the most memorable narrative for you?

• How does it achieve this effect?

#### Multimodality

What makes the exhibition a multimodal experience?

How does the multimodal aspect of the exhibition influence the meaning potential of the artworks? What effect did the interplay of various semiotic resources have on the viewers?

How does a visit like this encourage the understanding of a multimodal approach to narratives?

#### Learning

How does the exhibition facilitate learning and knowledge-building in the museum? What resources are available?

What use of language is made in the exhibition?

How could you make the written texts more effective in the exhibition?

#### Looking

Remember to focus on the visual aspects of the paintings.

First, enjoy them. And then, observe then.

Think about some aspects of visual grammar

- Narrative structure: gazes, vectors
- Contact, Distance, Point of view
  - o demand, offer, close up, angles, involvement, position of the viewer
- Information value: placement of elements
- Framing, layout, composition
- Salience: size, colour

#### Some questions to help you look

- 1. Where do you look initially?
- 2. What is represented?
- 3. How realistic is the image?
- 4. How does this image engage you?
- 5. How do all the elements combine together to make a coherent visual text?

#### 4 End-of-course questionnaire: Course 3, 2018 autumn

Content-Based Language Development: Visual Arts and Museum Texts Feedback Sheet / 15th May 2018

Please answer the questions below about the course. Note that this feedback sheet is anonymous.

1. What were your expectations before the course?

2. Which tasks did you enjoy the most? Why?

3. Which tasks did you enjoy the least? Why?

4. In what ways do you think the course has helped you learn something new? Specify at least three new things you have learned during the course.

5. In what ways have the exhibition visits contributed to your learning?

6. What did you like about the course?

7. What would you change about the course?

### APPENDIX I: Coding of data in Case study 2

# 1 Research question 1: How can the students' experiences in museums be characterized before and after the class visits? What did the students value in these visits?

Student	Student feedback	Codes	Themes	LCT codes
S1	I didn't really enjoy writing the museum reviews because it was much more difficult for me to reflect on my experiences than I expected. However, I felt it was useful for me.	review writing usefulness	WRITING PERSONAL DEVELOPMENT	ER-, SR+
S1	I learned many new things: visual grammar for example was useful, the importance and relevance of picture books and how to behave in a museum – what to focus on and now I think of life as different modes are playing part in each of my interactions.	multimodal perspective museum behavior	MULTIMODAL ANALYSIS PERSONAL DEVELOPMENT	ER+, SR+
			NEW PERSPECTIVE	
S1	I know what to pay attention to, what to focus on, I can be much more conscious about exhibitions and evaluate them	multimodal perspective	MULTIMODAL ANALYSIS	ER+, SR+
		new knowledge	PERSONAL DEVELOPMENT	
<u>\$2</u>	I enjoyed the exhibition visits and the review writing tasks the most because I could use my fresh knowledge in this topic,	review writing	WRITING	ER+, SR+
	and I got feedback on it.	new knowledge feedback	ENACTMENT OF THEORIES	
			PERSONAL DEVELOPMENT	

From descriptive coding to LCT specialization coding in the students' responses in the end-of-course questionnaire.

			PEDAGOGY	
S2	I've already mentioned it, but they were useful because I could apply what we'd learnt in class. It was an amazing experience. I might have not gone to the Freud, Bacon exhibition on my own.	usefulness language and learning in museums	PERSONAL DEVELOPMENT ENACTMENT OF THEORIES	ER+, SR+
S3	I appreciated that we went to museums and did something outside the university.	language and learning in museums	MUSEUM VALUE	ER+, SR+
\$3	Both exhibitions were ones that I wouldn't have visited by myself, so I have seen new things. The one with the comics opened the world of comics before me because I have never really read comics before. The Bacon exhibition was also something new and made me think about exhibitions in general in a different way.	language and learning in museums new knowledge usefulness	MUSEUM VALUE NEW PERSPECTIVES PERSONAL DEVELOPMENT	ER+, SR+
S4	I enjoyed the museum visits and reviews, during my university studies before I didn't have any kind of tasks like this and it was refreshing.	language and learning in museums review writing novelty	MUSEUM VALUE NEW PERSPECTIVES	ER+, SR+
S5	I could analyse the picture in a more in-depth way, maybe I could feel that I have more authenticity towards the exhibitions.	visual grammar, image-text relations new knowledge	WRITING MULTIMODAL ANALYSIS PERSONAL DEVELOPMENT	ER+, SR+
\$5	Maybe the museums visits, because I could feel the gist of the whole aim of the course. When you were showing us pictures and you described it was also fine to listen and learn.	language and learning in museums visual grammar	MUSEUM VALUE MULITMODAL ANALYSIS	ER+, SR+
\$6	Working with cartoons. I am not that cartoon person so it's simply about my feelings in connection with the topic. That's why I didn't really like the museum visit about cartoons. I don't like them.	personal perspective	MULTIMODAL ANALYIS MUSEUM VALUE	ER-, SR+
S6	I didn't like the cartoon exhibition, but I've mentioned the reason why. I couldn't take part in the second one.	learning in museums	MUSEUM VALUE	ER-, SR+

S7	I enjoyed the picture review tasks and the visits in the museums. They were really worth the time and even the	review writing	WRITING	ER+, SR+
	money. What I regret is that we didn't have more time to go into more details.	learning in museums	MUSEUM VALUE	
S7	Practically, it helped us to see theory in art. We could experience it and think more about the theory, even develop	enactment of theories	ENACTMENT OF THEORIES	ER+, SR+
	new thoughts in relation.	new knowledge	PERSONAL DEVELOPMENT	
S8	I liked the second exhibition better; I really think that those paintings contained multimodal meanings. We could really see what we have learnt about. I did not as much like the first	multimodal perspectives	MULTIMODAL ANALYSIS	ER+, SR+
	one, somehow comics are not very close to me.	language and learning in museums	ENACTMENT OF THEORIES	
S9	Comic books can and will be used as a learning tool. The Freud family was even bigger and more successful that I thought. Museum informational descriptions are more difficult	visual grammar, image-text relations	MULTIMODAL ANALYSIS	ER+, SR+
	to create than I thought. I don't think I'll ever forget the word "salience."	language in museums	MUSEUM VALUE	
S9	Museum visits because they allowed us to get out of the classroom.	learning in museums	MUSEM VALUE	ER-, SR+
S10	I learnt new things e.g., about comics and also I saw two examples of using museums visits for educational purposes.	language and learning in museums	MUSEUM VALUE	ER+, SR+
		new knowledge	PERSONAL DEVELOPMENT	
S11	They broadened my knowledge (both personal and cultural knowledge).	new knowledge	PERSONAL DEVELOPMENT	ER+, SR+
	It was really useful to put the different theories and terms into context.	enactment of theories	ENACTMENT OF THEORIES	
S12	The two exhibition visits, we had the opportunity to use the acquired knowledge in practice.	learning in museums	PERSONAL DEVELOPMENT	ER+, SR+
	(tasks most liked)	enactment of theories	ENACTMENT OF THEORIES	
S12	Museum visits are cool and I am going to bring my students to exhibitions as well.	learning in museums	MUSEUM VALUE	ER-, SR+
D				

2 Research question 2: What kind of tasks and processes contribute to the students' multimodal learning in the museum?

Student	Student feedback	Codes	Themes	Related course topic & set reading	Related task	TLC stage
S1	I didn't really enjoy writing the museum reviews because it was much more difficult for me to reflect on my experiences than I expected. However, I felt it was useful for me.	review writing usefulness	[WRITING] PERSONAL DEVELOPM ENT	Review writing	Review writing	Independent Construction
S1	I learned many new things: visual grammar for example was useful, the importance and relevance of picture books and how to behave in a museum – what to focus on and now I think of life as different modes are playing part in each of my interactions.	multimoda l perspectiv e museum behavior	SOCIAL SEMIOTIC APPROACH PERSONAL DEVELOPM ENT NEW PERSPECTIV E	Social semiotic multimodal theory	Vocabulary building Multimodal reading practice Guided discussions about the area of study Description tasks Exhibition visit guiding questions	Field Building Deconstruction Guided Practice (in the museum)
S2	I enjoyed the exhibition visits and the review writing tasks the most because I could use my fresh knowledge in this topic, and I got feedback on it.	review writing new knowledge feedback	[WRITING] ENACTMEN T OF THEORIES PERSONAL DEVELOPM ENT [PEDAGOGY ]	Review writing	Review writing	Independent Construction
82	I've already mentioned it, but they were useful because I could apply what we'd learnt in class. It was an amazing experience. I might have not	usefulness language and	PERSONAL DEVELOPM ENT	Social semiotic multimodal theory	Multimodal reading practice	Field Building Deconstruction

	gone to the Freud, Bacon exhibition on my own.	learning in museums	ENACTMEN T OF THEORIES	Language and learning in museums	Guided discussions about the area of study Description tasks Research tasks Exhibition visit guiding questions	Guided Practice (in the museum)
S4	I enjoyed the museum visits and reviews, during my university studies before I didn't have any kind of tasks like this and it was refreshing.	review writing novelty	MUSEUM VALUE	Review writing	Review writing	Independent Construction
\$5	I could analyse the picture in a more in-depth way, maybe I could feel that I have more authenticity towards the exhibitions.	visual grammar, image-text relations	MULTIMOD AL ANALYSIS	Social semiotic multimodal theory	Guided discussions about the area of study Description tasks Research tasks	Field Building Deconstruction
S7	Practically, it helped us to see theory in art. We could experience it and think more about the theory, even develop new thoughts in relation.	enactment of theories	ENACTMEN T OF THEORIES	Social semiotic multimodal theory	Guided discussions about the area of study Exhibition visit guiding questions	Field Building Deconstruction Guided Practice (in the museum)
\$8	I liked the second exhibition better; I really think that those paintings contained multimodal meanings. We could really see what we have learnt about. I did not as much like the first one, somehow comics are not very close to me.	multimoda l perspectiv es language and learning in museums	MULTIMOD AL PERSPECTIV E MUSEUM VALUE	Social semiotic multimodal theory Language and learning in museums	Guided discussions about the area of study Exhibition visit guiding questions	Field Building Deconstruction Guided Practice (in the museum)

S9	Comic books can and will be used as a learning tool. The Freud family was even bigger and more successful that I thought. Museum informational descriptions are more difficult to create than I thought. I don't think I'll ever forget the word "salience."	visual grammar, image-text relations language in museums	MULTIMOD AL ANALYSIS MUSEUM VALUE	Social semiotic multimodal theory Language and learning in museums	Guided discussions about the area of study Description tasks Research tasks Exhibition visit guiding questions	Field Building Deconstruction Guided Practice (in the museum)
S10	I learnt new things e.g. about comics and also I saw two examples of using museums visits for educational purposes.	language and learning in museums	MUSEUM VALUE	Language and learning in museums	Guided discussions about the area of study	Field Building Guided Practice (in the museum)
S11	They broadened my knowledge (both personal and cultural knowledge). It was really useful to put the different theories and terms into context.	enactment of theories	ENACTMEN T OF THEORIES	Social semiotic multimodal theory	Guided discussions about the area of study Exhibition visit guiding questions	Field Building Guided Practice (in the museum)
S12	The two exhibition visits, we had the opportunity to use the acquired knowledge in practice.	enactment of theories	ENACTMEN T OF THEORIES	Social semiotic multimodal theory	Guided discussions about the area of study Exhibition visit guiding questions	Field Building Guided Practice (in the museum)
S12	Museum visits are cool and I am going to bring my students to exhibitions as well.	learning in the museum	MUSEUM VALUE	Language and learning in museums	Guided discussions about the area of study Exhibition visit guiding questions	Field Building Guided Practice (in the museum)

3 Research question 3: In what ways do exhibition visits support the students' multimodal literacy development?

Student	Student feedback	Themes
<b>S</b> 1	I know what to pay attention to, what to focus on, I can be	MULTIMODAL
	much more conscious about exhibitions and evaluate them.	AWARENESS
<b>S</b> 1	I didn't really enjoy writing the museum reviews because it	USEFUL
	was much more difficult for me to reflect on my	
	experiences than I expected. However, I felt it was useful	
	for me.	
S2	I've already mentioned it, but they were useful because I	USEFUL
	could apply what we'd learnt in class. It was an amazing	
	experience. I might have not gone to the Freud, Bacon	ENACTMENT OF
	exhibition on my own.	THEORIES
S2	I've already mentioned it, but they were useful because I	USEFUL
	could apply what we'd learnt in class. It was an amazing	
	experience. I might have not gone to the Freud, Bacon	ENACTMENT OF
	exhibition on my own.	THEORIES
<b>S</b> 3	Both exhibitions were ones that I wouldn't have visited by	NEW PERSPECTIVES
	myself, so I have seen new things. The one with the comics	
	opened the world of comics before me because I have never	
	really read comics before. The Bacon exhibition was also	
	something new and made me think about exhibitions in	
	general in a different way.	
S5	Maybe the museums visits, because I could feel the gist of	ENACTMENT OF
	the whole aim of the course.	THEORIES
S5	I could analyse the picture in a more in-depth way, maybe I	ANALYSIS
	could feel that I have more authenticity towards the	
	exhibitions.	AUTHENTICITY
S6	I didn't like the cartoon exhibition, but I've mentioned the	PERSONAL RESPONSE
	reason why. I couldn't take part in the second one.	
<b>S</b> 7	Practically, it helped us to see theory in art. We could	ENACTMENT OF
	experience it and think more about the theory, even develop	THEORIES
	new thoughts in relation.	
<b>S</b> 8	I liked the second exhibition better, I really think that those	MULTIMODAL
	paintings contained multimodal meanings. We could really	AWARENESS

	see what we have learnt about. I did not as much like the	
	first one, somehow comics are not very close to me.	
S9	Museum visits because they allowed us to get out of the	ENACTMENT OF
	classroom.	THEORIES
S9	Comic books can and will be used as a learning tool.	EDUCATIONAL
	The Freud family was even bigger and more successful that	AFFORDANCE
	I thought.	
	Museum informational descriptions are more difficult to	KNOWLEDGE-
	create than I thought.	BUILDING
		ENACTMENT OF
		THEORIES
S10	I learnt new things e.g. about comics and also I saw two	EDUCATIONAL
	examples of using museums visits for educational purposes.	AFFORDANCE
S11	They broadened my knowledge (both personal and cultural	KNOWLEDGE-
	knowledge). It was really useful to put the different theories	BUILDING
	and terms into context.	
		ENACTMENT OF
		THEORIES
S12	The two exhibition visits, we had the opportunity to use the	ENACTMENT OF
	acquired knowledge in practice.	THEORIES
S12	Museum visits are cool and I am going to bring my	EDUCATIONAL
	students to exhibitions as well.	AFFORDANCE

## APPENDIX J: Data collection instruments in Case study 3

### 1 Course 3: Post-visit task 1

Post-visit task Deák 17 Gallery visit 16th October 2018 Making Meaning with Visual Narratives 'Kölykök + képregények' exhibition

## WRITING TASK

Write a review about the visit to Deák 17 Gallery. In your review, discuss the following

topics.

- 1. Describe the context of the visit.
  - Why did you visit? What were your expectations?
  - Describe the exhibition.
- 2. Describe
  - $\circ$  the whole exhibition.

OR

- o an interesting artwork.
- 3. Evaluate the visit.
  - Write about your own response.
  - How does the exhibition relate to the course?

Write your review in 600-800 words.

Font: Times New Roman 12

Line spacing: 1.5

Format: Word doc

Saved as: SURNAME_REVIEW1

## 2 Course 3: Post-visit task 2

Post-visit task Bacon, Freund and the Painting of the London School Hungarian National Gallery 20th November 2018 Making Meaning with Visual Narratives

## WRITING TASK

Write a review about the 'Bacon, Freud and the Painting of the School of London' exhibition. In your review, discuss the following topics.

- 1. Context
  - Where/when did you visit?
  - What is this exhibition about?
- 2. Description
  - Describe the use of language and the interplay of semiotic resources at the exhibition.
- 3. Evaluation
  - Evaluate the use of written text in the exhibition.

Write your review in 600-800 words.

Font:Times New Roman 12Line spacing:1.5Format:Word docSaved as:SURNAME_REVIEW2

# APPENDIX K: Sample data analysis in Case study 3: Genre stage analysis

# Example review 1 (C3_S1)

Review divided by paragraphs	Observed stages: genres
I have visited the Kids'N'Comics exhibition at Deak 17	Record of events: recount
with my class from the university. It is related to our	Reaction: personal response
course, as these works of art are good examples of visual	
narration. Therefore, I expected to see some comics with	
text and interesting pictures. Actually, I had a course on	
comics a year ago, where we learnt about its special place	
in literature, so I presumed what was displayed in the	
gallery. What I didn't think of was that, the pictures were	
organised around a frame and lined up systematically.	
I started the walkway next to the door with the black and	Record of events: recount
white comics. These were independent pieces of art with	Description: review
text and the contour was the salient of this type of comics.	Reaction: personal response
These were full of actions and small drawings, therefore	
it was difficult to follow every moves on the picture.	
Although it was dense, I liked the way how the characters	
expressed themselves. In most cases, the language was a	
surprising element and interesting how it matched with	
the style of the comics. As I was crossing the pictures	
some was really outstanding by their uniqueness. For	
example, there was the story of a baby's life until the	
toddler-years. It was organised like an album. I really	
liked the structures of the comics, so I started to pay more	
attention to the articulation. Most of them was drawn on	
an original way, as comics should look alike.	
Nonetheless, there were some where the articulation was	
different for instance, the story was divided into four big	
squares and within these there were also some more	
squares and it looked like a board, indeed. There were	
also some comics which broke up the articulation and the	
original lining up of the pictures and space was opened up	
giving spacious room for one or two more important	
participants/events of the story.	
The other thing I could observe was the meaning of the	Description: review
colours. Beside the structure of each comic strip, as the	Evaluation: interpretation
empty room adds some extra meaning to the picture's	
meaning, the text and the colours also include important	
clues for understanding. There was a comics of a school	

boy who was bullied and threatened by his classmates. The background colours of each picture displayed a state of the characters. We could follow the events through one of his classmates eyes, who tried to defend the new school boy in the end. Where feelings as anger and aggression were displayed, the background has got a red colour, which was the salient of these picture, as it drove the eyes of the reader and made the reading engaging through the whole story. It also showed the atmosphere of the happenings.	
Furthermore, the method of creating comic strips was the most surprising element of the visit. The embroidery was so wonderful and unique. These were really different from the others but served the same idea and reached the goal of visual narration, as these didn't even need text. Some other comics which was drawn by hand also used the way of expressing thoughts and moves without text or using a very little one. It supported the idea of how pictures and text can complete each other, and sometimes the text is not needed in order to understand what the picture shows. These can be so general that everyone can understand but, in the details, there are lying some extra information, which can make the meaning so powerful.	Description: review Evaluation: review
As for me, I really enjoyed the exhibition. I think comics mean pictures of stories for most of the people but this event proved that these are real pieces of art and worth to take a closer view on them. The displayed comics were so different from each other, but they completed each other as an exhibition, all together. The gallery was spacious so we could walk around freely and the frames of the comics were well-chosen, as they matched with the salient colour. Beside looking at the works in practice, the meaning of each work was important, as well. It relates to the course by the visual way of narration, as a comics can show the utmost features of this topic, which can be easily recognizable through them. There are so many details that we can pay attention to, so it was very difficult to collect information from different perspectives at the same time but it was a useful and interesting way to experience the theory in practice.	Evaluation: review Reaction: personal response

# Example review 2 (C3_S1)

Review divided by paragraphs	Observed stages: genres
The exhibition has taken place in the National Gallery,	Context: review
which is located in the Buda Castle, in one of capital's	Description: review
prettiest sights. I have visitied the 'Bacon, Freud and the	Record of events: recount
Painting of the London School' exhibition with my	
university group from the 'Making Meaning with Visual	
Narratives' course in the middle of November. The	
exhibition displayed pictures of the London School,	
whose painters followed the idea of figutarive painting in	
the face of avantgarde. Therefore, these paintings were	
created around the beginning of the 20th century at the	
first time, and the exhibition introduced more from the	
last 100 years, as well. We have seen paintings from	
Lucian Freud, Francis Bacon at the first place. Although,	
there are 90 paintings displayed from various authors, the	
style of the artwork and the method as it has been created	
is not the same. We could see some from Frank Auerbach	
and Leon Kossoff which were made in the beginning of	
the century, but then there were some which reflected on	
the II. World War, just after it has ended. These were	
letargic, demonstrated darkness, emptyness and negative	
feelings. Some of these paintings were so abstract that	
without the labels we couldn't figure out the theme, but	
there we could see some fine works as well with careful	
elaboration, for example David Bomberg and William	
Coldstream's paintings. At the end of our looking	
pathway we arrived to those rooms where the paintings of	
the after-life of London School were shown made by	
Michael Andrews, R. B. Kitaj and Euan Uglow.	
Regarding the language at the exhibition, the comments	Description: review
were displayed in a small amount with small letters and	Deconstruction: interpretation
not many times. Mostly, the labels showed only the title	Evaluation: interpretation
of a painting and its author. Almost in every room there	
was a longer explanation of the painting, methods some	
key terms of the painters' life and habits, they rarely told	
interesting facts about their paintings and influences or	
method they used. In other case, the labels tried to explain	
in a few instances what the viewer can see or what was	
the intention of the painter at that time when it was	
painted. It was an interfering effect, because it's not	
necessary to read about these details that cannot be taken	
for sure. Although, it's always the viewer's choice to read	

them or not, but it influences them unconsciously. Beside	
that, not only the labels make an interplay on the viewer	
but the placing of the paintings, too. They were arranged	
in a loose way but it was also well-organized, as we	
found out that some paintings had to be put to their exact	
place, for instance two types of religious characters were	
in the opposite of each other or some too abstract pictures	
beside one another. Moreover, the frames of the paintings	
or the lack of them added an extra meaning to the	
pictures. I was interested in observing how it changes the	
outline or completes the structure in some cases. The	
frames were so varied in colour and pattern or even	
material, as those have been made only for the certain	
pictures. Even the lack of them opened up the space	
around the paintings. One more interesting idea was,	
when one black frame has operated as a mutual boundary	
and joined the three-part-artwork together making them	
coherent, though they were fit into the same background	
in three pieces. These effects sometimes gave more	
information on the picture for me as a viewer, then the	
labels as the frames let me using my imagination and	
personal understanding of the use of the space.	
All in all, the written texts of the exhibition seemed to be	Evaluation: review & critical
useless in some cases, though it could have been used up	response
in a better way. It's known that nobody will read all of	
them, but as I see it should contain more factual	
information and not someone's impressions about the	
authors or their habits. These all sound interesting,	
although it can be ambiguous and misleading for the	
viewer. Therefore, actual facts can help as a background	
information in the understanding of some artworks to	
enjoy the paintings more, because the meaning making is	
a personal process which comprises the individual's	
knowledge and previous experiences. Supporting texts	
and labels are always better but sometimes it is nice to	
guess, as we fortunately did on the exhibition: "what can	
you see on that picture?" than read the title and allocate	
the information with the visuals.	

# Example review 1 (C3_S5)

Review divided by paragraphs	<b>Observed stages: genres</b>
I visited the exhibition mostly because it was a group	Record of events: recount
activity and I have an interest in the topic. I have tried to	Reaction: personal response
use comics in my English lessons, but I have not exposed	
myself to them enough yet. I thought that this is a perfect	
opportunity to participate in a kind of academic	
discussion with my peers and our teacher, meanwhile I	
get to know some contemporary pieces. I was not aware	
that the exhibition has a specific theme, so I was a bit	
disappointed, but fortunately I was able to find some	
quite interesting comics.	
The most memorable one for me was the ' <i>Rusty</i>	Description: review
sword' (A rozsdás kard) for a somehow inexplicable	Record of events: recount
reason. When I saw the first scene I immediately felt the	
connection; it drew my attention. I fall in love with the	
concept of a tricolour comic, especially in a concept of	
adding a third emphasizing colour to the black and white	
'background'. Moreover, it contained a lot of movements,	
even though not that many actions happened, and effects.	
I also liked that both the drawings and the texts had a big	
enough size to read and look at. The the different panels	
were not too text-heavy nor disturbingly full of smaller	
details, so it was easy to digest.	
It is possibly the historical segment of the comic,	Background: historical recount
which added to the arousal of my attention. As I look it	
up, I got to know that György Somogyi's comic was	
made for a competition on Fidelio, which was dedicated	
to Saint Martin. This is the reason why Somogyi included	
some quotes from Sulpicius Severus. With some	
historical background it is easier to interpret the	
connection, because it is well-known that the life of Saint	
Martin has lived on due to the writings of Sulpicius	
Severus. To be honest, this realization I encountered	
made me feel good in a way that I could finally benefit	
from my history courses at university. On top of that, I	
was working in a summer camp for children, where we	
dealt with the Roman Empire, and I was so proud of my	
little brother, who also took part, that he had learnt the	
name of the roman sword, whereas a lot of people do not	
know. So, in a nutshell, probably it can be said that	
personal preferences, memories, experiences, previous	

knowledge also play a huge role in our artistic taste and	
interpretations.	
However, it is a set of simple drawings and sentences,	Evaluation: review
this comic includes a sense of humour, an educational bit,	
and also a moral. This shows the numerous adaptability	
of comics. Anyone who can read and see can understand	
this comic, and with a bit of external help the	
interpretation can be specified. It contains just enough	
historical information to make it a perfect extra ingredient	
even for a history lesson.	
As a reflection on the visit itself I could start with the	Evaluation: personal response
relevance to the course. From this point of view I was	
highly satisfied, because I could revise and think about	
the points of the Blunden text. If I hadn't read the text,	
probably I wouldn't have been able to recognize that I	
what I was extremely disturbed by is the circumstances in	
the gallery. The lights reflected on the glasses covering	
the comics, and the position of the frames wasn't the best	
either. Although, I perfectly understand that this gallery is	
not specialized for comics, it was mildly affecting my	
experience with the comics.	
Secondly, the comments of my peers made is	Reaction: personal response
absolutely clear, that this visit has a relevance to our	
course, because they used terms we learnt together. The	
change in their mindsets was also tangible by the way	
they were meeting and analysing the pieces of art in the	
room. Personally, I felt empowered by the little	
knowledge I gained so far. I am now able to use this	
knowledge as a tool to start to deal with paintings,	
comics, drawings etc. from a semiotic point of view.	
Finally, I would like to add that this kind of group	Reaction: personal response
activity fulfils my requirements for an open-minded	
educational setting, which we lack of. Pure theory, which	
stays inside the four walls of the university, is not	
sufficient to educate the students of the 21th century.	
From my point of view, as Sulpicius Severus would say	
about Saint Martin's act, this visit was a miracle in our	
university life at ELTE.	
· ·	

# Example review 2 (C3_S5)

Review divided by paragraphs	<b>Observed stages: genres</b>
I visited the exhibition in the late afternoon of the 20th	Context: review
November in the Hungarian National Gallery. The	
exhibition presents almost ninety paintings from painters of	
the London School (Francis Bacon, Lucian Freud, Frank	
Auerbach, and Leon Kossoff), and also from contemporary	
artists who have been inspired by their figurative work of	
art (Cecily Brown, Lynette Yiadom-Boakye). Moreover,	
visitors are introduced to the dialogues between artists in	
London, such as Michael Andrews, R.B. Kitaj, Paula Rego,	
F.N. Souza or Euan Uglow, in the second half of the	
twentieth century. Moreover, the exhibition extends its	
focus to other noticeable artists of figurative expressive	
genre (Alberto Giacometti, Chaim Soutine), and to the	
influential presenters of the local artistic traditions of	
Britain (Walter Richard Sickert, David Bomberg, Stanley	
Spencer, and William Coldstream). The displayed pieces	
have been borrowed from various European public and	
private collections, and also from Tate Britain in London.	
To describe the various uses of language in the	Description: review
exhibition several aspects can be taken into consideration.	Evaluation: critical response
According to Daniel Jacobi texts in exhibitions serve three	
main functions: indicating, labelling, and commenting.	
Although, in this exhibition, the path for the visitor is	
indicated by the chronology of the paintings, the lack of	
other signs to help finding the order of the rooms might	
evoke some hesitation and uncertainty in the visitors. On	
top of this, seeing the spelling mistakes on the wall panels	
according to its main function 'to explain and comment on	
any aspect of the exhibition' (Jacobi, 2018), might be	
understood as carelessness. Bitgood says that bad edition,	
such as grammatical or spelling mistakes, is considered to	
be one of the twelve 'deadly sins' that leads to an	
unsuccessful text. So, the lack of few letters in the panel	
texts might suggest the inattentiveness of the editors of this	
exhibition, even though these respected paintings are in a	
fancy milieu. Finally, considering that labelling helps the	
visitors by naming and identifying the pieces of art (Jacobi	
2018), the composers' decision to put more precise labels	
only next to one or a few pieces might raise a few	
questions: Whether only those paintings are important to	

know more about? Or they assume that visitors would only	
read one or two labels?	
Another way of evaluating the language in the	Evaluation: critical response
exhibition is based on Blunden's conception on the three	
key elements of the message: content, how you	
communicate, and the environment. Content-wise it has	
medium density, and jargon is used in a digestible amount.	
The texts are informative, and also thought-provoking.	
They give a more thorough understanding both of the	
background of the paintings and the painter. The way the	
sentences 'talk' to you fulfils the requirements of a 'spoken	
language-like' conversation between the writer and the	
visitors, as readers. For instance, several quotes can be	
found on the labels, and on the wall texts as well, creating	
an illusional dialogue with the artists themselves.	
Examining the environment of the written text, it can be	
stated that the placement of the label texts is not optimal	
according to the twelve 'deadly sins' mentioned above. In	
relation to this list, a label text is considered to be badly	
placed, when the reading is causing pain in the back, in the	
neck, or strain in the eye of the visitor. However, the	
density of the labels and wall texts cannot be regarded as	
heavy.	
Besides language and the paintings, as semiotic	Description: review
resources, other signs of meaning-making are present in	
this exhibition. As Gunther Kress expresses particular	
perceptions can be conveyed by different semiotic modes.	
For instance, Cecilia Paul uses several layers of paint in	
'Family Group', which allows her to express facial	
expression of the women in three dimensions. David	
Hockney visually manipulate the viewer in his 'In	
Memoriam of Cecchino Bracci' through a construct	
consisting of the frame and the painting, which looks like a	
coffin. Alongside paintings, sculptures and photographs are	
also presented as organic part of the exhibition. Alberto	
Giacometti's figurative sculptures can be seen as the	
adaptation of the paintings; as the characters would come	
alive. This serves a complementary role in meaning-	
making, as a film adaptation to a book. Photographs have a	
quite important role in some artists' work. Francis Bacon	
can be mentioned as a perfect example, because he really	
liked to use John Deakin's photos as an ultimate	
inspiration, even as a model to his paintings. Particular	
r	

pictures of his lover, George Dyer reappear in the ' <i>Portrait</i> of George Dyer in the Mirror' or in the 'Triptych' as well. Francis Newton Souza is playing with light in 'Two Saints in a Landscape', a completely black painting. Last but not least, size is also a means of meaning-making. For example, the visitor might imagine looking at the posters around town, that one of Lucian Freud's masterpieces, the 'Girl with a kitten' is a quite sizeable painting. However, its dimensions are closer to a magazine's than to a usual- sized painting, and this is definitely affecting the visitor's experience.	
Visualizing the exhibition as a timeline enables us to discover the incredible dialogues between artists. From a multimodal point of view, painters reflect and refer to objects from various modes: a novel (The Deer Hunt), a photograph (John Deakin), other pieces of art (Diego Velazquez, El Greco). This 'flow of speech' is manifested indirectly in the information given by the label texts, and also directly, for instance, in a quote on a wall text: ' <i>artists</i> <i>have a constant dialogue with their predecessors</i> '. To detect and understand these conversations an artistic pair of eyes is not sufficient. That is why language still plays a prominent role in exhibitions, because without these written or spoken chunks of information the complex system of references may remain hidden.	Evaluation: critical response
References Bitgood, Stephen <i>Deadly sins revisited: a review of the</i> <i>exhibition label literature</i> , Visitor Behaviour, vol 4, no 3, pp 4-11 Blunden, Jennifer (2014, March 20) <i>A 'LINGUIST-IN-</i> <i>RESIDENCE' what's that about</i> ? Transcript of a presentation made to the Assembly of the Metropolitan Museum of Art Blunden, Jennifer (2006, February) <i>Dumbing down for</i> <i>museum audiences</i> — <i>necessity or myth</i> ? The Fine Print, Issue 3, pp 27-32 Kress, Gunther (2012) <i>What is multimodality</i> ? Berit Henrisken in Conversation with Gunther Kress, Mode, Institute of Education, University of London Retrieved from: https://www.youtube.com/watch?v=nt5wPIhhDDU&t=10s Jacobi, Daniel (2018, February 5) <i>Do we need to read the</i> <i>texts at exhibits</i> ? Retrieved from: https://sms.hypotheses.org/10989	Reference: research paper

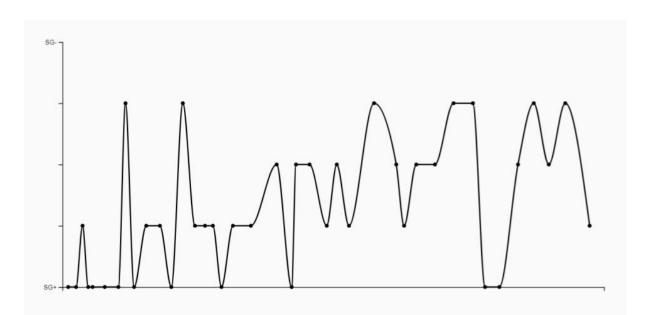
Hungarian National Gallery website, Bacon, Freud and the	
Painting of the School of London Retrieved from:	
https://mng.hu/temporary_exhibitions/bacon-freud-and-	
the-school-of-london-122899	

APPENDIX L: Sample data analysis in Case study 3: Semantic gravity

## 1 Semantic gravity analysis of Review 1 (C3_S1):

Text markup and plotted points and line graph

I have valued the Kids/NComics exhibition at Deals 17 with my class from the university [SG]. It is related to our course, as these works of at any good examples of visual numbers, [SG] Therefore, I impacted to see some comics with text and interesting pictures, [SG]?] Therefore, I impacted to see some comics with text and interesting pictures, [SG]?] Therefore, I impacted to see some comics with text and interesting pictures, [SG]?] Therefore, I impact the supervised tax and the set of text and the set of text and t



## 2 Semantic gravity analysis of Review 2 (C3_S1)

Text markup and plotted points and line graph

The exhibition has taken place in the National Gallery, which is located in the Buda Castle, in one of capital's prettiest sights [SG0]. I have visitied the 'Bacon, Freud and the Painting of the London School' exhibition with my university group from the 'Making Meaning with Visual Narratives' course in the middle of November [SG1]. The exhibition displayed pictures of the London School, whose painters followed the diea of figurative painting in the face of avantigate. [SG0] Therefore, these paintings were created around the beginning of the 20th century at the first time, and the exhibition introduced more from the last 100 years, as well. [SG0] We have seen paintings from Lucian Freud, Francis Bacon at the first place. [SG1] Although, there are 90 paintings displayed from various authors, the style of the artwork and the beginning of the century, but then there were some which reflected on the II. World War, just after it has ended [SG1]. These were letargic, demonstrated diskness, emptyness and negative feelings [SG1]. Some of these paintings were so astiract that without the labels we couldn't figure out the theme, but there we could see some fine works as well with careful elaboration, [SG0] for example David Bomberg and William Coldstream's paintings [SG1]. At the end of our looking pathway we arrived to those rooms where the paintings of the afterilife of London School were shown [SG0] made by Michael Andrews, R. B. Kitaj and Euan Uglow [SG1].

Regarding the language at the exhibition, the comments were displayed in a small amount with small letters and not many times [SG0]. Mostly, the labels showed only the title of a paintig and its author [SG0]. Almost in every room there was a longer explanation of the painting, methods some key terms of the painters' life and habits, they rarely told interesting facts about their paintings and influences or method they used [SG0]. In other case, the labels tried to explain in a few instances what the viewer can see or what was the intention of the painter at that time when it was painted [SG0]. It was an interfering effect, because it's not necessary to read about these details that cannot be taken for sure. [SG1] (Although, It's always the viewer's choice to read them or not, but it influences them unconslowaly [SG0]. Beside that, not only the labels make an interplay on the viewer but the placing of the paintings, too [SG1]. They were arranged in a loose way but it was also wellorganised, as we found out that some paintings had to be put to their exact place [SG0], for instance two types of religious charticites were in the opposite of each other or some too abstract plattures beered or even material, as those have been made only for the certain plattures [SG0]. There size [SG1]. They interesting [SG2], how it changes the outline or completes the structure in some cases [SG1]. The frames were so varied in colour and pattern or even material, as those have been made only for the certain plattures [SG2]. Com more them opened up the space around the paintings them coherent, though they plate the traves the labels as mutual boundary and joined the threepartantwork together making them coherent, though they were fit into the same background in three pincos [SG2]. These effects some lines gave more information on the platture for the space [SG2]. Benover, the task of the space [SG2]. Benover, the test present the subscitute is some cases [SG1]. The term opened up the space around the painting [SG2]. One more traves

All in all, the written texts of the exhibition seemed to be useless in some cases, though it could have been used up in a better way [SG0]. It's known that nobody will read all of them, but as I are it it should contain more factual information and not someone's impressions about the authors or their habits [SG1]. These all sound interesting, although It can be ambiguous and misleading for the views. [SG1] Therefore, actual facts can help as a background information in the understanding of some artworks to enjoy the paintings more, because the meaning making is a personal process which comprises the individual's knowledge and previous experiences [SG1]. Supporting texts and labels are always better but sometimes it is nice to guess, as we fortunately did on the exhibition [SG0]; what can you see on that picture?" than read the title and allocate the information with the visuals [SG1].



# 3 Semantic gravity analysis of Review 1 (C3_S5):

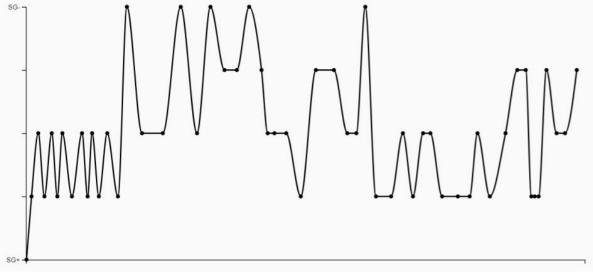
Text markup and plotted points and line graph



# 4 Semantic gravity analysis of Review 2 (C3_S5):

Text markup and plotted points and line graph





APPENDIX M: Data collection instruments of Case study 4

## 1 Pre-course open-ended questionnaire: Course 1

Name:				
Year:				
1 Who are you? Please write a short introduction.				
2 What are your strengths in English?				
3 What are your expectations of this course?				
4 Please write about the picture answering the three questions below.				
d) What's going on in this picture?				
e) What do you see that makes you say that?				
f) What more can we find?				

## 2 End-of course open-ended questionnaire: Course 1

1 Please write a paragraph about your experiences at this course answering the following questions in a coherent text.

- d) What did you learn during this course?
- e) What did you like most about it?
- f) What would you change about it?

2 Please write another paragraph about your proposed research topic based on your course experiences and reading. Answer the following questions when writing the paragraph.

- e) Which texts and/or images would you like to analyze?
- f) What would your 2 research questions be?
- g) What analytical tools and theoretical frameworks would you use?
- h) What literature would you use?

## 3 End-of-course questionnaire: Course 2

## Content-Based Language Development: Visual Arts and Museum Texts Feedback Sheet / 15th May 2018

Please answer the questions below about the course. Note that this feedback sheet is anonymous.

1. What were your expectations before the course?

2. Which tasks did you enjoy the most? Why?

3. Which tasks did you enjoy the least? Why?

4. In what ways do you think the course has helped you learn something new? Specify at least three new things you have learned during the course.

5. What did you like about the course?

6. What would you change about the course?

Thank you for your participation.

## 4 End-of-course questionnaire: Course 3

## **Content-Based Language Development: Visual Arts and Museum Texts Feedback Sheet / 15th May 2018**

Please answer the questions below about the course. Note that this feedback sheet is anonymous.

1. What were your expectations before the course?

2. Which tasks did you enjoy the most? Why?

3. Which tasks did you enjoy the least? Why?

4. In what ways do you think the course has helped you learn something new? Specify at least three new things you have learned during the course.

5. In what ways have the exhibition visits contributed to your learning?

6. What did you like about the course?

7. What would you change about the course?

Thank you for your participation.

## APPENDIX N: Data analysis in Case study 4

## 1 Coding of students' answers about their expectations (RQ1)

## Students' expectations 2017 autumn

STUDENT	PROG RAM	What are your expectations of this course? (INITIAL CODES HIGHLIGHTED)	DESCRIPTIVE CODES	THEMES
C1_S1	BA	To understand and learn about visual narratives as at the moment	visual narratives	VISUAL NARRATIVES
		I really don't know much.	doesn't know	UNCERTAINTY
C1_S2	MA Erasmu	What kind of visual narration is going to be shown/used in the	visual narratives	VISUAL NARRATIVES
	S	course? How are they going to be linked to each other? What kind of meaning is	questions	UNCERTAINTY
C1_S3	OTAK	supposed to be revealed/learned? I don't really know. To be honest,	doesn't know	NEW AREA
01_05		I have not thought about it. Now	doesh t know	
		it seems interesting, I like applied linguistics in general so I am	new	
C1 04	OTAK	opened to learn anything new.	4. 4. 41	
C1_S4	OTAK	I thought that we will be looking at texts with images and we will	texts with images	UNCERTAINTY
		analyze them, but after your	analysis	VISUAL ANALYSIS
		introduction my idea is that we		
		will be writing texts for images.	writing	
		So, we will learn how to write		
		text for images or how to create images for texts. The second one	image creation	
		would be more interesting for me.		
C1_S5	OTAK	With the help of our imagination	imagination	VISUAL
	-	and impressions we'll try to		MEANINGS
		explore the meaning of images	"meaning of	
		and organize our thoughts about	images"	IMAGINATION
		them.	organize thoughts	THINKING
C1_S6	BA	To be quite frank I have absolutely no expectations	no expectations	UNCERTAINTY
		coming into this course. To be	fits schedule	
		even more honest, I am only here		PERSONAL
		because no other classes fit my	personal interest	INTEREST
		schedule (due to my working		
		hours or I simply did not get in). However, I'm interested in what		
		the course might offer for me.		
C1_S7	OTAK	I don't have any expectations, but	no expectations	UNCERTAINTY
		I have to write something, so to	<u> </u>	
		improve my English and learn		
C1 89	OTAV	something new.	intri	
C1_S8	OTAK	I think this will be an intriguing course where we can learn a lot	intrigue	

	1			
		about non-verbal communication	non-verbal	
		based on pictures and different	communication	
		kinds of metaphors/visual		
		metaphors.		
C1_S9	OTAK	I do not have many expectations	no expectations	UNCERTAINTY
		as I found the title of this course a		
		bit vague and mysterious – we do	mysterious	NEW AREA
		not have many similar classes,		
		really. I suppose I would like to	new	
		learn how to use different media		LANGUAGE
		(mostly visually) in a motivating,	media in	TEACHING
		exciting way in language	language teaching	
		teaching.		
C1_S10	OTAK	I don't really have any specific	no specific idea	UNCERTAINTY
		idea, but I looked up what visual	·r · · · · · · ·	
		narratives mean on Google so I		VISUAL
		am thinking something like how	make meaning	MEANINGS
		we make meaning from a picture	make meaning	MLANINOS
		or video.		
C1 S11	OTAK	Honestly, I don't really know	doesn't know	UNCERTAINTY
CI_511	OTAK	what to expect, I took this course	doesii t kilow	UNCERTAINTT
			not doolt with	NEW ADEA
		because I thought it would be	not dealt with before	NEW AREA
		about something that we haven't	belore	
		dealt with before and so I'm		
		rather curious.	curious	
G1 G10	T:'1			
C1_S12	Film			
	Studies			
	MA			
C1_S13	BA	To be honest, I haven't yet read	doesn't know	UNCERTAINTY
		the course description, which I		
		now regret. But based on the title	visual art	VISUAL ARTS
		and what I've heard so far, I hope	art creation	
		to learn about visual art and the	art interpretation	
		process of creation as well as		
		about the possible interpretations		
		of art forms.		
C1 S14	OTAK	All in all, I'm looking forward to	looks forward to it	UNCERTAINTY
_		this course because even though		
		I'm not exactly sure what it's	doesn't know	PERSONAL
		going to be about, I have a feeling		INTEREST
		that it's going to include some	areas of interest	
		aspects of my areas of interest.		
C1_S15	OTAK	To be honest, I don't have any. I	no expectations	NO
C1_313	UIAK	don't think about the course I just	no expectations	EXPECTATIONS
		go with it and that's all.		LALECTATIONS
C1_S16	D۸	0		
	BA			
C1_S17	OTAK			

## Students' expectations 2018 spring

STUDENT	What were your expectations of this course?	DESCRIPTIVE	THEMES
	(INITIAL CODES HIGHLIGHTED)	CODES	
C2_S1	I thought that we would improve our	vocabulary	VISUAL
	vocabulary with art-connected words,	arts	ANALYSIS
	analyse pictures, and talk about different	picture analysis	
	artists.		VOCABULARY
			BUILDING
C2_S2	Visiting museums with English-speaking	museums	MUSEUMS
	guides, analysing well-known paintings.	painting analysis	
			VISUAL
			ANALYSIS
C2_S3	The themes did resemble my preconceptions	museums	MUSEUMS
	(museums, arts, interpretation (but were		
	more detailed and branching than what I	arts	VOCABULARY
	imagined. I expected more vocabulary tasks		BUILDING
	and/or group tasks. Definitely a bit more	art interpretation	
	homework (like smaller number but more	r	ART
	frequent tasks) [] this is not a negative point,	vocabulary	INTERPRETATION
	seems balanced enough.	, o cuo unui j	
C2_S4	I like Nora and Nora's course last semester	museums	MUSEUMS
02_04	so I would definitely join if I have any	museums	Medeems
	chance, through I'm not fully participated in	artwork analysis	VISUAL
	the course this semester. When I hard that	artwork analysis	ANALYSIS
	"it's about museums", I expect to learn some	writing labels	ANAL I SIS
	museology, ow to analyze artworks, how to	witting labels	MUSEUM
	write artwork labels and the experience	witing about	WRITING
		writing about exhibitions	WRITING
C2_S5	I expected a lot of talking about artworks,	artworks	ART DISCUSSIONS
	discussions, disputes. I also expected a		
<b>GD G C</b>	deeper insight into the world of art.	discussions	
C2_S6	I was actually expecting a more "boring"	reading	READING
	approach, reading formal texts from books,		
	or something similar.		
C2_S7	I was a bit afraid to be honest. At first the	afraid	NEW AREA
	course seemed way more difficult than it		
	was, requiring tons of work and research.	a lot of work and	RESEARCH
	But at the same time it was also promising,	research	
	providing development in some (if not even		LANGUAGE
	just language) areas. I was also not really	promising	DEVELOPMENT
	interested in art (not like that changed		
	drastically), but I feel like my eyes opened	language	
	up about it. I was hesitating between this and	development	
	another course which seemed less work, but	_	
	for that exact reason I chose this one.		

## Students' expectations 2018 autumn

STUDENT	What were your expectations of this course?	DESCRIPTIVE	THEMES
G2 G1	(INITIAL CODES HIGHLIGHTED)	CODES	
C3_S1	I thought we will talk about picture and learn	picture discussion	VISUAL ANALYSIS
	how to make meaning through them.	making meaning	
C3_S2	I wanted to get to know a new field of	a new field	NEW AREA
C5_52	applied linguistics, which is closer to my	a new neid	
	interest and also applicable in the ESL	ESL classroom	LANGUAGE
	classroom. I was very excited to work with		TEACHING
	visuals.	excited	
C3_S3	I honestly had no ideas based on the title; I	no ideas	UNCERTAINTY
	could imagine everything from hardcore		
	linguistics to looking at picture the whole	picture viewing	VISUAL
	time.	1:	ANALYSIS
		linguistics	LINGUISTICS
C3_S4	To get to know how to better use visual	visual resources	LANGUAGE
05_04	sources in a classroom.	in language	TEACHING
		teaching	
C3_S5	It is hard to define. I thought something with	reading	READING
	reading books and discuss its narratives. To	-	
	be honest, I didn't know what to expect. The	discussion of	UNCERTAINTY
	title itself was interesting for me.	narratives	5 10 01 10 01 0 1 0
		didn't know	DISCUSSIONS
		alan t know	TITLE
		interesting title	IIILL
C3_S6	I expected that we work with pictures,	picture analysis	VISUAL
00_00	analyse them and talk about them.	protoro analysis	ANALYSIS
		picture discussion	
			DISCUSSIONS
C3_S7	My expectations were more or less what we	knowledge	VISUAL
	met on the course. We've got a broader view	picture viewing	ANALYSIS
	and knowledge on how to view a picture,	now nonencotivo	NEW AREA
	learned a new perspective, that was it, actually.	new perspective	NEW AREA
C3_S8			UNCERTAINTY
00_00	picture analysis might come up. I hoped that		01(021(1111)))
	something films, pictures, paintings will	picture analysis	VISUAL
	happen.		ANALYSIS
		films & paintings	
C2 C0	Marke	1	FILMS
C3_S9	Maybe comparing and viewing movies or	comparing and viewing films or	FILMS
	pictures I'm not sure by this point.	pictures	
C3_S10	I expected mostly picture analysis tasks and	picture analysis	VISUAL
~->	seeing projects, movies and movie posters to	r unurjoio	ANALYSIS
	take into class.	films and film	
		posters	FILMS
C3_S11	The title of the course was really eye-	interesting title	TITLE
	catching for me. I'm a visual person that's	1	DEDGONAL
	why I hope that during the course I could do	personal interest	PERSONAL
C3_S12	my best. I was the word "narratives" that made me	literary theory	INTEREST LITERARY
CJ_512	sign up for this course. I have expected	merary meory	THEORY
	literary theory. Nevertheless, I do not mind	interesting title	

# 2 Sample coding of the students' answers about the usefulness of the course (RQ2)

STUDENT	<ol> <li>1) What did you learn during this course?</li> <li>2) What did you like most about it?</li> <li>3) What would you change about it?</li> <li>(INITIAL CODES HIGHLIGHTED)</li> </ol>	DESCRIPTIVE CODES	THEMES
C1_S1	During this course I learned about the importance of pictures and how they can be used in teaching. I also learned about how all art	importance of pictures	MULTIMODAL AWARENESS
	has meaning and what it is trying to say, along with how to analyze it. <u>Before I wasn't aware</u>	pictures in teaching	TEACHER TRAINING
	that there was anything to learn on the subject and now I realize there is so much that I do not know.	multimodality new perspective	MULTIMODAL KNOWLEDGE
	I really liked what I learned about story books, I never realized how important they are in teaching children and <u>now that I know</u> I have been using them more often in my work with kindergarten children.	picturebooks in teaching	MULTIMODAL AWARENESS SEMIOTIC
	I would have liked if we would have discussed the homework reading more in class. I know we used the terms when we spoke in class, but when it came to the test I was super confused and it took me a really long time to understand everything. I felt it was really abstract. Another thing I would change, I wish we would have gotten our tests back 1 or 2 weeks after completing it (even if not to keep, but just to look at). I would have been really interested to see how I did and was disappointed that I didn't get a chance to.		ANALYSIS
C1_S3	I enjoyed the course, although, as a teacher trainee, I was really deconcentrated sometimes. I really appreciate how you knew there were so many teacher trainees in your class so you asked teaching-related questions. It was very helpful and personally of course, I prefer to talk about teaching-related questions in general, so I liked these discussions the most. We covered so many topics which I also liked – I would say the second part of the course when we talked about comics and adaptations were more interesting	teaching-related topics	TEACHER TRAINING MULTIMODAL AWARENESS
	for me. I started to look at pictures in a different way and I notice more details than I used to.	multimodality new perspective	

### Students' answers 2017 autumn

## Students' answers 2018 spring

STUDENT	Students' answers	DESCRIPTIVE	THEMES
	Q4 In what ways do you think the course has	CODES	
	helped you learn something new?		
	(INITIAL CODES HIGHLIGHTED)		
C2_S1	I learned some useful expressions and phrases	visual analysis	SEMIOTIC
	through visual art analysis.		ANALYSIS
		vocabulary	
	I learned how to give effective and enjoyable	development	APPLICABLE
	presentations (in the theme of art).		SKILLS
		how to give	
	I developed my skills in expressing myself	presentations	LANGUAGE
	properly by discussing different topics.		DEVELOPMENT
		speaking	
		development	
C2_S3	To be open to new topics, be brave when	multimodality	MULTIMODAL
	approaching them. Appreciation (visual		AWARENESS
	analysis, multimodality, etc.) and its benefits by	new perspective	
	seemingly ordinary processes (like looking at a		SEMIOTIC
	painting).	semiotic tools	ANALYSIS
	Organizing your work in a tight and concise	visual analysis	
	way.		APPLICABLE
		organizational	SKILLS
		skills	

#### Students' answers 2018 autumn

STUDENT	Students' answers Q4 In what ways do you think the course has helped you learn something new? (INITIAL CODES HIGHLIGHTED)	DESCRIPTIVE CODES	THEMES
C3_S1	I learned many new things: visual grammar for example was useful, the importance and relevance of picture books and how to behave in a museum – what to focus on and now I think of life as different modes are playing a part in each of my interactions.	multimodal knowledge semiotic tools picturebooks in teaching how to behave in museums	MULTIMODAL AWARENESS KNOWLEDGE BUILDING MUSEUMS TEACHING SEMIOTIC ANALYSIS
C3_S3	How to look at pictures in a different way, how important visual things are in our age and what small details can influence our opinion about visual sources. These were new for me and I already see things differently around me.	multimodality new perspective multimodality multimodal knowledge	MULTIMODAL AWARENESS

# 3 Sample coding of the students' answers about the perceived difficulties during the course (RQ3)

## Students' answers 2017 autumn

STUDENT	1) What did you learn during this course?	DESCRIPTIVE	THEMES
	2) What did you like most about it?	CODES	
	3) What would you change about it?		
	(INITIAL CODES HIGHLIGHTED)		
C1_S1	I would have liked if we would have discussed	not enough	CLASSROOM
	the homework reading more in class. I know we	feedback	MANAGEMENT
	used the terms when we spoke in class, but		
	when it came to the test I was super confused	homework	THEORETICAL
	and it took me a really long time to understand	discussion	FRAMEWORK
	everything. I felt it was really abstract. Another		
	thing I would change, I wish we would have	confused by	
	gotten our tests back 1 or 2 weeks after	terminology	
	completing it (even if not to keep, but just to		
	look at). I would have been really interested to	test feedback	
	see how I did and was disappointed that I didn't		
	get a chance to.		
G1 G2			
C1_S3	I enjoyed the course, although, as a teacher		
	trainee, I was really deconcentrated sometimes.		
	I really appreciate how you knew there were so		
	many teacher trainees in your class so you asked		
	teaching-related questions. It was very helpful		
	and personally of course, I prefer to talk about		
	teaching-related questions in general, so I liked		
	these discussions the most. We covered so many		
	topics which I also liked – I would say the		
	second part of the course when we talked about		
	comics and adaptations were more interesting		
	for me. I started to look at pictures in a different		
	way and I notice more details than I used to.		

## Students' answers 2018 spring

STUDENT	Students' answers Q4 What tasks did you enjoy the least? Why? (INITIAL CODES HIGHLIGHTED)	Students' answers Q6 What would you change about the course? (INITIAL CODES HIGHLIGHTED)	DESCRIPTIVE CODES	THEMES
C2_S1	I don't say that I didn't enjoy it, but the visual analysis was hard for me first, because I've never done anything like this before.	I think the structure fell apart by the end of the semester, because we had to do lots of things on the last week, and it was really tiring (if you count all the other finals we had to do in other courses).	novelty of visual analysis number of tasks	THEORETICAL FRAMEWORK CLASSROOM MANAGEMENT
C2_S3	Maybe some tasks of discussion rewritings or summaries. Although they are	A tighter, more even presentation schedule could be useful.	not enough time for presentations	CLASSROOM MANAGEMENT

a bit frustrating, they do have	(Could help	
a purpose in language	maximising the time	
learning. Not everything can	available).	
be always 100% fun.		

#### Students' answers 2018 autumn

STUDENT	Students' answers	Students' answers	DESCRIPTIVE	THEMES
STODENT	Q4 What tasks did you enjoy	Q7 What would you	CODES	
	the least? Why?	change about the	CODLS	
	(INITIAL CODES	course?		
	HIGHLIGHTED)	(INITIAL CODES		
	monelonned)	HIGHLIGHTED)		
C3 S1				CLASSROOM
C3_51	I didn't really enjoy writing the	Maybe helping us to	review writing	
	museum reviews because it was	understand certain		MANAGEMENT
	much more difficult for me to	texts – which were	theoretical	
	reflect on my experiences than I	complex and difficult	readings	THEORETICAL
	expected. However, I felt it was	to figure out the most		FRAMEWORK
	useful for me.	important things.		
C3_S3	Some of the readings were very	The readings were	theoretical	THEORETICAL
	complicated for me, so reading	too much for me,	readings	FRAMEWORK
	these and making notes about	especially when I was		
	them.	doing my teaching	amount of	WORKLOAD
		practice. Sometimes I	readings	
		spent 3-4 hours with		
		readings and taking		
		notes and other		
		exercises and doing		
		this amount every		
		week was too much		
		just for one course,		
		next to my other 13.		
		The readings,		
		however, were		
		interesting so maybe		
		reading only the 4-5		
		most important pages		
		would have been		
		enough.	l	1

# 4 Sample coding of the students' answers about the values of the course (RQ4)

#### Students' answers 2017 autumn

STUDENT	1) What did you learn during this course?	DESCRIPTIVE	THEMES
	2) What did you like most about it?	CODES	
	3) What would you change about it?		
	(INITIAL CODES HIGHLIGHTED)		
C1_S1	During this course I learned about the importance		NEW PERSPECTIVE
	of pictures and how they can be used in teaching.		
	I also learned about how all art has meaning and		CONTENT
	what it is trying to say, along with how to analyze		
	it. Before I wasn't aware that there was anything	new perspective	
	to learn on the subject and now I realize there is		
	so much that I do not know.		
	I really liked what I learned about story books, I		
	never realized how important they are in teaching	teaching-related	
	children and now that I know I have been using		
	them more often in my work with kindergarten		
	children.		
C1_S3	I enjoyed the course, although, as a teacher	teaching-related	CONTENT
	trainee, I was really deconcentrated sometimes. I		
	really appreciate how you knew there were so		NEW PERSPECTIVE
	many teacher trainees in your class so you asked		
	teaching-related questions. It was very helpful		
	and personally of course, I prefer to talk about		
	teaching-related questions in general, so I liked	discussions	
	these discussions the most. We covered so many		
	topics which I also liked – I would say the second		
	part of the course when we talked about comics		
	and adaptations were more interesting for me. I		
	started to look at pictures in a different way and I	new perspective	
	notice more details than I used to.		

## Students' answers 2018 spring

STUDEN	Students' answers	DESCRIPTIVE	THEMES
Т	Q5 What did you like about the course?	CODES	
	(INITIAL CODES HIGHLIGHTED)		
C2_S1	I liked the atmosphere of it, and actually I liked the	atmosphere	ATMOSPHERE
	writings we had to do, because this way I always		
	reflected on my own work. I also really enjoyed	writing	CONTENT
	going to museums.	reflection	CLASSROOM
			MANAGEMENT
		exhibition visits	
C2_S3	Its structure, most of the tasks. It didn't necessarily	structure	CONTENT
	gave me a fully new perspective on art but helped		
	me with its tools on how to approach paintings		
	(etc.), what to look for where and how.		

#### Students' answers 2018 autumn

STUDENT	Students' answers	DESCRIPTIVE	THEMES
	Q6 What did you like about the course?	CODES	
	(INITIAL CODES HIGHLIGHTED)		
C3_S1	I liked the material – all of them, except for some	course material	CONTENT
	difficult texts. And your behavior towards us, your		
	acceptance and understanding us and our problem,	teacher's behavior	TEACHER
	you could encourage us more to do our best with this		QUALITIES
	attitude than being too strict.		
C3_S3	That we could express ourselves freely and that you	freedom of	ATMOSPHERE
	communicated a lot with us and answered quickly.	expression	
	The personal help and feedback meant a lot too. I		CLASSROOM
	appreciated that we went to museums and did	teacher	MANAGEMENT
	something outside the university.	communication	
		feedback	